





The City of Calgary 2009 Citizen Satisfaction Survey













Methodology

- Telephone survey conducted with a randomly selected sample of Calgarians aged 18 years and older.
- Survey was fielded between August 31st and September 6th, 2009.
- Sample size: 1,000, margin of error 3.1%, 19 times out of 20
- Quadrant quotas were set as follows:



- Northeast n=199 (MOE ±6.9%)
- **Northwest -** n=281 (MOE ±5.8%)
- **Southeast -** n=211 (MOE ±6.8%)
- Southwest n=310 (MOE ±5.7%)
- Results are weighted to reflect the relative size of each quadrant and to ensure the age, and gender distribution reflects that of the actual population according to the 2006 Census.
- Research Note on Tracking
 - Where possible, results for areas of citizen satisfaction are compared to the Fall 2008, Fall 2007, Fall 2006, Fall & Spring 2005 and Spring 2004.



Key Findings

Quality of Life

- **■** For the first time in three years, positive momentum is noted in attitudes related to quality of life in Calgary.
 - In 2009, 76% of Calgarians consider the overall quality of life in the city of Calgary to be "good" to "very good", compared to 69% in 2008.
- Factors contributing to Calgarians' perceptions of an improved quality of life include:
 - Roadwork/improvements/easing congestion;
 - Improvements to public transportation, infrastructure upgrade/expansion; and,
 - Improvements in recycling/garbage services.

Performance

- Overall, The City of Calgary continues to perform very well.
 - The majority of Calgarians (84%) give The City a "good" to "very good" rating for overall performance.
 - Further, 91% say the overall quality of services provided by The City is "good ' to very good."
 - Almost eight-in-ten (78%) citizens who have had contact in the past 12 months with The City are "satisfied" with the contact – in fact, fully 48% are "very satisfied."



Key Findings

Satisfaction

- Satisfaction with the overall level and quality of services and programs increased this year. 68% of Calgarians say they are satisfied compared to 64% in both 2008 and 2007. Seven percent of citizens indicate they are "dissatisfied", which has not changed significantly since 2007.
 - Several City services see significant increases in top box satisfaction this year compared to results from 2008, including City-Operated Recycling Programs (+31%), the Calgary Police Service (+11%), and the Fire Department (+5%).

Taxation

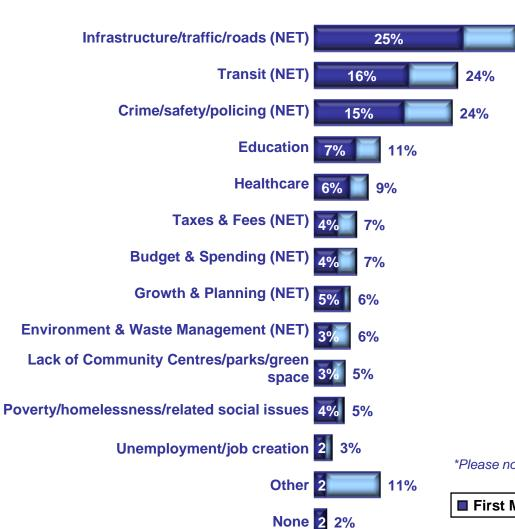
- Perceptions about the value for property taxes has remained relatively unchanged over the last five years, with 70% of Calgarians in 2009 providing a perceived value rating of six or higher on a ten-point scale.
 - When asked for their views about taxation and service delivery levels:
 - 13% of Calgarians say that they would prefer to cut services to reduce taxes,
 - 27% say cut services to maintain the current tax level, and
 - 48% say increase taxes to either maintain or expand services.



Issue Agenda

In your view, as a resident of the city of Calgary, what is the most important issue facing your community, that is the one issue you feel should receive the greatest attention from your local leaders? Are there any other important local issues? (Multiple Mentions Accepted)

34%



| Norms ¹ | |
|--------------------|---------------|
| | <u>Canada</u> |
| Transportation | 29% |
| Crime | 15% |
| Growth | 15% |
| Social | 14% |
| Education | 8% |
| Taxation/Spending | 10% |
| Environment | 7% |

¹Norms for this question do not allow for direct comparisons as coding of open-ended responses varies (e.g., Canada transportation norms include public transit). Still, large variances are notable and differences in the top 5 issues provides an interesting comparison.

*Please note: A "NET" is a combination of 2 or more mentions that cover a specific theme.

■ First Mention ■ Second Mention

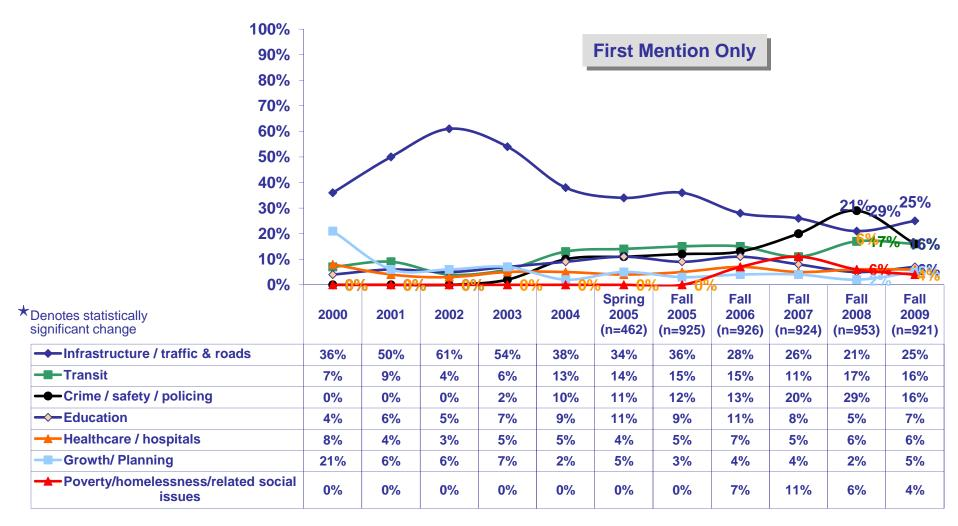
Ipsos Reid



Tracking Most Important Issues Facing Calgary

In your view, as a resident of the city of Calgary, what is the most important issue facing your community, that is the one issue you feel should receive the greatest attention from your local leaders?

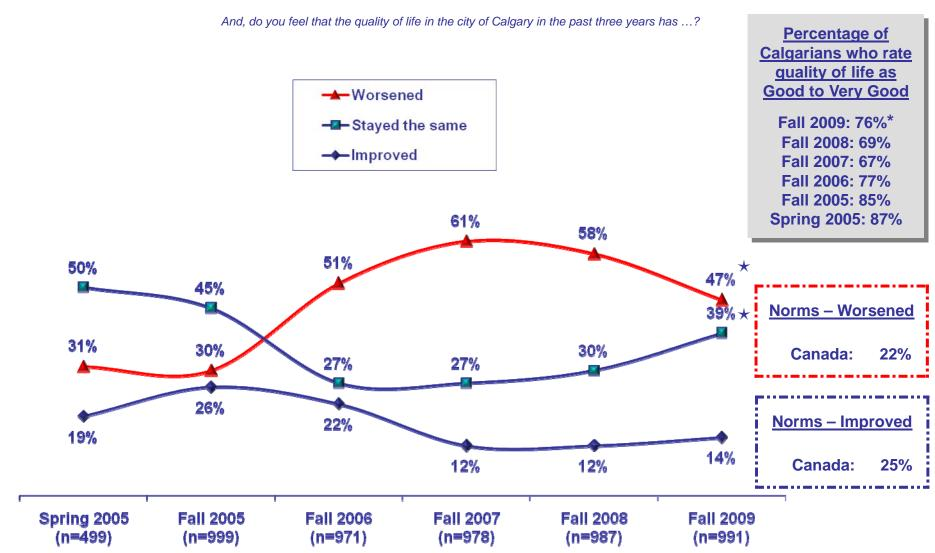
(Prior to 2004: What, in your opinion, is the most important issue facing the city of Calgary today?)



Base: Valid Respondents © 2009 Ipsos Reid



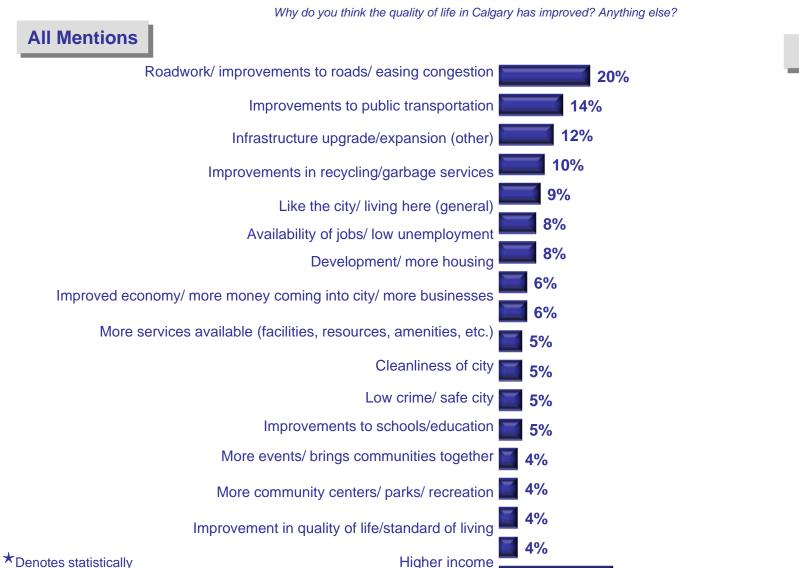
Quality of Life: Changes in Past Three Years



Base: Valid Respondents © 2009 Ipsos Reid



Reasons for Improved Quality of Life



+7% +12% +10% +6% -16% +3% -14% -4% +4% +4% +5% +3% -5% +1% +2%

% Change Fall '08 – Fall '09

-3%

Easier to get around in the city

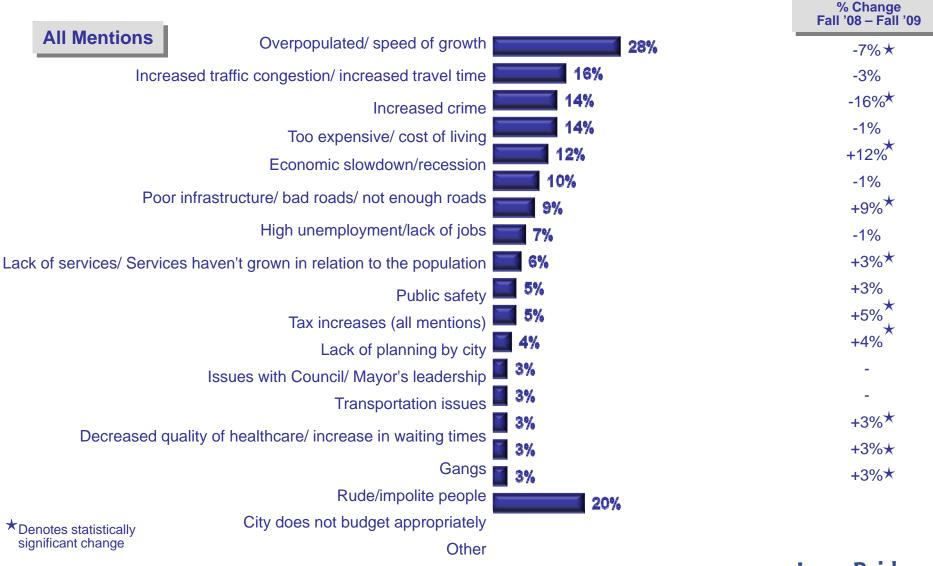
25%

significant change



Reasons for Deteriorated Quality of Life

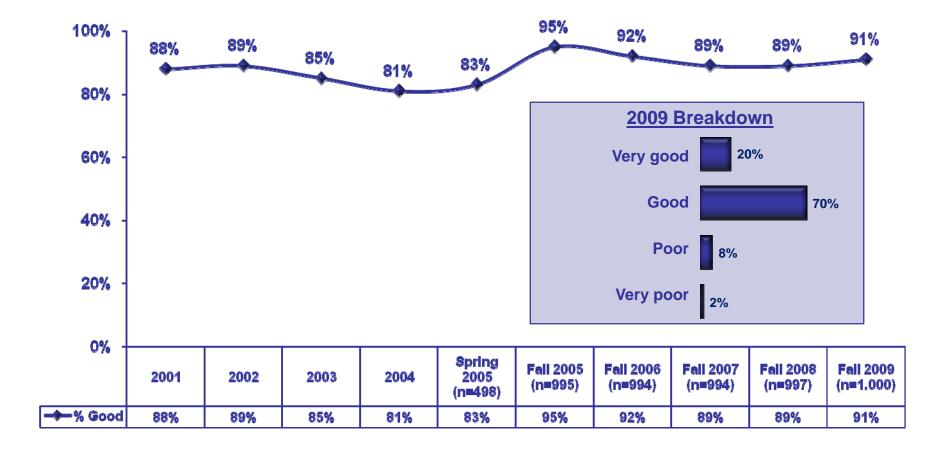
Why do you think the quality of life in Calgary has worsened? Anything else?





Tracking Overall Quality of City Services in Calgary

Overall, thinking of all the services that The City of Calgary provides, would you say that the quality of services provided is ...?

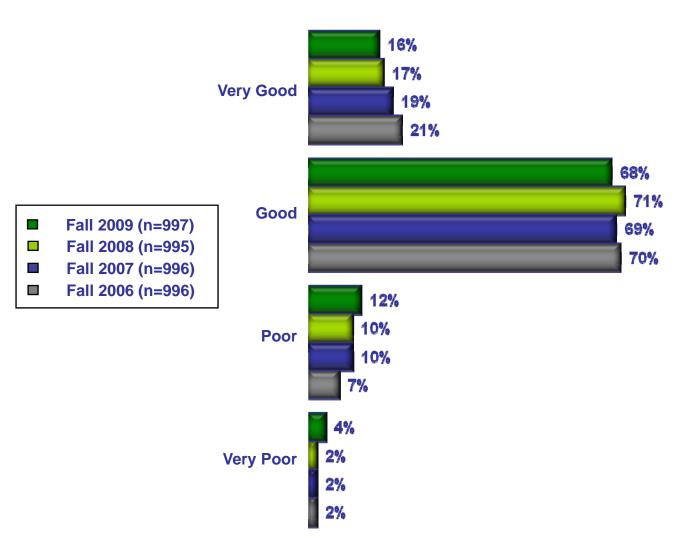


Base: Valid Respondents © 2009 Ipsos Reid



Overall Performance of The City of Calgary

Now, overall, how would you rate the performance of The City of Calgary?





Overall Satisfaction with City Programs and Services

Using a scale from '1' to '10' where '1' represents not at all satisfied and '10 ' represents 'very satisfied', how satisfied are you with the overall level and quality of services and programs provided by The City of Calgary?

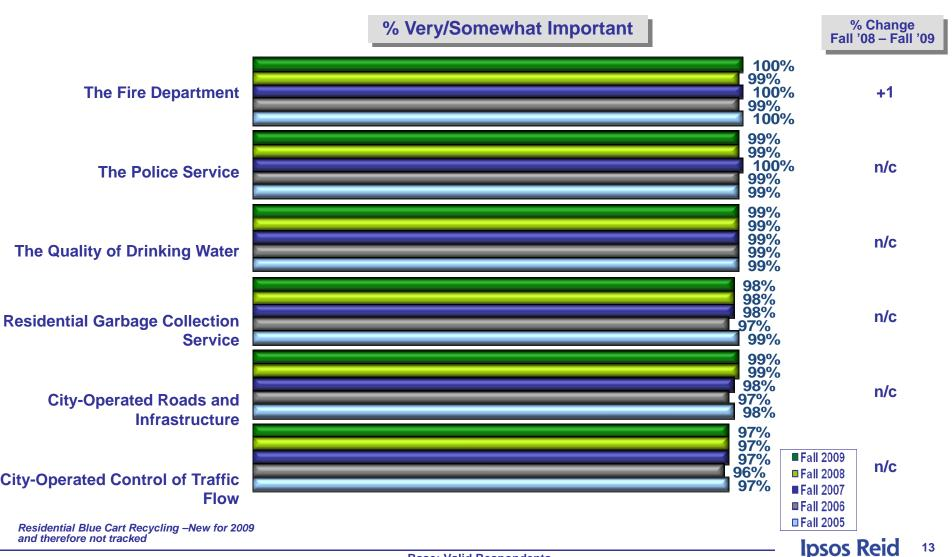


*Rounding lpsos Reid 12



Tracking Importance of City Programs and Services

I am going to read a list of programs and services provided to you by The City of Calgary. Please tell me how important each one is to you and how satisfied you are with the job The City is doing in providing that program or service.

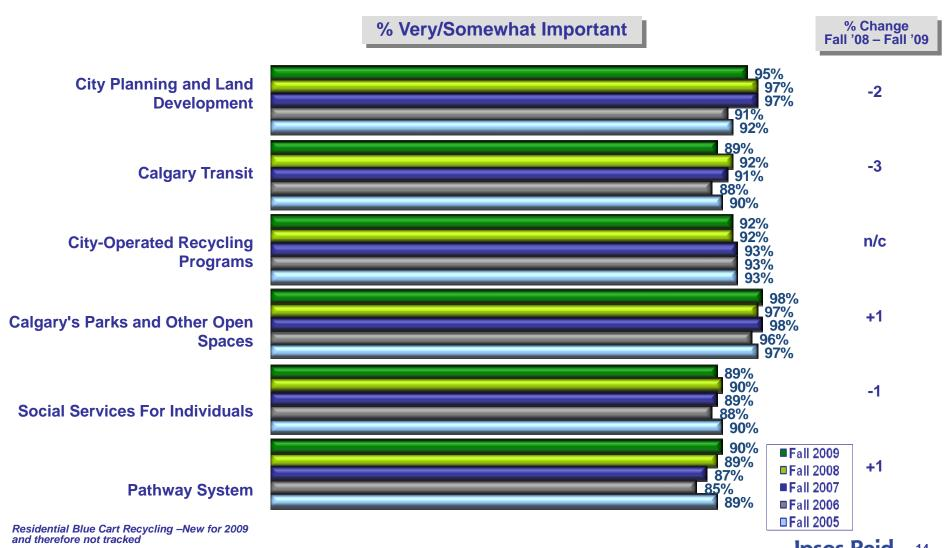


© 2009 Ipsos Reid Base: Valid Respondents



Tracking Importance of City Programs and Services

I am going to read a list of programs and services provided to you by The City of Calgary. Please tell me how important each one is to you and how satisfied you are with the job The City is doing in providing that program or service.



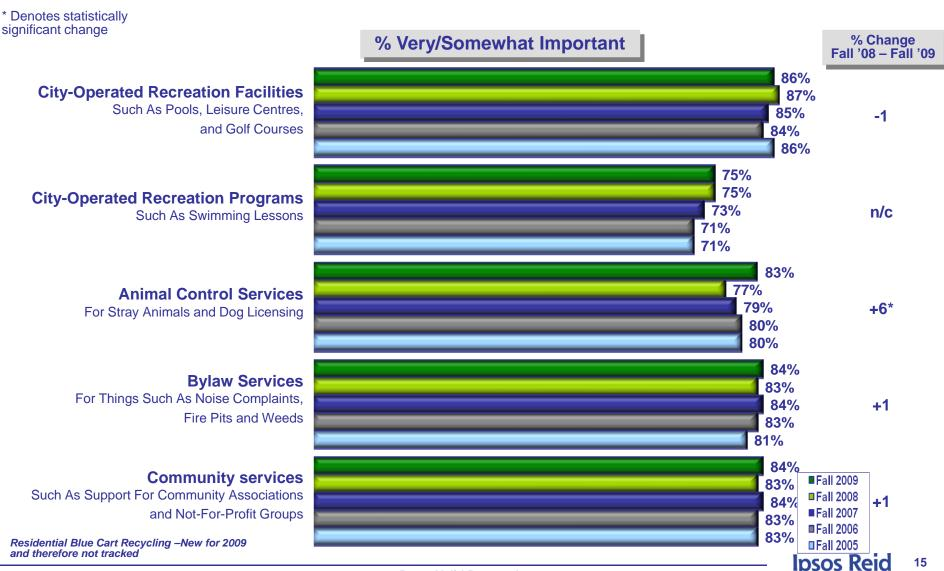
© 2009 Ipsos Reid

Base: Valid Respondents



Tracking Importance of City Programs and Services

I am going to read a list of programs and services provided to you by The City of Calgary. Please tell me how important each one is to you and how satisfied you are with the job The City is doing in providing that program or service.

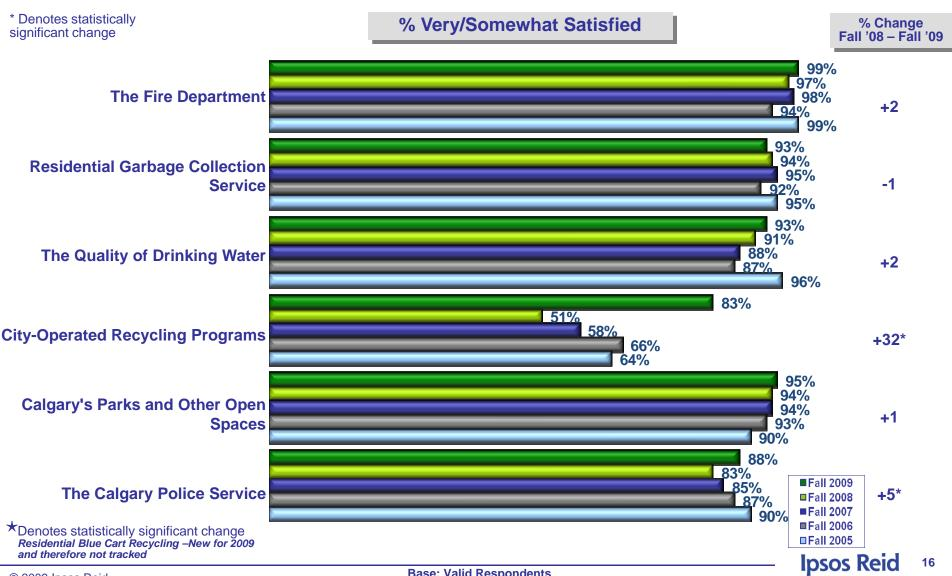


© 2009 Ipsos Reid Base: Valid Respondents



Tracking Satisfaction with City Programs and Services

And how satisfied are you with the job The City is doing in providing this program or service? This time, our scale is very satisfied, somewhat satisfied, not very satisfied or not at all satisfied.



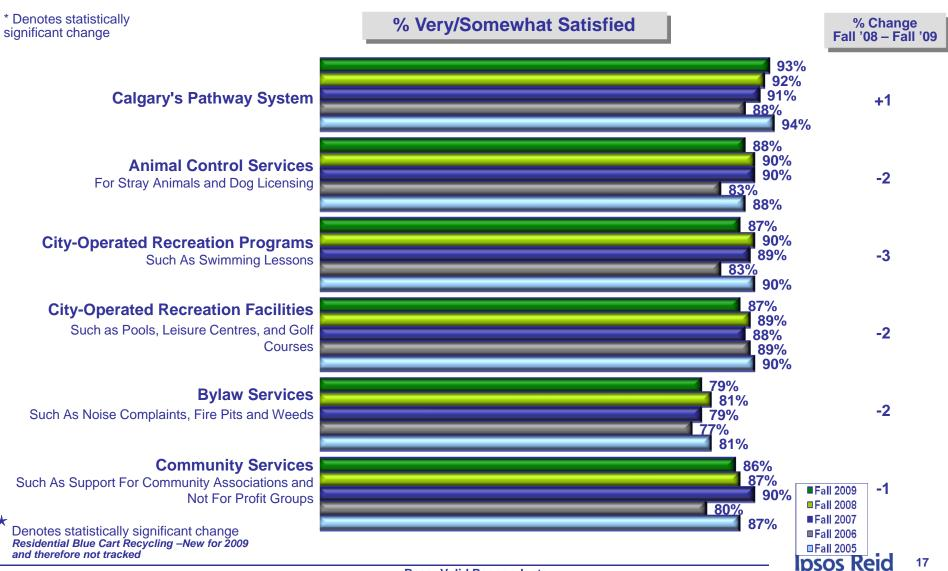
© 2009 Ipsos Reid

Base: Valid Respondents



Tracking Satisfaction with City Programs and Services

And how satisfied are you with the job The City is doing in providing this program or service? This time, our scale is very satisfied, somewhat satisfied, not very satisfied or not at all satisfied.

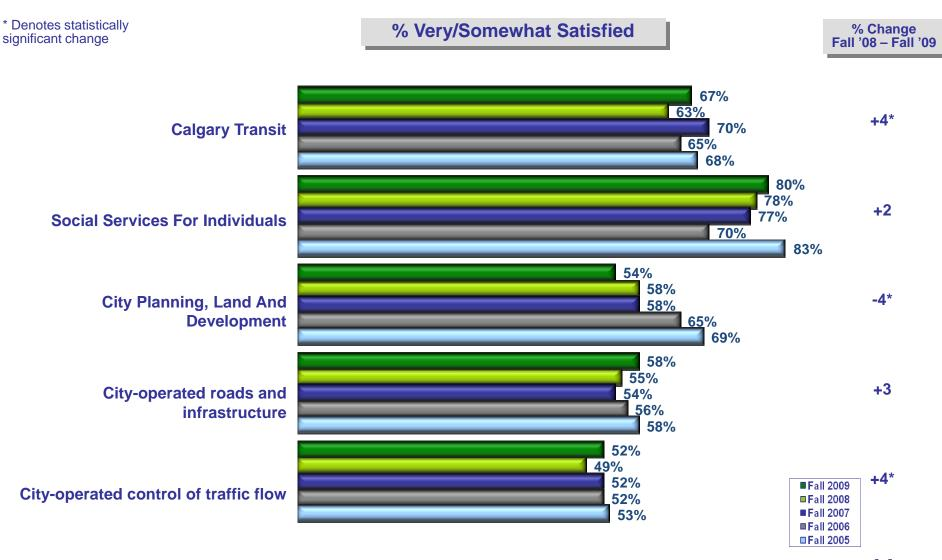


© 2009 Ipsos Reid Base: Valid Respondents



Tracking Satisfaction with City Programs and Services

And how satisfied are you with the job The City is doing in providing this program or service? This time, our scale is very satisfied, somewhat satisfied, not very satisfied or not at all satisfied.

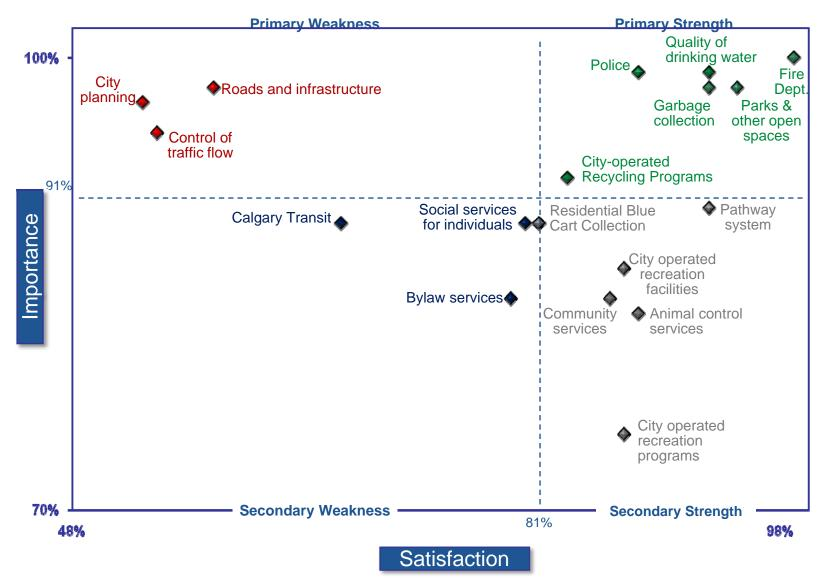


Ipsos Reid

18



Importance vs. Satisfaction Action Grid

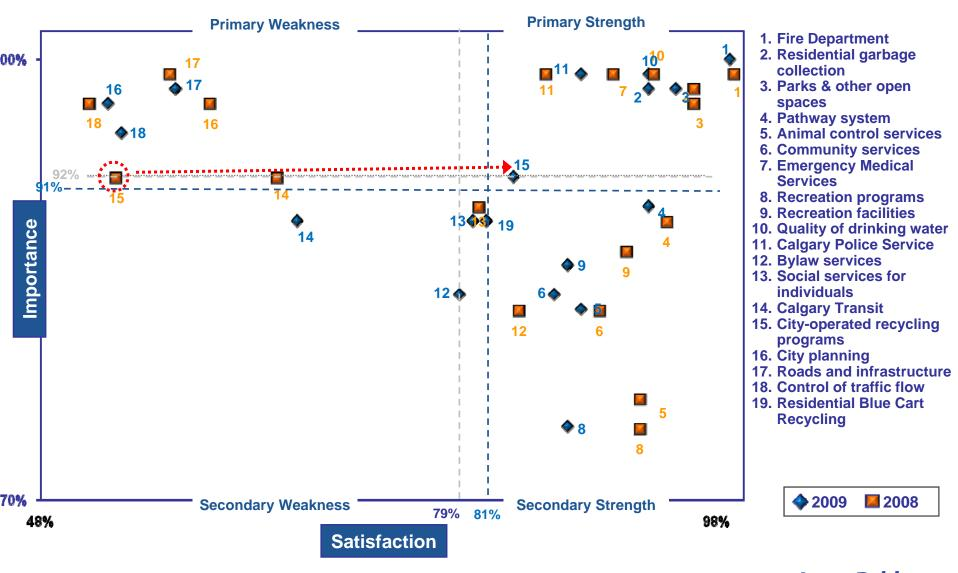


Ipsos Reid

Base: Valid Respondents



2008 vs. 2009 Importance vs. Satisfaction Action Grid

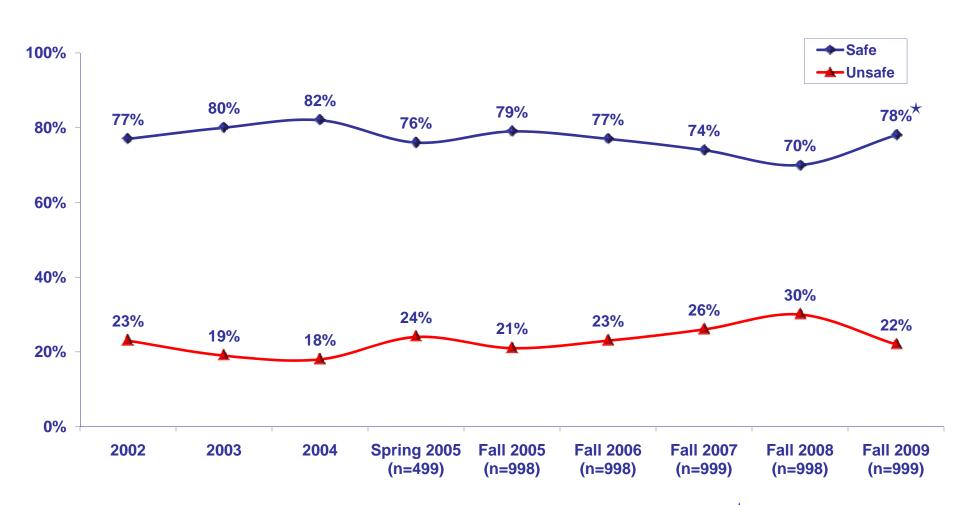


Ipsos Reid



Tracking Perceived Safety in Neighbourhoods

How safe do you feel or would you feel walking alone in your neighbourhood after dark? Do you or would you feel...



^{*}Denotes statistically significant change

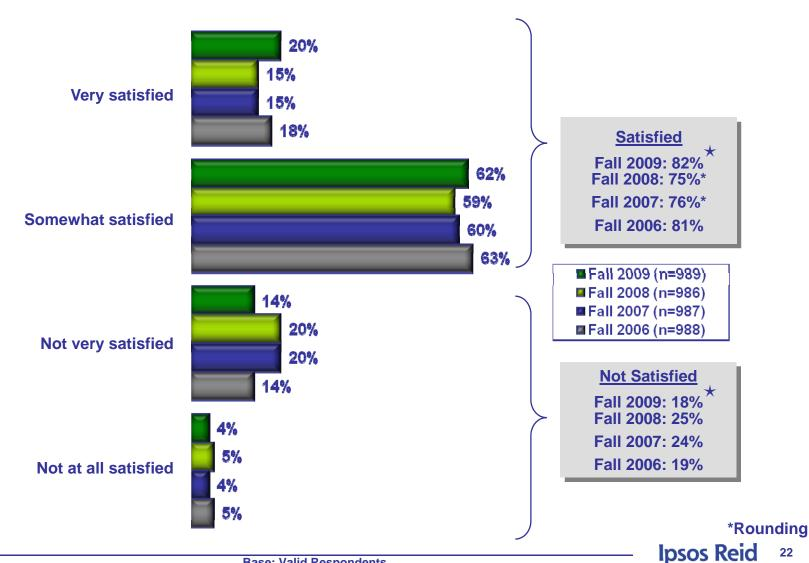
Ipsos Reid

21



Satisfaction with The City's Environmental Performance

And, how satisfied are you with the job The City of Calgary is currently doing to protect the environment? Are you...



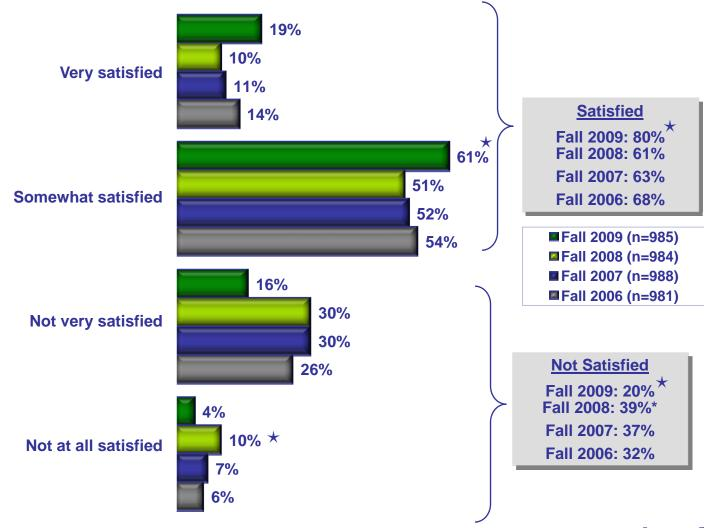
© 2009 Ipsos Reid

Base: Valid Respondents



Satisfaction with The City's Environmental Programs and Services

How satisfied are you with The City of Calgary's programs and services aimed at helping Calgarians reduce their environmental impact? Are you...?



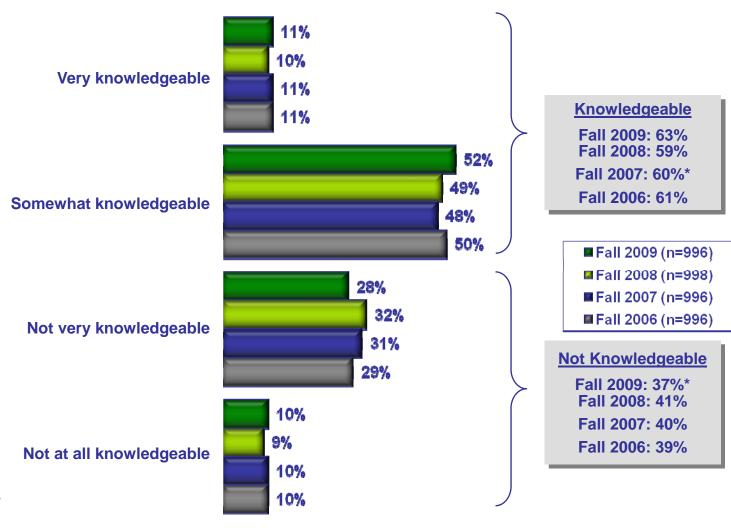
★Denotes statistically significant change

Ipsos Reid



Knowledge Levels of Tax Dollar Spending

Thinking about how The City of Calgary government is run, and what services it provides, would you say you are very, somewhat, not very or not at all knowledgeable about how City tax dollars are spent?



★Denotes statistically significant change

*Rounding lpsos Reid 24

Base: Valid Respondents

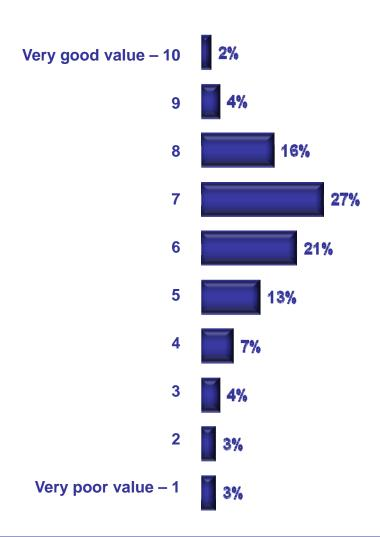


Perceived Value of Property Taxes

Your property tax dollars are divided between The City and the Province. In Calgary, approximately half of your property tax bill goes to The City to fund municipal services.

Considering the services provided by The City, please rate the value you feel you receive from your property tax dollars using a scale of '1' to '10'

where '1' represents 'very poor value' and 10 represents 'very good value'.`



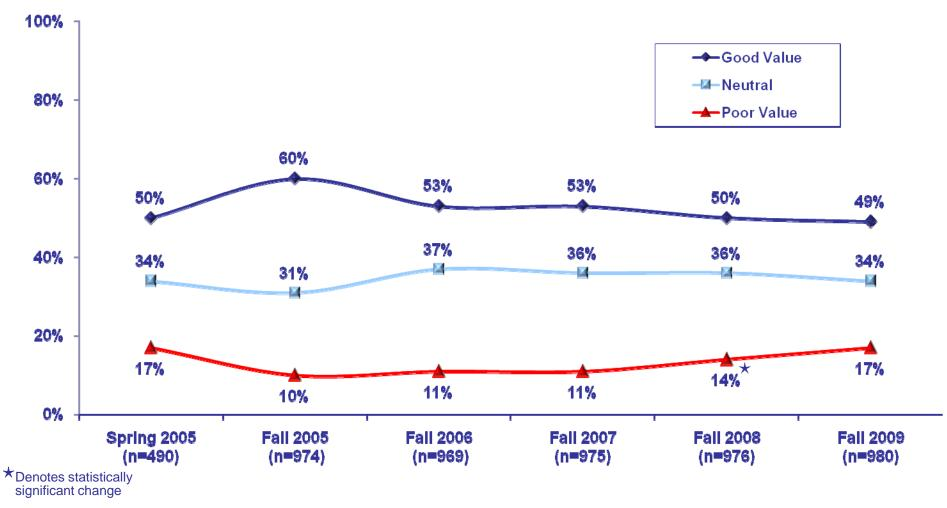


Tracking Value of Property Taxes

Your property tax dollars are divided between The City and the Province. In Calgary, approximately half of your property tax bill goes to The City to fund municipal services.

Considering the services provided by The City, please rate the value you feel you receive from your property tax dollars using a scale of '1' to '10'

where '1' represents 'very poor value' and 10 represents 'very good value'.



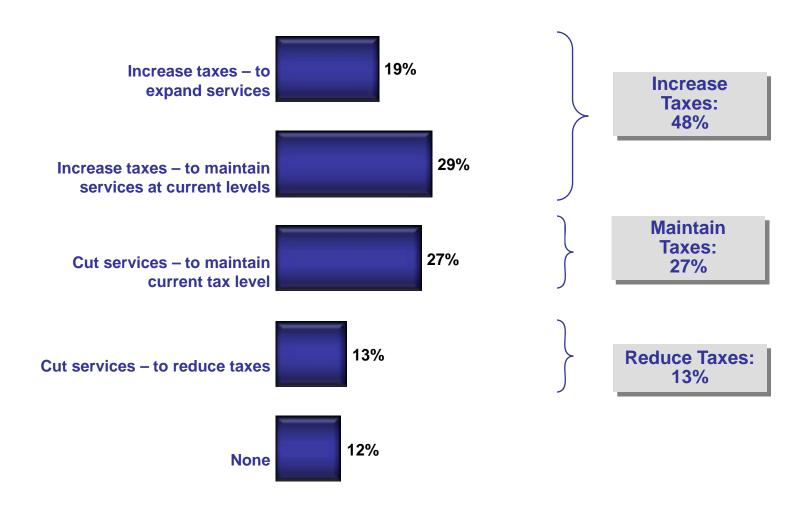
© 2009 Ipsos Reid Base: Valid Respondents

Ipsos Reid



Balancing Taxation and Service Delivery Levels

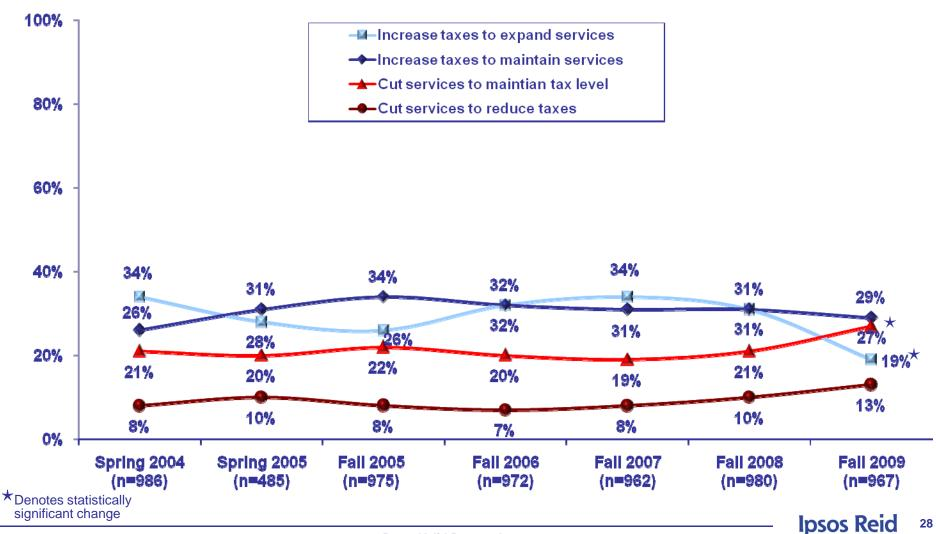
Municipal property taxes are the primary way to pay for services and programs provided by The City of Calgary. Due to the increased cost of maintaining current service levels and infrastructure, The City must balance taxation and service delivery levels. To deal with this situation, which of the following four options would you most like The City to pursue?





Tracking Balancing Taxation & Service Delivery Levels

Municipal property taxes are the primary way to pay for services and programs provided by The City of Calgary. Due to the increased cost of maintaining current service levels and infrastructure, The City must balance taxation and service delivery levels. To deal with this situation, which of the following four options would you most like The City to pursue?

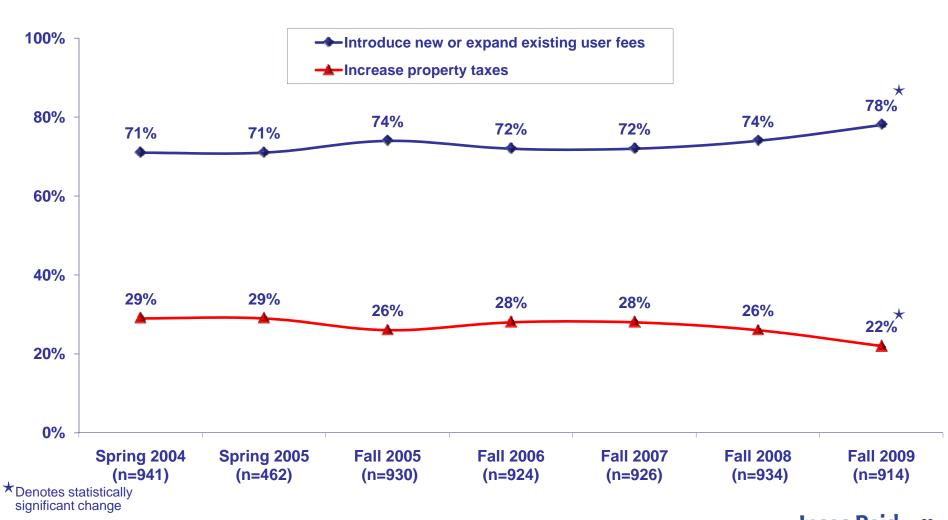


© 2009 Ipsos Reid **Base: Valid Respondents**



Options for Increasing City Revenue

Assuming The City needs to increase the amount of revenue it collects from citizens, would you prefer The City to ...?



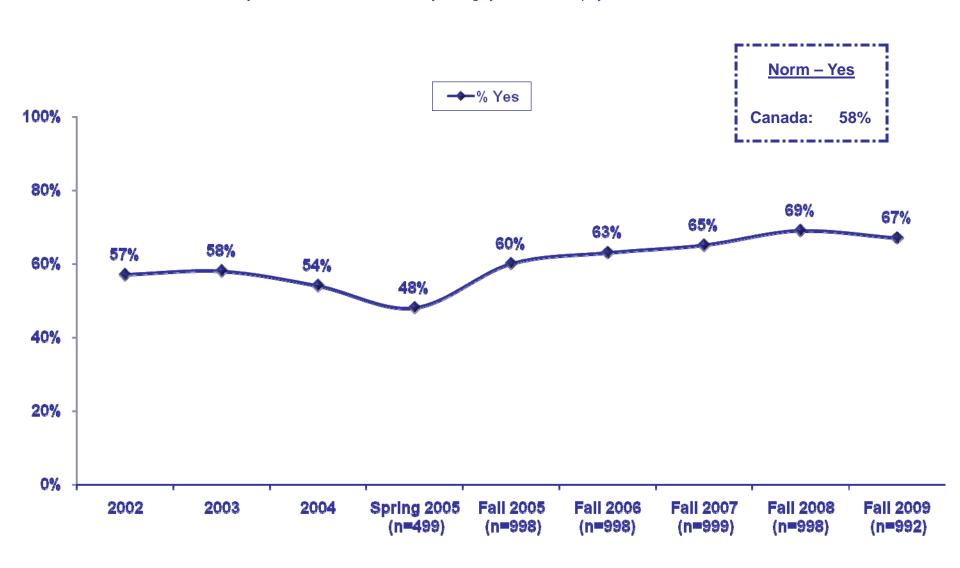
© 2009 Ipsos Reid

Base: Valid Respondents



Tracking Contact with The City of Calgary

Have you contacted or dealt with The City of Calgary or one of its employees in the last 12 months?

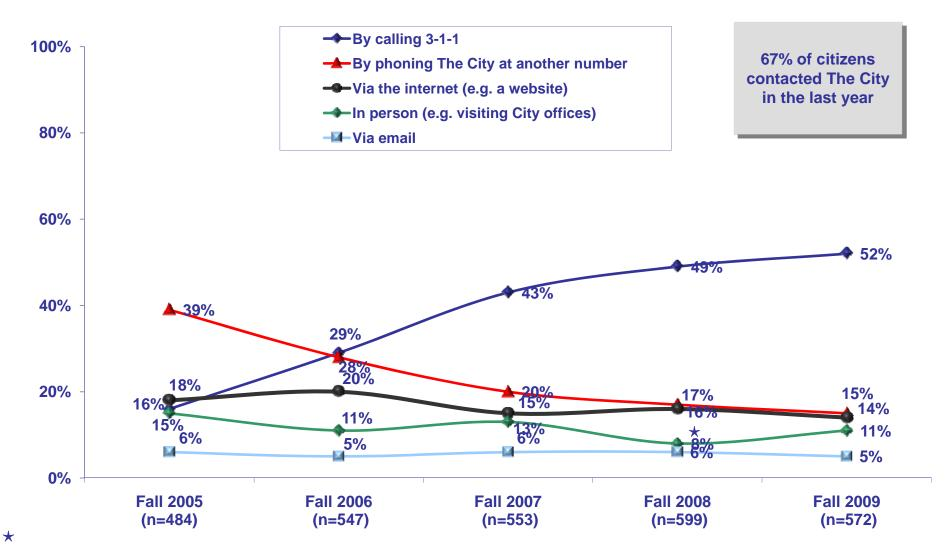


© 2009 Ipsos Reid Base: Valid Respondents Ipsos Reid



Tracking Type of Citizen-Initiated Contact

When you contacted The City, was it ...?

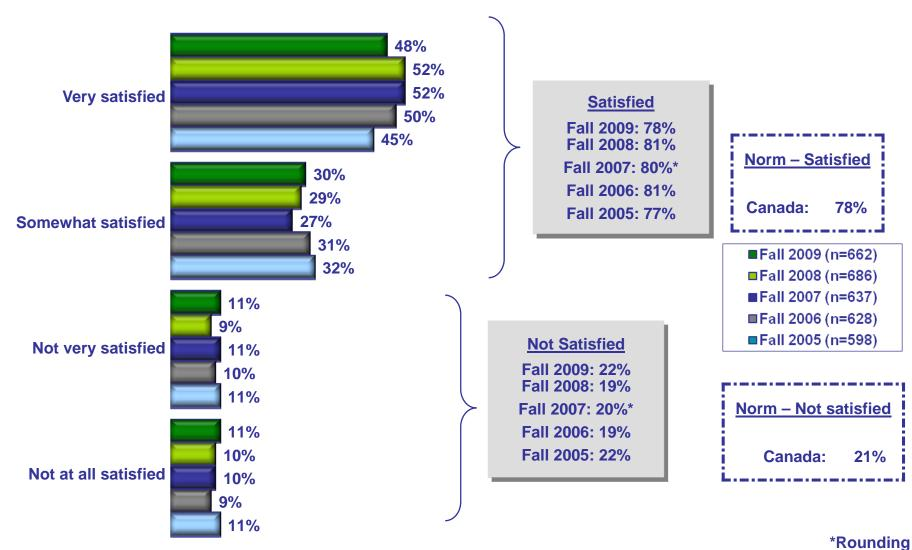


31



Satisfaction with City Contact

How satisfied were you with the most recent contact with The City? Were you...





Attitudes Regarding Customer Interaction

Thinking about your personal dealings with The City of Calgary, your general impressions and anything you may have read, seen or heard, please tell me whether you agree or disagree with each of the following statements about The City.



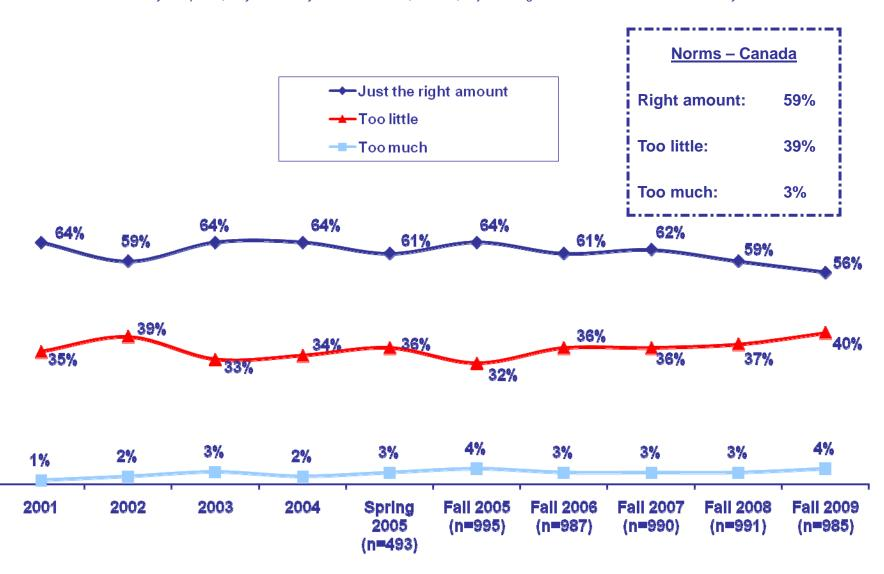
© 2009 Ipsos Reid Base: Valid Respondents

Ipsos Reid 33



The Extent of Information Received

In your opinion, do you currently receive too much, too little, or just the right amount of information from The City?

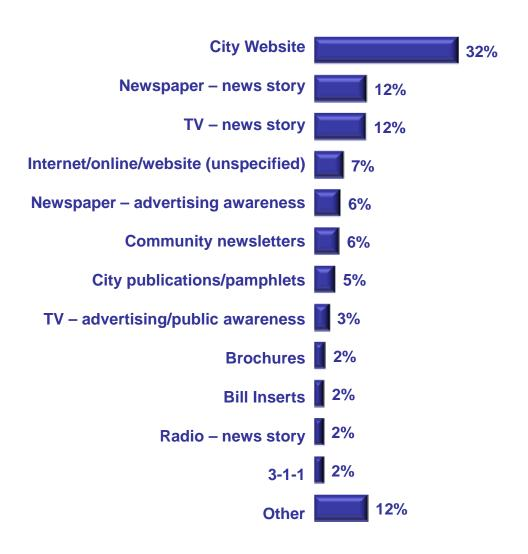


© 2009 Ipsos Reid Base: Valid Respondents



Main Source of Information about City Programs, Services, and Policies

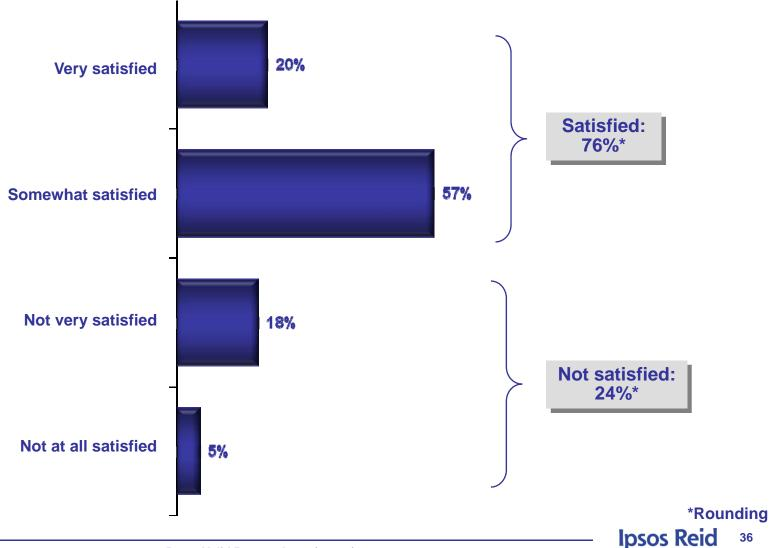
Today, what would you say is your main source of information about The City's programs, services, and policies?





Overall Satisfaction with Quality of City Information and Communications

And how satisfied are you with the overall quality of City information and communications? Are you...?



Base: Valid Respondents (n=994)















