# HERNIA

# Medical, Policy and Financial Considerations

by WCB Evidence Based Group **Dr. Craig W. Martin, Senior Medical Advisor** January 14, 2004



# TABLE OF CONTENTS

#### Page

Execu	itive Summa	ary	3
1.0	Introductic 1.1 1.2 1.3	on The Need for a Review Rehabilitation Services and Claims Manual, Policy item #15.50 Rehabilitation Services and Claims Manual Policy item #15.51 Herniae Reopenings and Recurrences	4 6
2.0	WCB Stati	istics on Hernia	10
3.0	Literature	Search Strategy	13
4.0	Review Re	eferences / Background Materials	14
5.0	Hernia – M 5.1 5.2 5.3 5.4 5.5 5.6	Iedical / Surgical Aspects Definition Abdominal Wall Herniae Groin Herniae Epidemiology Pathophysiology / Etiology Non-Inguinal Herniae	15 15 16 18 20
6.0	Return to <i>4</i> 6.1 6.2 6.3 6.4	Activity Issues General Issues Post Operative Convalescence – Data from the Literature Early Return to Work and Risk of Recurrent Hernia Time Frame of Recurrent Hernia	24 25 27
7.0	Cochrane L	ibrary Document	29
8.0	Discussion 8.1 8.2 8.3 8.4	<ul> <li>A Conclusions</li> <li>Etiology – policy consideration</li> <li>Postoperative time off work – policy consideration</li> <li>Other Policy Considerations</li> <li>Recurrent Herniae</li> </ul>	31 32 33
9.0	Financial In	nplications of Proposed Changes	34
10.	Acknowledg	gements	36

# Table of Contents (Cont'd)

Appendices:

	А	Etiology/Pathophysiology/Epidemiology of Hernia Bibliography	37
	В	Return to Activity/Post Operative Convalescence Bibliography	41
	С	WCB of BC Evidence-based Group Hernia Study Results	51
	D	Mean return to work or daily activities. Laparoscopic and Open herniorrhaphy procedures combined	53
	E	Mean return to work or daily activities. Laparoscopic herniorrhaphy procedure only	54
	F	Median return to work or daily activities. Open herniorrhaphy procedure only.	55
	G	Mean return to work or daily activities. Open herniorrhaphy procedure only.	
	Н	Cochrane Collaboration Study	
	Ι	Cochrane Collaboration Review	
Referen	ces (Nur	neric order)	61
		habetic order)	

# EXECUTIVE SUMMARY

- 1. The WCB of BC Rehabilitation Services and Claim Manual Policy item #'s 15.50 1.e and 2.e on hernia post-operative wage loss, should be rewritten. The 42-day post-operative time loss component of the policy should be changed to reflect the current literature on this subject.
- 2. The 'work relatedness' of hernia(e) continues to be debated in the literature but, given various parameters, the present policy on 'acceptance' of hernia is appropriate.
- 3. Non-inguinal herniae should be adjudicated on the same basis as inguinal herniae.
- 4. Acceptance of any type of herniae should be on the basis of an 'aggravation' of a preexisting condition.
- 5. There is no strong evidence found in the surgical and epidemiological literature to dispute the 18 months time frame in the Rehabilitation Services and Claims Manual Policy item # 15.51 for herniae reopenings and recurrences.
- 6. Any policy change should have an education program component directed towards the medical/surgical community as they play a pivotal role in how any change is effected.
- 7. Consideration of this change needs to incorporate the WCB's corporate view on whether policy is meant to 'cover' the average, most of, or the majority of individuals with this condition.

# 1.0 INTRODUCTION TO REHABILITATION SERVICES AND CLAIM MANUAL HERNIA POLICY

Since the mid 1980's the WCB of British Columbia has had in Rehabilitation Services and Claim Manual (RS & CM) Policy item #'s 15.50 and 15.51 on Herniae (see section 1.1). Over the years this policy has been put into practice and has given front line staff (adjudicators, entitlement officers, case managers, medical advisors and managers) direction on how to deal with claims involving (mainly) groin hernias. It should be noted that this policy was developed internally after consultation with the external community, including the general surgery section of the B.C. Medical Association. As a result of this inclusive development of policy both internal staff and external stakeholders (physicians, surgeons, worker and employer groups and advocates) had a 'baseline' or framework if you will, from which to work. From the medical standpoint, because of the BCMA involvement the external medical community was generally aware of the policy and understood the rational and how such a policy worked within the 'system'.

# **1.1 The Need for a Review**

More recently, perhaps over the last 5 years or so, there has been increasing criticism of this policy and many groups have suggested that RS & CM Policy item #'s 15.50 and 15.51 should be looked at once again from a policy, practice and medical perspective. Although there is no hard data to back it up, it is felt by many in the medical community that because of the aging of the physician/surgeon workforce and the introduction of hundreds, if not thousands of new physicians into the medical workforce of B.C. since the policy introduction in the 1980's, these 'new' physicians have not been involved or communicated with regarding the policy's basis and hence have little to no understanding of its foundation. This, in turn, has led to a change in expectations from the medical, worker and employer communities. For example, the initial policy development suggested (from a medical standpoint) that it was unusual for an individual with a work-related hernia to require pre-operative time off work. Similarly, it was felt that only in extraordinary circumstances would an individual require more than 42 days postoperative time loss. At present, we see on an almost daily basis that workers are being advised by their family physician and surgeons to remain off work until surgery has taken place and, not infrequently, to remain off work post operatively for greater than 42 days. Taking the advice of their physicians and surgeons in good faith, many workers do indeed then have time loss beyond what was initially seen as reasonable when the policy was developed in the 1980's.

Two other factors of note also give rise to the need for a critical appraisal of the WCB's present policy surrounding herniae. Perhaps the most important one is the technology surrounding surgical repair of hernia. The last decade has seen the emergence of sophisticated, 'minimally invasive' laparoscopic abdominal surgery. Every general surgery resident, in their 5-7 year post MD training program, is trained extensively in this highly technical mode of doing many types of abdominal (and other) surgery. Examples include gallbladder surgery (cholecystectomy), bowel surgery and, of course, inguinal

hernia repair. In many communities, the majority of inguinal hernia repairs would be done via this laparoscopic technique. The fact that such surgery is considered to be much less invasive than the more traditional 'open' repairs has led to what many surgeons believe to be a much reduced convalescence time period and a significantly quicker return to normal activities.

Perhaps the final factor suggesting the need for further review of RS & CM Policy item #'s 15.50 and 15.51 is the increasing body of knowledge seen in the surgical and epidemiological literature regarding many aspects of inguinal hernia – specifically, its pathophysiology, etiology or causation, its diagnosis and its treatment. Within that literature (which, because of its methodology is undoubtedly more valid than prior literature) is 'new' knowledge that invites critical review of the WCB's present policy on herniae.

To this end, the recently formed Evidence-based group has placed such a review on the priority list for many of the reasons mentioned earlier, in conjunction, with numerous internal and external requests for such a review.

# 1.2 Rehabilitation Services and Claims Manual, Policy item #15.50

On the basis of the Board's present understanding of the biologic characteristics of herniae, the following principles are followed to determine the acceptability of hernia claims. It is, of course, essential that the claimed work causation circumstances should be reported to the employer as soon as is practicable.

#### 1. Direct Inguinal Herniae

- a. There must be increased intra-abdominal pressure or evidence of severe direct trauma resulting from the work or employment preceding the appearance of the hernia.
- b. There should be no prior hernia at the site.
- c. The age or general physical state of the claimant should be such as to predispose to the formation of a direct hernia.
- d. Pre-operative wage loss will not be allowed without adequate medical explanation of the reasons.
- e. Post-operative wage loss will be limited to 42 calendar days unless there are complications which justify an extension of the convalescent period and which are adequately described by the attending physician. The Board may require a further examination.
- f. The hernia will be considered to be an aggravation of a pre-existing condition and surgery will be recognized as an attempt to correct the aggravation.

#### 2. Indirect Inguinal Herniae

- a. There must be increased intra-abdominal pressure resulting from the work or employment preceding the appearance of the hernia. The hernia should follow this event within a reasonable time period, normally no more than 72 hours.
- b. Where a claimant suffers bilateral herniae, it is extremely unlikely that both will have resulted from the same incident. However, where a claim for one of those herniae is acceptable in accordance with the principles set out above, the Board will accept responsibility for both herniae if the evidence is such that it is not possible to determine which of the two herniae did result from the employment.
- c. The hernia will be considered to be an aggravation of a pre-existing condition and surgery will be recognized as an attempt to correct the aggravation.
- d. Pre-operative wage loss will not be allowed except under unusual circumstances, which are fully detailed by the attending physician.
- e. Post-operative wage loss will be limited to 42 calendar days except where there are complications, which are fully explained by the attending physician. The Board may require a further examination.

In the case of inguinal herniae, sometimes the surgery must be done urgently because of certain threatening complications, such as bowel obstruction or inability to reduce the hernia. Most often there is no urgency about the operation and seldom is there need to stop work while awaiting surgery. There is no medical evidence to suggest that work generally aggravates a hernia, makes the surgery more difficult or less successful, or increases the complications following surgery. Where a treating physician's report certifies to the Board that the worker is disabled pre-operatively, other objective evidence regarding the worker's condition will be sought to either verify or dispute the treating physician's opinion. Usually this would consist of a medical examination at the Board.

When the first document is received on a hernia claim, a letter is immediately sent to the worker, which states in part:

#### "Please call (the Board) immediately if your doctor has told you to stay off work."

If the document indicates that the claimant is off work due to the hernia, the worker is also contacted by telephone by the Adjudicator to advise that the Board does not normally pay pre-operative wage loss on hernia claims. The adjudication of the claim is then accelerated. This could involve a telephone call to the employer to obtain the necessary information on which to base a decision.

Immediately following acceptance of the claim, if the claimant is still off work, the file will be discussed with a Board Medical Advisor, who should examine the claimant promptly if the question cannot be resolved by contacting the attending physician or surgical consultant. If the Board Medical Advisor confirms that the worker is not disabled, the worker is so advised at that time by the Adjudicator. This verbal decision is confirmed in writing. Wage-loss compensation will then only be paid up to the date of the examination, but will be reinstated as of the date of admission to hospital for surgery. The Board Medical Advisor may use discretion in such cases and decide to contact the treating physician to discuss the matter.

After surgery, the operative site usually heals without difficulty. Return to work in uncomplicated cases will be governed to some degree by the nature of the work to be done, but is usually possible in four weeks. Some complications may delay this return to work.

#### 3. Femoral Herniae

These are unusual herniae and are generally not related to effort but may follow increased intra-abdominal pressure. Similar considerations will pertain as for inguinal herniae.

#### 4. Epigastric Herniae

These are not generally secondary to trauma or strain.

#### 5. Incisional Herniae

- a. If the primary incision is not the result of a compensable condition, the claim should be considered as a new claim and there should be:
  - i. an incident causing severe direct trauma to the site of the incision or marked increase in intra-abdominal pressure;
  - ii. the appearance of a hernia shortly after the occurrence of the trauma or incident;
  - iii. the incident or trauma should be reported to the employer as soon as is practicable.
- b. If the primary incision is the result of a compensable condition, the claim should be considered as part of the original claim unless there has been a significant new trauma. If there has been significant new trauma, a new claim should be established.

#### 6. Diaphragmatic and Hiatus Herniae

These herniae should only be considered for compensation purposes if:

- a. There has been a severe crushing injury to chest or abdomen, or
- b. There has been direct trauma to the diaphragm (gunshot wound, stab wound, etc.) at the site of the hernia.

#### 7. Internal Herniae

These are not considered to be related to effort, strain or work and are not compensable.

#### 8. Umbilical Herniae

These are clearly congenital herniae and are not related to stress, strain, work effort or trauma, except in most unusual circumstances.

#### 9. Incarceration of Herniae

Incarceration of hernial contents may occur during effort in a claimant with a prior hernia. The Board responsibility in this case is limited to relief of the incarceration, usually possible by manual manipulation. If manual manipulation is unsuccessful, however, surgery may be necessary. If surgery is necessary for relief of incarceration, it is a Board responsibility.

# 1.3 Rehabilitation Services and Claims Manual Policy item #15.51 Herniae Reopenings and Recurrences

#### 1. Prior Compensable Herniae

a. Recurrence Under 18 Months

If no new incident is reported, such claims are usually reopened. If a significant new trauma is reported, it is usually adjudicated as a new claim.

b. Recurrence Over 18 Months

Such recurrences are generally adjudicated as a new claim and are decided on the merits of the case. This consideration, however, also includes evaluating the question of reopening the old claim.

#### 2. Prior Non-Compensable Herniae

a. Recurrence Under 18 Months

These are adjudicated on the merits of the case. Because of the potential for recent hernia repairs to break down, it is expected that to be acceptable there must be clear evidence to establish a relationship of the breakdown to the worker's employment.

*b.* Recurrence Over 18 Months These are adjudicated on the merits of the case.

#### 2.0 WCB STATISTICS ON HERNIA

Policy item #'s 15.50 and 15.51 of the Rehabilitation Services and Claims Manual sets out the WCB of BC's policy on its handling of claims for herniae. To put this in perspective, the following are WCB generated statistics (data were downloaded from the WCB Enterprise Datawarehouse on August 28,2002. Additional data were provided by the Statistics Department).

5687 hernia claims were accepted in the 15 year period 1987 - 2001.

• 96.8% of the claimants were males and 3.2% were females.

• The average age of the claimants was 41.0 years old

• Males average 41.1 years old, older than females, averaging 40.4 years old.

According to its anatomical site, 5455 (95.9%) claims were accepted for inguinal hernia.

- 60 (1.1%) for femoral hernia
- 155 (2.7%) for umbilical hernia
- 17 (0.2%) for other sites.

The majority of the claims were granted for Short Term Disability (5648 claims, 99.3%).

- 17 (0.3%) claims were accepted for Health Care Only
- 20 (0.4%) claims were accepted for Long Term Disability.

During the 15 year period (1987 - 2001), the WCB of BC spent \$ 32,018,995.80 for all hernia-related claims.

- \$ 28,457,694.40 was spent on the 5648 STD claims, while \$ 3,554,229 was spent on the 20 LTD claims.
- On the average, \$ 5038 was paid for the STD granted claim.

Average number of hernia claims the WCB accepts per year	= <u>379</u>
Average number of calendar days wage loss paid Median number of calendar days wage loss paid	= <u>43 days</u> = <u>32 days</u>
Average weeks lost per hernia claim (estimated)	= <u>8.1 weeks</u>
Number of surgical procedures undertaken per year (1997-2001)	= <u>255</u>
Average surgical care cost per claim (surgeons fee only)	= <u>\$290.00</u>
Average total HCO, STD and LTD Claims costs for all claims per year	= <u>\$2,134,600</u>
Average total health care costs for all claims per year	= <u>\$142,000</u>
Average total rehabilitation costs for all claims per year	= <u>\$50,222</u>
From 1987-2001, 20 LTD awards for hernia claims, average LTD cost of	= <u>\$154,532</u>

The above statistics will be used further (section 9.0) in a cost / benefit analysis subsequent to the literature review.

Figure 2.1.1 and Figure 2.1.2, below, represent the number of hernia surgical invoices received for each of the many different 'types' of hernia surgical repair, for the years 1999 – 2001. The dollar amounts reflect only the surgical cost and do not include anesthesia, hospital or other rehabilitation costs.

During this 3 year period, there were 684 hernia repairs paid by the WCB. 84 (12.3%) were re-current cases. As you can see, it appears (unexpectedly) that the majority of repairs undertaken around the province are done via the open route (612 (89.5%) cases). While this may be influenced by the training of the surgeon and the facilities in which the procedure is undertaken, it is an important consideration as will be discussed under section 6.2 and 8.0.

It should, however, be noted that input from the B.C. Medical Association (Section of General Surgery) suggests the initial enthusiasm for laparoscopic hernia repair is now somewhat tempered and that our present data may well reflect how hernia surgery may continue to be undertaken in the province.

It is also worth commenting on the 'validity' of the data we have accessed. WCB's databases suggest we accept an average of 379 cases of 'herniae' per year. In the 3 years 1999 – 2001, 773 surgeries were paid for by the Board. Thus 773/1137 = 68% of those individuals who had a claim coded as 'hernia', ultimately came to surgery. From a medical/surgical standpoint this would appear very low and makes the authors question the data's integrity. From a general standpoint, one would expect that the vast majority of individuals diagnosed with a hernia would ultimately come to surgical repair.

Initially, data gathered from WCB Enterprise Datawarehouse showed that in the 15 year period 1987 – 2001, there were 23 LTD hernia claims. Upon reviewing these individual claims, it was discovered that 3 (13%) out of these 23 hernia LTD claims were not accepted for hernia. Out of these 3, one was accepted for hand injury, one for low back injury and other for left groin strain and low back injury. Of the 20 hernia LTD claims, 14 (70%) were awarded LTD due to recurrent hernias (up to 4 times re-operation), 3 (15%) due to accompanying low back injury and 3 (15%) due to post-operative ilio-inguinal nerve entrapment. Overall, there were 6 (30%) LTD cases who had post-operative ilio-inguinal nerve entrapment.

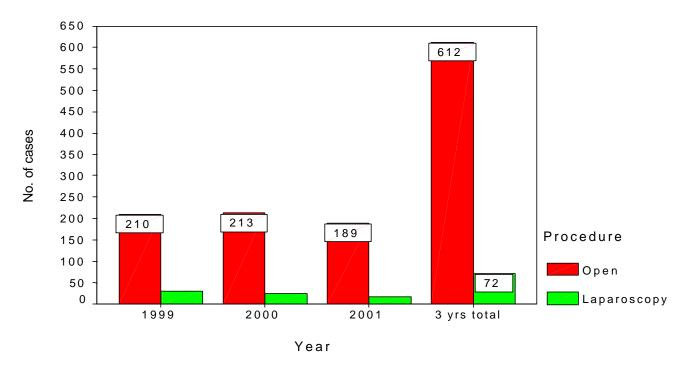
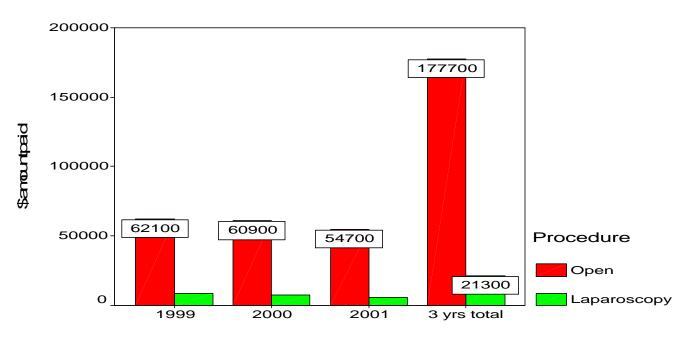


Figure 2.1.1 No. of herniorrhaphy cases paid by the WCB of BC in the year 1999 – 2001.

Figure 2.1.2 Number of dollars spent by the WCB of BC for herniorrhaphy in the year 1999-2001 (surgeon's fee only)



Year

# 3.0 LITERATURE SEARCH STRATEGY

An overwhelming amount of literature has been published concerning groin or inguinal hernias. For this reason, search results were limited by year (1990 to the present) and by language (English). In addition, major databases were searched for the three aspects of hernias:

- 1. etiology or risk factors (for primary and recurrent hernia)
- 2. surgical treatment
- 3. disability

The strengths of each database were matched to the focus of the search in an effort to reduce duplication and keep the search results to a manageable number.

**THE FIRST SEARCH** focused on the causes of hernias, both generally and in an occupational context. PubMed and OSH-ROM were chosen for this reason and searched separately. The major subject *hernia, inguinal* was used in conjunction with such PubMed subheadings as *etiology, epidemiology, and pathophysiology,* as well as publication types of *review* and *meta-analysis*. Further keywords such as *risk factors* (also used as a subject) and *lifting* were searched to ensure that key concepts were included. Because OSH-ROM has a strong emphasis on occupational medicine, more so than PubMed, it was also searched using similar keywords.

**THE SECOND SEARCH** focused on surgical treatment and outcomes. Since PubMed provided sufficient coverage, it was the only database searched. In PubMed, the major subject *hernia, inguinal* was combined with the subheading *surgery*, and the results were narrowed by using the subject heading *treatment outcome, return to work or return to daily activity* and publication types: review, *meta-analysis, practice guideline, clinical trial,* and *randomized clinical trial* with limitation toward human subject.

**THE THIRD SEARCH** focused on disability from hernias. PubMed was searched by combining subject headings of *hernia*, *inguinal* with *disability evaluation*, *work capacity evaluation* and *workers' compensation*. The resulting number of hits was much smaller, and a further search of the DIALOG databases, Embase, Biosis, Scisearch, and Insurance Periodical Index, supplemented the PubMed results. The DIALOG search used relevant keywords in the title and descriptors.

After the articles were obtained, further articles were selected from the references. Appropriate non-English papers were retrieved and translated. Overall, there were 233 manuscripts retrieved and 214 of these articles were cited in this study.

# 4.0 REVIEW REFERENCES / BACKGROUND MATERIALS

As previously noted – there is a vast literature on many different aspects of hernia. While the initial intent of this review was to examine the issue of 'etiology', it became very evident from the background reading that this issue was of lesser importance than that of postoperative 'disability'. To this end, the authors have separated the <u>background review</u> <u>materials</u> into two (2) sections, namely:

- i) ETIOLOGY / PATHOPHYSIOLOGY / EPIDEMIOLOGY OF HERNIA (Appendix A) and
- ii) RETURN TO ACTIVITY / POST OPERATIVE CONVALESCENCE (Appendix B).

All references within the body of the text will be cited as per convention in the reference section at the end of this paper.

# 5.0 HERNIA – MEDICAL / SURGICAL ASPECTS

The following portion of this document describes many of the medical and surgical aspects of hernia, including its epidemiology, pathophysiology and etiology. All references are cited and are included in the reference list at the end of the document. The reader should be aware, however, that numerous papers and texts that were necessary 'background' reading are not always cited. Specifically, because of the nature of the review, it was not amenable to a 'high level' systematic review as has been undertaken with other evidence based projects. Specifically, the issue of etiology of hernia did not allow for 'only' randomized control trial or other 'gold standard' analysis Case report and case series type of studies were also included. To this end, and recognizing the potential policy considerations of this review, the author describes only some of the more often cited and quoted views on this subject. However, other, non-referenced literature is attached in appendices A and B. Any reader wishing to review that wider body of information can then do so.

Similarly, the section on return to activity issues (Section 6.0) describes many papers and other documents reviewed. It is not inclusive of all the materials assessed – these are all outlined in Appendices C-G. As noted earlier in this paper, it became clear during the early phases of this project that perhaps the most important portion of RS & CM policy item #15.50 that was not 'in line' with much of the literature was that of post operative convalescence. To this end, that portion of the surgical literature was extensively reviewed with its goal being to retrieve as much numerical data as possible on the subject. That is the subject of Section 6.2.

#### 5.1 Definition

Schwartz *et al*<sup>5</sup> defines hernia as a protrusion of a viscus through an opening in the wall of the cavity in which it is contained. For the purposes of this paper we will be discussing abdominal wall hernia and its implications to WCB in terms of its financial, medical and policy considerations.

#### 5.2 Abdominal wall herniae

The hernial orifice is the defect in the innermost layer of the abdomen, and the hernial sac is an outpouch of the peritoneum. Abdominal wall hernias only occur in certain areas – namely, where aponeurosis and fascia are devoid of the protecting support of striated muscle. Many such areas are present in the 'normal' individual but others may be acquired through muscular atrophy, surgery or trauma. Because of these anatomical relationships, common sites of hernia include the groin, umbilicus and the linea alba. Other hernia sites are less common and will not be the subject of this paper. Figures 5.1.1 and 5.1.2 illustrate this definition.

# 5.3 Groin Herniae

Groin herniae are generally divided into two types. Those that occur above the abdominocrural crease are described as inguinal and those that occur below this anatomical landmark are defined as femoral hernia. Inguinal hernia are further divided into direct type (where the sac protrudes outward and forward) or indirect where the sac protrudes obliquely or tangentially toward and occasionally into the scrotum.

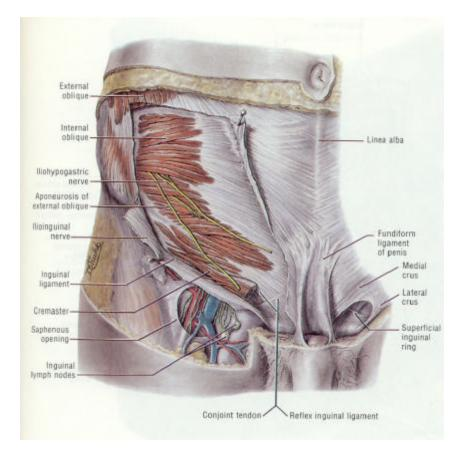


Figure 5.1.1 Anatomy of the groin<sup>216</sup>

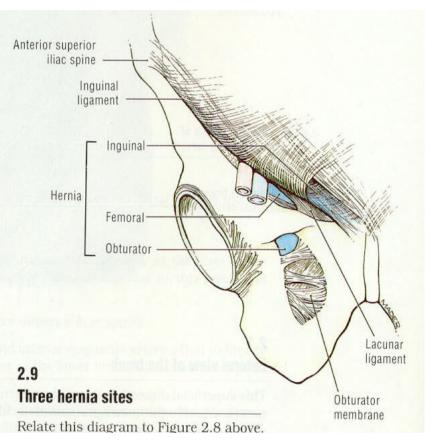


Figure 5.1.2 Possible location of hernia in the groin  $\ensuremath{\mathsf{region}}^{216}$ 

#### 5.4 Epidemiology

It is estimated that in the United States 700,000<sup>59</sup> herniae are repaired yearly. As far back as the mid 1800's there is evidence that suggests that the prevalence of hernia was approximately 3.2% (1,152,000 in a population of 36 million). Rutkow<sup>101</sup> describes much of this early epidemiological work including its prevalence, incidence and demographic features. A 1978 study by Abramson *et al*<sup>97</sup> contrasts somewhat with a RAND study<sup>5</sup> done in 1983 in terms of its burden to society. Despite this it appears that the prevalence in North American society is 2.5 - 4%. Well entrenched in this literature is the knowledge that abdominal wall herniae are much more common in males than females. The Shouldice Hospital in Toronto has the largest service and experience in hernia repair. Figures from a 1993 paper<sup>168</sup> suggest that women account for only 2.5% of the 250,000 cases treated at the hospital over a 50 year period. Tables I and II<sup>101</sup> describe some further descriptive statistics that were produced after combining a US National Hospital Discharge Survey and a more recent US National survey of Ambulatory surgery.

ABDOMINAL WALL HERNIA C	PERATIONS IN TH	E UNITED STATE	ES, 1996
Procedure*	Outpatient	Inpatient	Total
Inguinal hernia			
Unilateral repair (53.0)	458,000	62,000	520,000
Bilateral repair (53.1)	73,000(x 2)	15,000(x 2)	176,000
,	604,000	92,000	696,000
Femoral hernia (53.2)	19,000	6,000	25,000
Umbilical hernia (53.4)	120,000	46,000	166,000
Incisional hernia (53.51 and 53.61)	40,000	57,000	97,000
Other abdominal wall hernia (epigastric, spigelian) (53.59 and 53.69)	·	·	·

These figures and patient include Veterane' Administration and other for

T These figures do not include Veterans' Administration and other federal government-type facilities. Accordingly, for groin hernia repairs with their overwhelming male distribution, the numbers should be increased an additional 5%.

t Bilateral inguinal hernia repairs were multiplied times two to account for the total number of individual inguinal herniorrhaphies.

		Sex	c (%)			Age (%)	
Procedure*	Male	Ferr	nale	<15	15- 44	45-64	>6
Inguinal hernia (53.0 and 53.1)	90	10	18	29	23	30	
Femoral hernia (53.2)	30	70	<1	19	29	48	
Umbilical hernia (53.4)	57	33	13	33	36	17	
Incisional hernia (53.51 and 53.61)	35	65	<1	25	35	39	
Other abdominal wall hernia [epigastric, spigelian, etc.] (53.59 and 53.69)	43	57	1	32	40	26	

From a societal standpoint (including WCB's) it is of significance what an individual's 'causal perceptions' are regarding hernia. Rutkow<sup>101</sup> describes many of these from a recent (1997) random survey of 1000 Americans. He notes the following:

"98% of respondents believed hoisting a heavy object could cause hernia
54% felt that coughing could produce a hernia
60% felt that injury could be causative
54% thought obesity could contribute to hernia formation
40% suggested lack of experience was important in its formation
2% felt smoking had an impact on its development

Of interest, 62% understood that individuals could be born with a hernia

Regarding surgical treatment, of those interviewed:

- 42% felt a hospital stay of at least three days was required.
- 9% were aware of it being a day care procedure.

When asked about return to normal activities post operatively:

• 66% felt it took a month or more"

An earlier study<sup>5</sup> suggested:

- 91% of individuals interviewed felt there was no need for activity restriction prior to repair.
- 4% felt the presence of a hernia impacted on the majority of activities of daily living.

# 5.5 Pathophysiology / Etiology

Donahue<sup>34</sup>, in a chapter in the recent textbook HERNIA – 4<sup>th</sup> Edition (1995), describes many theoretical aspects of hernia including its anatomy, its pathophysiology, its diagnosis, its treatment and, of course, its etiology. In each of his reviews he notes that congenital factors are undoubtedly important in its genesis (especially in indirect inguinal hernia development) but that *"Equally important causes that cannot be easily described are related to the wear and tear of living, such as repetitive local trauma, degenerative changes associated with increased abdominal pressure and altered collagen synthesis in middle age".* 

In his discussion of the less common umbilical hernia Donahue<sup>34</sup> concludes "*The emphasis* on congenital factors is not meant to imply that sudden stresses such as abdominal trauma or industrial accidents, or chronic processes, such as multiparity, may not play a role in the sudden appearance of hernia in a patient previously without symptoms. The latter factors are thought to be provocateurs only in the presence of 'fertile ground' – the weak or attenuated transversus-transversalis layer". A more in depth discussion of altered collagen metabolism, malnutrition, smoking, repeated strenuous activity, and iatrogenic factors are available in Reference<sup>34</sup>.

In 1959, Davis<sup>105</sup> produced a case series report on five healthy adult males. His study looked at intracavity pressures (esophagus, stomach, rectum) in those individuals while lifting a series of weights in a number of different positions. His data showed that "there is but little pressure change within either trunk cavity when weights are lifted in the erect posture. They show that there is a considerable increase in pressure when stooping, and that there is a direct relationship between the magnitude of the weight and the height of the pressure induced". He further concluded that "the intraabdominal pressures are largest in the stooping and prone positions, so that hernia and prolapses seem less likely to occur if the positions are avoided when lifting: additionally, of course, bending down to lift a weight is clearly contraindicated in the postoperative management of reparative procedures". Present physiological and surgical thinking dispute may his conclusions 34,60,61,85.

In 1976 Abramson *et al*<sup>97</sup> undertook a community health survey in a neighborhood of western Jerusalem. As part of this cross sectional survey they examined the 'epidemiology' of hernia in that population. Among 1883 men examined, Abramson found 459 men with inguinal herniae. Recognizing the limitations of their investigation they found the following:

The prevalence rate for those aged 25 and over was 18 occurrences /100 men

- the lifetime prevalence was 24 occurrences /100 men
- the prevalence of hernia rose with age
- the prevalence of hernia was significantly higher in those men reporting the presence of varicose veins, symptoms suggestive of prostatism and evidence of hemorrhoids.
- the presence of hernia was low in men in the presence of obesity

• there was no significant increase in those that reported chronic cough, constipation or physical activity at work

Others have looked specifically at 'new' factors thought to possibly relate to hernia development. Liem et al<sup>52</sup> looked at potential risk factors in women in a small study involving six hospitals in the Netherlands. The researchers concluded that total physical activity was not associated with hernia and more notably that a high level of sports activities was associated with less inguinal hernia. Liem at al also found that obesity was protective for hernia development. Other findings that contrast to earlier reports suggested smoking, appendectomy, other abdominal operations and multiple deliveries were not associated with increased risk of hernia development. They did identify two positive risk factors, namely positive family history and constipation.

In a retrospective case control interview study out of Spain<sup>55</sup> looking at risk factors associated with inguinal herniae the authors suggested that the only positive risk factor was level of physical effort.

A more recent cross sectional study performed by Kang *et al*<sup>65</sup> noted that in 1994 there were an estimated 30,791 work related hernias in males reported by US private health care establishments. After their analysis they concluded that although the rate ratios for hernias varied significantly within occupations and industries, the highest rate ratios found were in those industries and occupations involving manual labor. They suggested this lent support for the 'hypothesis' that hernias can be work related.

In a more biomechanical, physiologically oriented study on groin connective tissue characteristics, Pans *et al*<sup>76</sup> used fresh samples of groin tissue harvested from individuals undergoing hernia repair and subjected them to various biomechanical stresses. The authors suggest their findings allow the conclusion that 'presently reported biomechanical alterations seem to be the cause and not the consequence of hernias'. This is therefore in keeping with other authors' thoughts that inherent connective tissue pathology 'probably plays a role in the genesis of groin hernia'.

A paper by Flich *et al*<sup>79</sup>, out of Spain, assessed various suspected 'risk factors' in the development of hernia. They attempted to look at the 'origin' of inguinal hernia in relation to level of physical work activity. They concluded that there was indeed, a positive relationship. They stated in their conclusions that "the results of this study show that physical effort, as a risk factor, is closely related to the appearance of inguinal hernias. A person whose work involves lifting or other strenuous exertion has a higher risk than those whose jobs are less strenuous. This conclusion was reached after taking into account not only the weight lifted, but also the number of years in this activity."

In 1997, Akin *et al*<sup>80</sup> examined 27,408 army service men aged 20 to 22 years old. 3.2% of those examined showed physical evidence of an inguinal hernia. These figures are certainly in keeping with the previous studies that have been mentioned.

Abrahamson<sup>107</sup> has produced a relatively in-depth article on the etiology of both primary and recurrent groin hernias. He makes a number of points which are summarized below:

"The factors that bring about the failure of the fascia transversalis in less than 5% of humans and those that ensure its permanent integrity in the others are the issues that must be addressed when considering the etiology and pathophysiology of groin hernias...the cause of groin hernia is probably multifactorial with one or more factors applying in any particular case."

He then discusses, in detail, many potential elements that enter into multifactorial etiology including:

- the patent processus vaginalis
- defect in the physiologic shutter mechanism. The shutter mechanism protects areas in the groin which are weak in nature. This mechanism is activated when the abdominal muscles contract and can increase in intra abdominal pressure
- passive raise of intra-abdominal pressure with relax abdominal muscle such as in pregnancy. Passive raise of intra-abdominal muscle will not activate the shutter mechanism to protect the weak area in the abdomen
- the integrity of fascia transversalis collagen pathophysiology. Collagen fibers make up the tissue of fascia transversalis and give it its strength. Disturbance in the normal production of collagen, such as among those who have Marfan's syndrome, will create a weaker area in the fascia transversalis
- heredity ... "Heredity also plays a part in development of groin hernias, as evidenced by the high incidence of hernias in several generations of a family above that of the general population. It is not clear whether in these families there is a higher incidence of patient processes vaginalus or a defect in the structure of the fascia transversalis, or both".
- cigarette smoking. It's been shown that smokers have a systemic protease-anti protease imbalance. It is hypothesized that this condition is causing damages to collagen and connective tissue
- general factors. Under this section, Abrahamson notes "The incidence of groin hernia is the same in sedentary workers as in heavy manual laborers, indicating that strenuous physical activity alone does not cause hernias; however it does bring about a rise in the intra-abdominal pressure and so may cause an existing small and unnoticed groin hernia to expand and become more obvious. It may also be the final factor bringing on a hernia in those predisposed to herniation by other, more basic causes".

In 1996, another United Kingdom study by Smith *et al*<sup>49</sup> looked at 129 patients with inguinal hernia. They reviewed the 'issue' of whether hernia could be said to be due to a single muscular strain. They concluded, *"This study confirms that there is seldom any subjective association between a muscle strain and the onset of a* 

groin hernia." They also commented that given the prevalence of herniation in the general population at 4% the 'high incidence of contralatered hernias in our series as a whole (38%) also suggests that constitutional factors are of considerable importance." They suggest some guidelines in assessing whether an 'event' may have 'caused such hernia'.

In an article entitled *"Inguinal Hernia: Medicolegal Implications"*<sup>48</sup> from the United Kingdom, Schofield, a professor of surgery at the University of Manchester undertook a retrospective review of 108 patients who had been referred to him by solicitors for *"examination alleging groin injury at work"*. While there are obvious inadequacies and deficiencies in this review, the author concludes *"It should remain established that, before a case is accepted as traumatic in origin, there is a demonstrated close relationship between a causative event and the development of the hernia".* 

#### 5.6 Non-Inguinal Herniae

It is recognized that this nonsystematic review of the etiology and pathophysiology of herniae formation will have its critics. However, the literature on this does not readily lend itself to such an academic review. The Evidence-based group does, however, feel strongly that reasonable conclusions can still be drawn from the information at hand.

It does appear evident that rarely, if ever, can one single entity be said to be causative of inguinal herniae formation. As discussed, many factors have a role to play. The literature around non-inguinal herniae is even less voluminous when it comes to etiology. Umbilical, ventral, incisional, epigastric, femoral and other less common herniae certainly have their similarities and specific differences when compared to inguinal herniae. Hernia, such as umbilical hernia, may have more of a congenital contribution but in the adult patient it would appear that once again, many factors are necessary for the appearance of the condition.

If one accepts, from a 'compensation' standpoint that inguinal herniae are never <u>solely</u> due to work effort or trauma, then the Evidence-based group feels that the WCB should accept such herniae on an 'aggravation' of a pre-existing condition basis only.

Similarly, the Evidence-based group feels that <u>non-inguinal</u> herniae should be treated by the WCB on the same basis.

# 6.0 RETURN TO ACTIVITY ISSUES

#### 6.1 General Issues

As one can see, since Bassini's historical paper written in 1897<sup>119</sup> on hernia and its repair, there has been much thought and in-depth discussion on the actual etiology of hernia development. Perhaps over the last 20 years or so, these 'thoughts' have been held to higher standards and a more rigorous level of science, as some of the studies quoted above demonstrate.

Many 'older' notions have not withstood scientific scrutiny. For instance, the 1959 article by Davis<sup>105</sup> and his notion that postoperative lifting of weights should be avoided is in direct contrast to the now more prevalent notion that early return to all activities is not harmful. Baker *et al*<sup>61</sup> reiterated this in his 1994 paper suggesting that *"with regards to the duration of convalescence following an inguinal hernia repair, both surgeons and general practitioners are giving advise which is more in line with surgical thinking than it was the case a decade ago. This advice, however, is wrongly influenced by factors which have no effect on the subsequent success of the hernia repair". His group is quite blunt in stating <i>"most doctors are wrongly advising patients on when to return to work following an inguinal hernia repair."* 

Another author, Rider *et al*<sup>60</sup>, after undertaking a retrospective postal survey came to much the same conclusion and states in his 1993 work, *"in conclusion, this study indicates that the time off work following routine inguinal hernia repair is reducing and coming in to line with current surgical thinking. However, spurious factors such as the type of work continue to influence this time interval. Education of GP's and, before operation, of patients may be one method of successfully influencing this".* 

Another recent article from the U.K. looked at current principles and practices in how long patients convalesce after hernia repair. Robertson *et al*<sup>63</sup> felt that the responses to their survey showed that doctors continue to have 'definite' views on how long patients should remain off work. In particular they state, *"moreover, those GP's who advise relatively long periods of rest from sedentary work and also those that advise prolonged restraint from light or heavy work."* Thus, some practitioners appear generally conservative in their advice, while others tend to be more 'radical'. The authors further comment on the wide variation in practice and that *"previous studies suggest that an earlier return to work has no adverse consequences.... The degree of adherence to what has shown to be out dated dogma at first appears extraordinary..."*.

In 1994 Shulman<sup>85</sup> writes that post hernia repair "... immediate return to full activity as soon as soreness permits has not increased recurrences. Several large studies in the United States, which have undertaken almost a quarter of a million operations, confirm this."

He furthers this view and states: "patient motivation is the driving factor in the decision to return-to-work and that depends on the confidence in their repair. This, in turn depends largely on what they have been told by the attending surgeon or physician. Repeated emphasis that what they do physically will not effect the strength of their repair reassures patients that early return to work is safe and justified... elimination of such iatrogenically induced anxiety can go far to reduce unnecessary time off work, thereby resulting in substantial economic savings."

In 1992, a former Professor and Chairman, Department of Surgery at the California College of Medicine, Bellis<sup>83</sup> writes about his experiences after undertaking 27,267 inguinal hernia repairs over his career. His article advocates a "post operative regime of immediate post operative ambulation and unrestricted activity... return-to-work requiring heavy lifting the same day reduces tension on the mesh, increases the strength of the incision, prevents complications and minimizes pain."

A recent paper out of Denmark<sup>84</sup> undertook a prospective, descriptive, consecutive questionnaire case series on 100 patients who were treated for inguinal hernia. The main outcome measure in this 1999 study was 'duration of absence from work or main recreational activity'. Prior to surgery the patients were advised to resume all normal duties the day after operation but to postpone heavy physical work (i.e.: furniture movers) or energetic sporting activities for three weeks. Their survey results suggested 64 patients did not follow their recommendation because of pain and/or advice from the general practitioner. The overall median number of days absent from work was six. This study once again brings to light the importance of setting expectations based on evidence already within the literature. It also suggests again that education of health professionals as well as patients is necessary. This is in line with the thinking of Ross<sup>114</sup> as well as that of Semmence and Kynch<sup>113</sup>.

There are innumerable papers on the subject of what constitutes 'appropriate' post operative convalescence. A few of those papers have been described above to give the reader a sense of what much of the literature is saying or has said on this subject. Much of it seems to be of the 'opinion' variety, which (as any textbook or article on evidence based medicine will tell the reader) is the lowest quality of evidence. Such 'evidence' should encourage decision makers to search for higher quality information prior to making any significant decisions. In keeping with this theme, section 6.2 follows and outlines some of the issues at hand.

#### 6.2 **Post Operative Convalescence – Data from the Literature**

It is evident in the medical and surgical literature that what is documented and studied in those journals does not always translate quickly or easily in to the 'real' world. This holds true for many aspects of medicine in general. However, this portion of the paper will attempt to answer the question, *"What does the literature say about post hernia repair convalescence?"*. i.e.: What advice should practitioners be giving patients about their post op recovery, including return to full activities and work?

To this end, an extensive review of 140 articles relating to hernia and its post operative natural history were analyzed with a view to establishing a database of postoperative time courses. All articles were manually searched for data on this subject. All articles were cross-referenced and other articles presented in Appendix B, where appropriate, were obtained. All days quoted refer to days to return-to-work (RTW) or, if noted, return to activities of daily living (RADL). Where stated in the article, it was noted if the days were mean, median or ranges. Similar data was then extracted (i.e. means or medians) in conjunction with the number of patients in the study and are seen in Appendix C (tabular) and Appendices D-G (graphical).

It is also evident that most of the research on surgical repair of hernia contrasts various parameters of open (O) repair and laparoscopic (L) hernia repairs. These are separately noted in Appendices C-H.

A recent 'Cochrane Collaboration' review<sup>148</sup> (Appendix I) on hernia repairs will be discussed separately in section 7.0. Because of its international reputation as, perhaps THE authoritative source of evidence based reviews, the Evidence-based group feels this paper (recently updated, November 2001) warrants special attention.

Appendix C is a compilation / collation of all papers retrieved that describe studies looking at time to return-to-work (RTW) or time to return to activities of daily living (RADL) after 'open or 'laparoscopic' hernia repair. The accompanying table and graph outline the numbers of patients involved in each trial, their 'mean' or median RTW or RADL time (in days, where stated) and a running total of the aggregate numbers of patients.

The final 'figures' invite further comment. As one can see, both open and laparoscopic groups suggest post operative return to work (RTW) or return to activities of daily living (RADL) takes place in the majority of patients in, approximately, under 30 days. We feel this is a conservative estimate of what the literature reflects.

Further, (and we feel this is quite important to note since it is to be expected that increasing numbers of hernia repairs are undertaken via the laparoscopic route in B.C.) it is evident that the minimally invasive or laparoscopic route of hernia repair allows most patients to RTW / RADL in under or about 14 days. Combining both groups of data from each arm of data, open and laparoscopic, retrieved (Appendix C) suggests a <u>mean</u>, combined RTW /RADL of approximately 19 days (Table 6.2.1) and a <u>median</u> RTW/RADL time of approximately 14 days (Table 6.2.2).

Table 6.2.1						
	<u>Mean Data (days)</u>					
Laparoscopy <u>Group</u>	<u>#Patients</u>	<u>Open</u> <u>Group</u>	<u>#Patients</u>			
11.7 days	3965	27.2 days	3643			
Mean (average) RTW or RADL for all groups combined = <b>19.2 days (7734 patients)</b>						

Table 6.2.2						
	<u>Median Data (days)</u>					
Laparoscopy <u>Group</u>	#Patients	<u>Open</u> <u>Group</u>	#Patients			
14.0 days	7482	8.0 days	4885			
Median RTW / RADL for all groups combined = 14 days (12367 patients)						

While the specifics of the above data calculations may be open to academic debate, it appears clear that the WCB's present policy of allowing close to 42 days for post operative convalescence is not supported by the above data.

The reader is encouraged to review Section 7.0 on the Cochrane Collaboration review (2001) that has published data on this subject as well, which should be viewed as an authoritative and independent review of this same issue.

#### 6.3 Early Return to Work and the Risk of Recurrent Hernia

The rate of recurrence after primary hernia surgery varies from 0% to 30%<sup>188–200</sup>. In a tissue-based tension repair, 50% of recurrences do not appear until more than 5 years post-operative. In contrast, in a prosthetic-based hernia repair (either open or laparoscopically done), the majority of the recurrences usually occur within the first 3 years<sup>190</sup>.

Various factors have been identified as associated with hernia recurrence. These factors include:

- the type of operation (open or laparoscopic; prosthetic or tissue based),
- duration of follow-up of the study,
- surgeon's expertise (surgical error),
- large primary hernia size ( $\geq$  5 cm),
- having chronic obstructive pulmonary disease,
- post-operative complications such as inguinal haematoma,
- age (older patient is more likely to relapse),
- smoker,
- history of previous abdominal surgery and
- alcohol consumption<sup>201-212</sup>.

Searches on published literature via PubMed failed to identify any study looking specifically into the association between early return to work and the risk of hernia relapse. One study showed a negative relationship between physical activity and hernia relapse<sup>212</sup>. There were twice as many patients who did not relapse and did physical activities compared to those who relapse and did physical activities during 34 months follow-up. Based on this study alone, the association between physical activities and hernia recurrence is still inconclusive since this study was a retrospective, observational in nature and failed to take into account other factors that may affect hernia relapse. Another and methodologically better study<sup>206</sup> showed that the employment status of the patients did not affect hernia recurrence.

#### 6.4 Time Frame of Recurrent Hernia

RS & CM Policy item # 15.51 on hernia reopenings and recurrences provides 18 months as the cut off point for automatic re-opening of previously accepted hernia claims.

Beside the expert statement above<sup>190</sup>, anecdotal evidence shows that about 64% of hernia recurrences occurred in the 1<sup>st</sup> year after hernia repair and about 90% occurred in 2 year after hernia repair<sup>188, 205</sup>.

On the issue of recurrent hernia, Saskatchewan<sup>218</sup> and Alberta<sup>219</sup> Worker's Compensation Boards provide 1 year as the cut off point for automatic re-opening of previously accepted hernia claims. Thus, presently there is no evidence in the literature to dispute RS & CM Policy item #15.51 regarding 18 months as the cut off point to automatically re-open previously accepted hernia claims in the event of recurrent hernia.

# 7.0 COCHRANE LIBRARY DOCUMENT

Appendix I gives an in depth background of the United Kingdom based group called the Cochrane Collaboration. This group, now an international effort (15 countries, including Canada) has, as part of its mandate, a system to undertake *"systematic reviews of health care intervention"*. These reviews are undertaken using only strict, evidence based, scientifically sound principles.

To this end, a November 2001 update in the Cochrane Library, "Laparoscopic techniques versus open techniques for inguinal hernia repair" (Webb *et al*<sup>148</sup>) was felt to be a necessary part of this document, requiring special mention.

This Cochrane review, whose objectives were stated as "... to compare minimal access laparoscopic mesh techniques with open techniques for the repair of inguinal hernia" undertook a world wide, systematic literature review on this topic. While their purpose was not entirely consistent with our Evidence-based group's questions on the same topic, the Cochrane review did collect a significant amount of data. Of significance to WCB is the data the Cochrane group collected on return to work / return to normal activities / time off work. They, like our group, extracted this data, in days, from the various scientific papers. The spreadsheet outlining this data is attached in Appendix H. The results, for our purposes, are summarized below in Table 7.1.1 and Table 7.1.2.

Table 7.1.1           Post operative convalescence time in days						
-	- Mean data from Cochrane study					
Laparoscopy	<u> </u>	<u>Open</u>				
<u>Group</u>	<u>#Patients</u>	<u>Group</u>	<u>#Patients</u>			
13.5 days	620	20.4 days	900			
	020	20.4 day3				
<u>Mean (average)</u> RTW or RADL for all groups combined = <b>17.6 days (1520 patients)</b>						

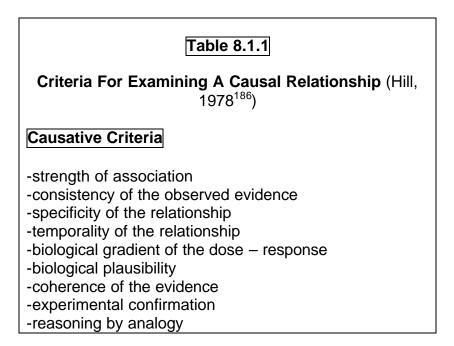
Table 7.1.2Post operative convalescence time in days						
-	- Median data from Cochrane study					
Laparoscopy <u>Group</u>	#Patients	<u>Open</u> <u>Group</u>	<u>#Patients</u>			
14.0 days	1106	21.0 days	1123			
Median RTW or RADL for all groups combined = 15.0 days (2229 patients)						

You will note in Appendix H that other RTW / RADL values were collected (e.g. range). However, because the majority of these were classified as 'unclear', our Evidence-based group has opted not to include these figures in a separate table, but will leave the figures available to the reader for their own interpretation.

# 8.0 DISCUSSION / CONCLUSION

#### 8.1 Etiology – policy consideration

The literature review on the etiology of abdominal wall hernia does not give a clear cut answer to the issue of whether physical stresses or events(s) can be said to be causative of these types of hernia. From an academic standpoint, Hill (1978<sup>186</sup>) had set out 9 criteria (Table 8.1.1) for examining a causal relationship. However, it is evident that few of these criteria are met and or even addressed by the literature reviewed.



With this in mind, the Evidence-based Practice Group feels that an overall 'judgement' needs to be made in this regard. The Evidence-based group feels that the evidence suggests that physical effort can be a significant factor in the ultimate appearance and symptomatic development of an abdominal wall hernia. It is also evident that physical effort is, not in itself, enough to 'cause' a hernia. All hernia require multiple factors to come into play – the literature suggests that heredity (genetic pre-disposition), co-morbid factors (diabetes, poor nutritional status, intra-abdominal pathology causing chronic raised intra-abdominal pressure, prior abdominal wall incisions and other factors), or what smoking and a myriad of other, perhaps less important factors, are necessary for hernia to develop.

Certainly, putting such 'judgement' into practice within a compensation setting, is difficult. In any one particular case many risk factors may be present. It is of interest to note that a number of United Kingdom studies and reviews comment on this particular æpect of hernia development. It appears that many of these authors have similar thoughts in judging how these herniae may or may not be related to employment. G.D. Smith<sup>49</sup> suggests the following criteria be addressed in deciding on the 'compensability' of a claim:

- there must be evidence of a reported 'incident' i.e.: physical effort
- groin pain at the time of the reported physical effort / incident
- diagnosis of an inguinal hernia by an M.D., preferably within 3 days of the 'incident' and certainly within 30 days.
- no history of prior inguinal hernia

One notes that at present, Section 15.50 of the Rehabilitation Services and Claims Manual already contains these essential elements within it. Hence, the Evidence Based Group concludes that the present wording around the entitlement or initial adjudication of abdominal wall hernia is consistent with the current surgical and epidemiological literature on groin hernia.

It is of interest to note that this whole subject of hernia and disability and its compensability is not a new subject. Even back in 1948, Watson<sup>110</sup> noted in the chapter on 'Industrial hernia' that

"Instead of being based on anatomical facts, the status of the hernia patient has been the subject of much social legislation. The problem and its solution represents a compromise between medical facts and public policy."

#### 8.2 **Post Operative Time Off Work – policy consideration.**

The data, as collected by both the Evidence-based group and the Cochrane study appears clear in one regard. The WCB's present 42 day 'limit' in policy 15.50 is not in keeping with the current medical / surgical literature. The WCB should consider changing that policy to reflect the world literature.

Options include making no mention of an exact number of post operative days' wage loss that the WCB would pay for or alternately, choosing a number from the above data that reflects both the surgical literature and the present social policies. If a specific 'number' of days is to be included in any policy change the WCB needs to decide whether this should be an average (mean), median or another statistical entity consistent with the data.

# 8.3 Other Policy Considerations

For the reasons described in section 5.3, it is felt that the existing WCB policy on herniae should be modified and expanded such that;

i) Non-inguinal herniae may be acceptable as 'compensable' based on criteria similar to that of inguinal herniae.

ii) All 'acceptable' herniae should be accepted by the WCB on the basis of an 'aggravation' of a pre-existing condition.

# 8.4 Recurrent Herniae

The review did not provide any evidence to change the current RS & CM policy item # 15.51 on automatic re-opening of previously accepted hernia claims in the event of hernia recurrence within 18 months of initial hernia repair.

All other medical aspects of 15.51 are, in the opinion of the Evidence-based group, reasonable and are not contradicted by the current surgical literature.

# 9.0 FINANCIAL IMPLICATIONS OF PROPOSED CHANGES TO POLICY 15.50

Data noted below was downloaded from WCB Enterprise Datawarehouse on August 28, 2002, WCB DB2 Mainframe database (MPDET and MDINV tables; online and MSP billings) on September 25, 2002 and some were provided by K. Mason and P. Sohi.

The average number of days wage loss paid on each of the 379 annually accepted hernia claims is 43. At present, the data does not allow us to say what percentage of these days wage loss were pre or postoperative. However, from a medical standpoint, one can assume that the vast majority ( $\pm$  90%) of all time loss would be postoperative.

Both online and MSP billings suggests 255 hernia repairs are undertaken each year. As noted earlier in section 7.0, this 'low' surgical rate begs the question as to how 'valid' the data really is. From a medical/surgical standpoint it would be expected that the vast majority of patients diagnosed with a hernia would ultimately come to have a surgical repair undertaken. WCB's statistics suggest only a 68% surgical rate. Despite these concerns with the data, the financial analysis outlined below will use this data, hence all estimates should be considered to be very conservative.

If there are 255 surgeries per year and 90% of all the time loss is postoperative;

255 surgeries x 43 days total time loss x 90% postoperative time loss portion

= 9869 postoperative time loss days in total per year (this equals 38.7 calendar days per claim)

If one then suggests (as the literature does) that a postoperative recovery (return to work/ return to normal activities) of, say, 15 days is more appropriate, then there would be a significant financial savings of:

255 surgeries per year x 15 days postoperative time loss

= 3825 post operative days time loss

... 9869 days - 3825 days = 6044 days time loss savings per year

 6044 days	x \$100 wage	= \$604,400 per year
time loss	loss per day on average	savings

Obviously the above does not take into account the 'human' costs savings i.e.: injured workers can safely return to their normal activities 23.7 days (38.7-15 days) earlier than past experience and practice has dictated.

Also of note is the fact that from 1987-2001 20 claims received a pension and the average LTD award / reserve was \$154,000. It is reasonable to conclude that an earlier

return to normal activities may well decrease long-term postoperative problems which the occasional worker experiences. As a consequence, one could anticipate a decrease in LTD costs for such hernia claims.

#### Acknowledgements

The Worker's Compensation Board requested expert clinical input from the Section of General Surgery, B.C. Medical Association. Their comments have been extremely valuable and their contributions are appreciated. However, it should be noted that their participation does not imply endorsement, and the WCB of B.C. takes full responsibility for the contents of this paper.

# **APPENDIX A**

# ETIOLOGY / PATHOPHYSIOLOGY / EPIDEMIOLOGY OF HERNIA

#### **Bibliography**

- 215 ... Worker's Compensation Board of B.C. 2001 Statistics. Publications and Videos. Worker's Compensation Board 2002. Vancouver. BC
- 97 Abramson JH, Gofin J, Hopp C, Makler A, Epstein LM. The epidemiology of inguinal hernia. A survey in western Jerusalem. J Epidemiol Community Health. 1978 Mar;32(1):59-67.
- 107 Abramson J. Etiology and pathophysiology of primary and recurrent groin hernia formation. Surg Clin North Am. 1998 Dec;78(6):953-72, vi.
- 66 Avisse C, Delattre JF, Flament JB. The inguinofemoral area from a laparoscopic standpoint. History, anatomy, and surgical applications. Surg Clin North Am. 2000 Feb;80(1):35-48.
- 119 Bassini E. Ueber die behandlung des lesitenbruches. Archiv fur klinische chirurgie. 1890;40:429-476.
- 211 Bay-Nielsen M, Nordin P, Nillson E et al. Operative findings in recurrent hernia after a Lichtenstein procedure. American Journal of Surgery. Aug 2001; 182(2): 134-136.
- 192 Bendavid R. Complications of groin hernia surgery. Surg Clin North Am. 1998 Dec;78(6); 1090-1103.
- 199 Berndsen F, Peterson U, Montgomery A. Endoscopic repair of bilateral inguinal hernias short and late outcome. Hernia. Dec 2001; %(4): 192-195.
- 197 Birth M, Friedman RL, Melullis M, Weiser HF. Laparoscopic transabdominal preperitoneal hernioplasty: results of 1000 consecutive cases. Journal of Laparoendoscopic Surgery. Oct 1996;6(5):293-300.
- 198 Buononato M, Pittiruti M, Maria G et al. Tension free hernia repair in "one day surgery". Experience of 1091 cases. Hepatogastroenterology. May-Jun 2002;49(45): 715-718.
- 55 Carbonell JF, Sanchez JL, Peris RT, Ivorra JC, Del Bano MJ, Sanchez CS, Arraez JI, Greus PC. Risk factors associated with inguinal hernias: a case control study. Eur J Surg. 1993 Sep;159(9):481-6.
- 51 Christensen J, Miftakhov R. Hiatus hernia: a review of evidence for its origin in esophageal longitudinal muscle dysfunction. Am J Med. 2000 Mar 6;108 Suppl 4a:3S-7S.
- 96 Conner WT, Peacock EE Jr. Some studies on the etiology of inguinal hernia. Am J Surg. 1973 Dec;126(6):732-5.
- 68 Crawford DL, Phillips EH. Laparoscopic repair and groin hernia surgery. Surgical Clinics of North America. Dec 1998;78(6): 1048-1059.
- 105 Davis P. The causation of hernia by weight/lifting. Lancet 1959;2():155-157
- 47 Damschenn DD, Landercasper J, Cogbill TH, Stolee RT. Acute traumatic abdominal hernia. A case report. J Trauma. 1994 Feb;36(2):273-6.
- Donahue PE. Theoretic Aspects of Hernia. Hernia (4<sup>th</sup> ed). 1995;():73-82.

### Appendix A – Etiology/Pathophysiology/Epidemiology of Hernia (Cont'd)

- 216 Ferner H, Staubesand J, Hild WJ (eds). Sobota Atlas of Human Anatomy. 10<sup>th</sup> English edition. 1983. Urban & Schwarzenberg. Munich, Baltimore.
- 79 Flich J, Alfonso JL, Delgado F, Prado MJ, Cortina P. Inguinal hernia and certain risk factors. Eur J Epidemiol. 1992 Mar;8(2):277-82.
- 108 Ganchi PA, Orgill DP. Autopenetrating hernia: a novel form of traumatic abdominal wall hernia-case report and review of the literature. Journal of Trauma. 1996 Dec;41(6):1064-1066.
- 6 Go PM. Overview of randomized trials in laparoscopic inguinal hernia repair. Semin Laparosc Surg. 1998 Dec;5(4):238-41.
- 200 Haapaniemi S, Nilsson E. Recurrence and pain three years after groin hernia repair. Validation of postal questionnaire and selective physical examination as a method of follow-up. European Journal of Surgery. 2002; 168(1): 22-28.
- 208 Haapaniemi S, Gunnarson U, Nordin P et al. Reoperation after recurrent groin hernia repair. Annals of Surgery. 2001 Jul; 234(1):122-126.
- 205 Hay JM, Boudet MJ, Fingerhut A et al. Shouldice inguinal hernia repair in the male adult: the gold standard ? A multicenter controlled trial in 1578 patients. Annals of Surgery. Dec 1995; 222(6): 719-727.
- 50 Kahn AM, Hamlin JA, Thompson JE. The etiology of the adult indirect inguinal hernia: revisited. Am Surg. 1997 Nov;63(11):967-9.
- 65 Kang SK, Burnett CA, Freund E, Sestito J. Hernia: is it a work-related condition? Am J Ind Med. 1999 Dec;36(6):638-44.
- 77 Krahenbuhl L, Schafer M, Feodorovici MA, Buchler MW. Laparoscopic hernia surgery: an overview. Dig Surg. 1998;15(2):158-66.
- 191 Kumar A, Doran J, Batt ME et al. Results of inguinal canal repair in athletes with sports hernia. Journal of Royal College of Surgeon. Edinburgh. Jun 2002;47(3):561-565.
- 193 Kurzer M, Belsham PA. Kark AE. The Lichtenstein repair. Surg Clin North Am. 1998 Dec;78(6); 1026-1035.
- 204 Kux M, Fuchsjager N, Schemper M. Shouldice is superior to Bassini inguinal herniorrhaphy. American Journal of Surgery. July 1994; 168(1): 15-18.
- 202 Leibl BJ, Daubler P, Schmedt CG, Kraft K, Bittner R. Long-term results of a randomized clinical trial between laparoscopic hernioplasty and Shouldice repair. British Journal of Surgery. 2000; 87:780-783.
- 203 Leibl BJ, Schmedt CG, Ülrich M, Kraft K, Bittner R. Laparoscopic hernia repair the facts, but no fashion. Langenbeck's Archive of Surgery. 1999; 384: 302-311.
- 100 Lichtenstein IL, Shulman AG, Amid PK. The cause, prevention and treatment of recurrent. Surg Clin North Am. 1993 Jun;73(3):529-44.
- 112 Lichtenstein IL, Shore JM. Exploding the myths of hernia repair. American Journal of Surgery. 1976 Sept;132(3):307-315.
- 52 Liem MS, van der Graaf Y, Zwart RC, Geurts I, van Vroonhoven TJ. Risk factors for inguinal hernia in women: a case-control study. The Coala Trial Group. Am J Epidemiol. 1997 Nov 1;146(9):721-6.

### Appendix A – Etiology/Pathophysiology/Epidemiology of Hernia (Cont'd)

- 207 Lowham AS, Filipi CJ, Fitzgibbons RJ Jr et al. Mechanisms of hernia recurrence after preperitoneal mesh repair: traditional and laparoscopic. Annals of Surgery.1997 Apr;225(4):422-431.
- 86 Melis P, van der Drift DG, Sybrandy R, Go PM. High recurrence rate 12 years after primary inguinal hernia repair. Eur J Surg. 2000 Apr;166(4):313-4.
- 62 Memon MA, Rice D, Donohue JH. Laparoscopic herniorrhaphy. J Am Coll Surg. 1997 Mar;184(3):325-35. Review. No abstract available.
- 6 Miltenburg DM, Nuchtern JG, Jaksic T, Kozinetz CA, Brandt ML. Meta-analysis of the risk of metachronous hernia in infants and children. Am J Surg. 1997 Dec;174(6):741-4.
- 99 Nyhus LM, Condon RE. Hernia. 4th ed. J.B. Lippincott. Philadelphia 1995.
- 18 O'Riordain DS, Kelly P, Horgan PG, Keane FB, Tanner WA. A randomised controlled trial of extraperitoneal bupivacaine analgesia in laparoscopic hernia repair. Am J Surg. 1998 Sep;176(3):254-7.
- 209 O'Riordain DS, Kingsnorth AN. Audit of patient outcomes after herniorrhaphy. Surg Clin North Am. 1998 Dec;78(6); 1130-1137.
- 76 Pans A, Pierard GE, Albert A, Desaive C. Adult groin hernias: new insight into their biomechanical characteristics. Eur J Clin Invest. 1997 Oct;27(10):863-8.
- 195 Paajanen H. Lichtenstein inguinal herniorrhaphy under local infiltration anaesthesia as rapid outpatient procedure. Ann Chir Gynaecol. Suppl 2001;215:51-54.
- 93 Peacock EE, Madden JW. Studies on the Biology and Treatment of Recurrent Inguinal Hernia:II. Morphological Changes. Ann Surg. 1974 May;179(5):567-71.
- 188 Robbins AW, Rutkow IM. Mesh plug repair and groin hernia surgery. Surg Clin North Am. 1998 Dec;78(6); 1008-1119.
- 45 Rogers FB, Leavitt BJ, Jensen PE. Traumatic transdiaphragmatic intercostal hernia secondary to coughing: case report and review of the literature. J Trauma. 1996 Nov;41(5):902-3.
- 20 Rutkow IM, Robbins AW. Demographic, Classificatory, And Socioeconomic Aspects of Hernia Repair in the United States. Surg. Clinics of North Am. Vol.73(3);June 1993:413-426.
- 101 Rutkow IM. Epidemiologic, Economic, and Sociologic Aspects of Hernia Surgery in the United States in the 1990s. Surg Clin North Am. 1998 Dec;78(6);941-51, vvi.
- 189 Rutkow IM, Robbins AW. Classification systems and groin hernias. Surg Clin North Am. 1998 Dec;78(6); 1118-1125.
- 53 Sahdev P, Garramone RR Jr, Desani B, Ferris V, Welch JP. Traumatic abdominal hernia: report of three cases and review of the literature. Am J Emerg Med. 1992 May;10(3):237-41.
- 95 Sayad P, Hallak A, Ferzli G. Laparoscopic herniorrhaphy: review of complications and recurrence. Journal of Laparoendoscopic and advanced surgical techniques. 1998;8(1):3-10.

### Appendix A – Etiology/Pathophysiology/Epidemiology of Hernia (Cont'd)

- 48 Schofield PF. Inguinal hernia: medicolegal implications. Ann R Coll Surg Engl. 2000 Mar; 82(2):109-10.
- 164 Schrenk P, Bettelheim P, Woisetschl, R, Rieger R, Wayand WU. Metabolic responses after laparoscopic or open hernia repair. Surgical Endoscopy. 1996 Jun;10(6):628-32.
- 166 Schumpelick V, Treutner KH, Arit G. Inguinal hernia repair in adults. Lancet. 1994 Aug 6;344(8919):375-9.
- 187 Schumpelick V. Does every hernia demand a mesh repair? A critical review. Hernia. 2001 Mar;5(1):5-8.
- 5 Schwartz SI, Shires GT, Spencer FC, Daly JM, Fischer JE, Galloway AC (eds). Principles of Surgery (7<sup>th</sup> ed.) 1999. McGrawHill. New York.
- 121 Seid AS, Deutsch H, Jacobson A. Laparoscopic herniorrhaphy. Surgical Laparoscopic and Endoscopy. 1992 March;2(1):59-60.
- 196 Shulma AG, Amid PK, Lichtenstein IL. The safety of mesh repair for primary inguinal hernias: results of 3019 operations from five diverse surgical sources. Am Surg. Apr 1992;58(4):255-257.
- 49 Smith GD, Crosby DL, Lewis PA. Inguinal hernia and a single strenuous event. Ann R Coll Surg Engl. 1996 Jul;78(4):367-8.
- 201 Solorzano CC, Minter RM, Childers CC, Kilkenny JW. Prospective evaluation of the giant prosthetic reinforcement of the visceral sac for recurrent and complex bilateral inguinal hernias. American Journal of Surgery. 199;177:19-22.
- 206 Sorensen LT, Friis E, Jorgensen T et al. Smoking is a risk factor for recurrence of groin hernia. World Journal of Surgery. 2002; 26: 397-400.
- 190 Swanstrom LL. Laparoscopic herniorrhaphy. Surg Clin North Am. 1998 Dec;78(6); 484-491.
- 54 Vasquez JC, Halasz NA, Chu P. Traumatic abdominal wall hernia caused by persistent cough. South Med J. 1999 Sep;92(9):907-8.
- 212 Vo Huu Le J, Buffler A, Rohr S et al. Long-term recurrence after laparoscopic surgery of inguinal hernias. Hernia. 2001; 5: 88-91.
- 210 Vrijland WW, van den Tol MP, Luijendijk RW et al. Randomized clinical trial of non-mesh versus mesh repair of primary inguinal hernia. British Journal of Surgery. 2002; 89: 293-297.
- 194 Wantz GE. Giant prosthetic reinforcement of the visceral sac. The Stoppa groin hernia repair. Surg Clin North Am. 1998 Dec;78(6); 1076-1082.
- 81 Wexler MJ. The repair of inguinal hernia: 110 years after Bassini. Can J Surg. 1997 Jun;40(3):186-91.
- 168 Welsh DR. Hernias. WCB 1996 August.
- 110 Watson LF. Hernia. Anatomy, Etiology, Symptoms, Diagnosis, Differential Diagnosis, Prognosis, and Treatment. The C.V. Mosby Company. 1948.

# **APPENDIX B**

# **RETURN TO ACTIVITY / POST OPERATIVE CONVALESCENCE**

# **Bibliography**

- 94 ...Editorial. British hernias. The Lancet 1985 May 11:1(8437);1080-1081.
- 30 Aitola P, Airo I, Matikainen M. Laparoscopic versus open preperitoneal inguinal hernia repair: a prospective randomized trial. Ann Chir Gynaecol. 1998;87(1):22-5.
- Akin ML, Batkin A, Nogan A. Prevalence of Inguinal Hernia in Otherwise Healthy Males of 20 to 22 years of age. JR Army Med Corps. 1997;143:101-102.
- 174 Ambach R, Weiss W, Sexton JL, Russo A. Back to work more quickly after an inguinal hernia repair. Military Medicine. 2000;165(10):747-750.
- 61 Baker DM, Rider MA, Fawcett AN. When to return to work following a routine inguinal hernia repair: are doctors giving the correct advice? J R Coll Surg Edinb. 1994 Feb;39(1):31-3.
- 116 Barkun JS, Wexler MJ, Hinchey EJ, Thibeault D, Meakins JL. Laparoscopic versus open inguinal herniorrhaphy: Preliminary results of a randomized controlled trial. Surg 1995 Oct;118(4):703-9; discussion 70.
- 103 Barkun JS, Keyser EF, Wexler MJ, Fried GM, Hinchey EJ, Fernandez M, Meakins JL. Short-Term Outcomes in Open vs. Laparoscopic Herniorrhaphy: Confounding Impact of Worker's Compensation on Convalescence. J Gastrointest Surg. 1999;3:575-582.
- 33 Barth RJ Jr, Burchard KW, Tosteson A, Sutton JE Jr, Colacchio TA, Henriques HF, Howard R, Steadman S. Short-term outcome after mesh or shouldice herniorrhaphy: a randomized, prospective study. Surgery 1998 Feb;123(2):121-6.
- 90 Barwell NJ. Recurrence and early activity after groin hernia repair. Lancet. 1981 Oct 31;2(8253):985.
- 38 Beets GL, Oosterhuis KJ, Go PM, Baeten CG, Kootstra G. Longterm followup (12-15 years) of a randomized controlled trial comparing Bassini-Stetten, Shouldice, and high ligation with narrowing of the internal ring for primary inguinal hernia repair. J Am Coll Surg. 1998 Mar;186(3):372-3.
- 14 Beets GL, Dirksen CD, Go PM, Geisler FE, Baeten CG, Kootstra G. Open or Laparoscopic preperitoneal mesh repair for recurrent inguinal hernia? A randomized controlled trial. Surg Endosc. 1999 Apr;13(4):323.7.
- 83 Bellis CJ. Immediate return to unrestricted work after inguinal herniorrhaphy. Personal experiences with 27,267 cases, local anesthesia, and mesh. Int Surg. 1992 Jul-Sep;77(3):167-9.
- 75 Bendavid R. The Shouldice technique: a canon in hernia repair. Can J Surg. 1997 Jun;40(3):199-205, 207.
- 118 Benoit J, Champault G, Lauroy J, Rizk N, Boutelier P. Traitement laparoscopique des hernies de l'aine Evaluation de la douleur postoperatoire. Chirurgie. 1994-1995;120:455-459.

- 214 Bessell JR, Baxter P, Riddell P et al. A randomized controlled trial of laparoscopic extraperitoneal hernia repair as a day surgical procedure. Surgical Endoscopy. 1996;10:495-500
- 89 Bourke JB, Lear PA, Taylor M. Effect of early return to work after elective repair of inguinal hernia clinical and financial consequences at one year and three years. Lancet. 1981 Sep 19;2(8247):623-5.
- 104 Brooks DC. A Prospective Comparison of Laparoscopic and Tension-Free Open Herniorrhaphy. ARCH Surg/Vol 129. 1994 Apr;129(4):361-6.
- 13 Callesen T, Bech K, Andersen J, Nielsen R, Roikjaer O, Kehlet H. Pain after primary inguinal herniorrhaphy: influence of surgical technique. J Am Coll Surg. 1999 Apr;188(4):355-9.
- 84 Callesen T, Klarskov B, Bech K, Kehlet H. Short convalescence after inguinal herniorrhaphy with standardized recommendations: duration and reasons for delayed return to work. Eur J Surg. 1999 Mar;165(3):236-41.
- 36 Champault GG, Rizk N, Catheline JM, Turner R, Boutelier P. Inguinal hernia repair: totally preperitoneal laparoscopic approach versus Stoppa operation: randomized trial of 100 cases., Surg Laparosc Endosc. 1997 Dec;7(6):445-50.
- 120 Champault G, Benoit J, Lauroy J, Rizk N, Boutelier P. Inguinal hernias in adults. Chirurgie laparoscopic versus Shouldice operations. Chirurgie 1994;48(11):1003-8.
- 130 Chan AC, Lee TW, NG KW, Chung SC, Li AK. Early results of laparoscopic intraperitoneal only mesh repair for inguinal hernia. Br J Surg. 1994; Vol. 81:1761-1762.
- 58 Chari R, Chari V, Eisenstat M, Chung R. A case controlled study of laparoscopic incisional hernia repair. Surg Endosc. 2000 Feb;14(2):117-9.
- 57 Chung RS, Rowland DY. Meta-analyses of randomized controlled trials of laparoscopic vs conventional inguinal hernia repairs. Surg Endosc. 1999 Jul;13(7):689-94.
- 148 Cochrane Collaboration Document. Webb K, *et al.* Site. Laparoscopic techniques vs open techniques for inguinal hernia repair. Cochrane Collaboration Web Site. Updated Nov 2001.
- 215 The Cochrane Library. Available at: <u>http://www.update-software.com/cochrane/</u> accessed on November 12, 2002.
- 70 Collaboration EH. Laparoscopic compared with open methods of groin hernia repair: systematic review of randomised controlled trials. Br J Surg. 2000 Jul;87(7):860-7.
- 71 Collaboration EH. Mesh compared with non-mesh methods of open groin hernia repair: systematic review of randomised controlled trials. Br J Surg. 2000 Jul;87(7):854-9.
- 134 Cornell RB, Kerlakian GM. Early Complications and Outcomes of the Current Technique of Transperitoneal Laparoscopic Herniorrhaphy and a Comparison to the Traditional Open Approach. Am J Surg. 1994 Sept;Vol.168.
- 68 Crawford DL, Phillips EH. Laparoscopic repair and groin hernia surgery. Surg Clin North Am. 1998 Dec;78(6):1047-62.

- 140 Damamme A, Samama G, D'Alche-Gautier, Chanavel N, Brefort JL, Le Roux Y. Medico-economic evaluation of treatment of inguinal hernia: Shouldice vs laparoscopic. Chirurgie 1998;52(1):11-6.
- 141 Danielsson, P, Isacson S, Hansen MV. Randomised Study of Lichtenstein Compared with Shouldice Inguinal Hernia Repair by Surgeons in Training. Scandinavian University Press. ISSN;1999:1102-4151.
- 88 Dirksen CD, Ament A. Cost Effectiveness of Open Versus Laparoscopic Repair for Primary Inguinal Hernia. Int J Technol Assess Health Care. 1998; 14():472-483.
- 21 Dirksen CD, Beets GL, Go PM, Geisler FE, Baeten CG, Kootstra G. Bassini repair compared with laparoscopic repair for primary inguinal hernia: a randomised controlled trial. Eur J Surg. 1998 Jun;164(6):439-47.
- 98 Felix EL, Michas CA, Gonzalez MH Jr., Laparoscopic hernioplasty: why does it work? Surg Endosc. 1997 Jan;11(1):36-41.
- 106 Felix EL, Michas CA, McKnight RL. Laparocopic herniorrhaphy. Transabdominal preperitoneal floor repair. Surgical Endoscopy. 1994 Febr; 8(2): 199-104.
- 8 Felix EL, Michas CA, Gonzalez MH Jr. Laparoscopic hernioplasty. TAPP vs TEP. Surgical Endoscopy. 1995:9;984-989.
- 28 Felix P, Ventadoux Y, Guerineau JM. Outpatient management, patient comfort and satisfaction of 100 consecutive inguinal hernias treated by Shouldice procedures with steel wire under local anesthesia. Ann Chir 1999;53(5): 387-396.
- 11 Ferzli GS, Frezza EE, Pecoraro AM Jr, Ahern KD. Prospective randomised study of stapled versus unstapled mesh in a laparoscopic preperitoneal inguinal hernia repair. J Am Coll Surg. 1999 May;188(5):461-5.
- 111 Ferzli G, Massaad A, Alberta P, Worth MH,Jr. Endoscopic Extraperitoneal Herniorhaphy versus Convention Hernia Repair: A Comparative Study. Current Surgery Vol 50/No.4 1993;50(4):291-4.
- 135 Filipi CJ, Gaston-Johansson F, McBride PJ, Murayama K, Gerhardt J, Cornet DA, Lund RJ, Hirai D, Graham R, Patil K, Fitzgibbons R, Gaines Jr RD. An assessment of pain and return to normal activity. Laparoscopic herniorrhaphy vs open tension-free Lichtenstein repair. Surgical Endoscopy 1996 Oct;10(10):983-6.
- 179 Fleming WR, Elliot TB, Jones RMcL, Hardy KJ. Randomized clinical trial comparing totally extraperitoneal inguinal hernia repair with the Shouldice technique. British Journal of Surgery. 2001;88:1183-1188.
- 131 Friis E, Lindahl F. The tension-free hernioplasty in a randomized trial. Am J Surg. 1996 Oct;Vol.172.
- 142 Geis Wp, Crafton WB, Novak MH, Malago M. Laparoscopic herniorrhaphy: Results and technical aspects in 450 consecutive procedures. Surg. 1993;Vol114:4.
- 6 Go, PM. Overview of randomized trials in laparoscopic inguinal hernia repair. Semin Lap Surg. 1998 Dec;5(4):238-41.

- 149 Gontarz W. A comparison of two 'tension free' inguinal hernia repair methods laparoscopic hernioplasty vs anterior mesh technique. The British Journal of Surgery. 998 Vol.85(supplement 2):101
- 150 Goodwin JS, Traverso, LW. A prospective cost and outcome comparison of inguinal hernia repairs. Laparoscopic transabdominal preperitoneal versus open tension-free preperitoneal. Surgical Endoscopy. 1995 Sep;9(9):981-3.
- 4 Hay JM, Boudet MJ, Fingerhut A, *et al*, and the French Association for Surgical Research. Shouldice hernia repair had a lower recurrence rate than Bassini or Cooper ligament (McVay) repair. Evidence-Based Medicine. 1996 May-June;1:119.
- 125 Hawasly A. Laparoscopic inguinal herniorrhaphy: the mushroom plug repair. Surgical Laparoscopy and Endoscopy. 1992 Jun; 2(2):111-116.
- 87 Heikkinen TJ, Haukipuro K, Leppala J, Hulkko A. Total Costs of Laparoscopic and Lichtenstein Inguinal Hernia Repairs: A Randomized Prospective Study Surgical Laparoscopy & Endoscopy Vol. 7, No. 1, pp. 1-5 1997.
- 43 Heikkinen T, Haukipuro K, Leppala J, Hulkko A. Total costs of laparoscopic and lichtenstein inguinal hernia repairs: a randomized prospective study. Surg Laparosc Endosc. 1997 Feb;7(1):1-5.
- 20 Heikkinen TJ, Haukipuro K, Hulkko A. A cost and outcome comparison between laparoscopic and Lichtenstein hernia operations in a day-case unit. A randomized prospective study. Surg Endosc. 1998 Oct;12(10):1199-203.
- 17 Heikkinen TJ, Haukipuro K, Koivukangas P, Hulkko A. A prospective randomized outcome and cost comparison of totally extraperitoneal endoscopic hernioplasty versus Lichtenstein hernia operation among employed patients. Surg Laparosc Endosc. 1998 Oct; 8(5):338-44.
- 10 Hilgert RE,Dorner A, Wittkugel O. Comparison of polydioxanone (PDS) and polyproplylene (Prolene) for Shouldice repair of primary inguinal hernias: a prospective randomized trial. Eur J Surg. 1999 Apr;165(4):333-8.
- 124 Himpens JM. Laparoscopic hernioplasty using self-expandable (umbrella like) proesthetic Patch. Surgical Laparoscopy and Endoscopy. 1992 Dec;2(4):312-316.
- 151 Johansson, B. Laparoscopic mesh repair vs open repair. Surg Endosc. 1997;11():170.12(98).
- 177 Jones KR, Burney RE, Peterson M, Christy B. Surgical Outcomes research. Return to work after inguinal hernia repair. Surgery. 2001; 129:128-135.
- 132 Johansson B, Hallerback B, Glise H, Anesten B, Smedberg S. Laparoscopic Mesh Versus Open Preperitoneal Mesh Versus Conventional Technique for Inguinal Hernia Repair. A randomized multicenter trial (SCUR Hernia Repair Study). An Surg. 1999;Vol.23(2):225-231.
- 12 Juul P, Christensen K. Randomized clinical trial of laparoscopic versus open inguinal hernia repair. Br J Surg. 1999 Mar; 86(3):316-9.

- 39 Kald A, Anderberg B, Carlsson P, Park PO, Smedh K. Surgical outcome and costminimisation-analyses of laparoscopic and open hernia repair: a randomised prospective trial with one year follow up. Eur J Surg. 1997 Jul; 163(7):505-10.
- 127 Kald A, Smedh K, Anderberg B. Laparoscopic Groin Hernia repair: results of 200 consecutive herniorraphies. Br J Surg. 1995;82:618-620.
- 117 Kald A, Domeij E, Landin S, Wiren M and Andenberg B. Laparoscopic hernia repair in patients with bilateral groin hernias. European Journal of Surgery. 2000; 16: 210-212.
- 176 Kark AE, Kurzer MN, Belsham PA. Three thousand one hundred seventy-five primary inguinal hernia repairs: advantages of ambulatory open mesh repair using local anesthesia. Journal of the American College of Surgeons. 1998;186:447-456.
- 40 Khan Y, Fitzgerald P, Walton M. Assessment of the postoperative visit after routine inguinal hernia repair: a prospective randomized trial. J Pediatric Surg. 1997 June;32(6):892-3.
- 16 Khoury N. A randomized prospective controlled trial of laparoscopic extraperitoneal hernia repair and mesh-plug hernioplasty: a study of 315 cases. J Laparoendosc Adv Surg Tech A. 1998 Dec;8(6):367-72.
- 173 Kiruparan P and Pettit SH. Prospective audit of 200 patients undergoing laparoscopic inguinal hernia repair with follow-up from 1 to 4 years. Journal of Royal College of Surgeon. Edinburg. 1998 Febr;43:13-16.
- 15 Kingsley D, Vogt DM, Nelson MT, Curet MJ, Pitcher DE. Laparoscopic intraperitoneal onlay inguinal herniorrhaphy. Am J Surg. 1998 Dec;176(6):548-53.
- 180 Koukourou A, Lyon W, Rice J, Wattchow DA. Prospective randomized trial of polypropylene mesh compared with nylon darn in inguinal hernia repair. British Journal of Surgery. 2001;88:931-934.
- 92 Koninger JS, Öster M, Butters M. Leistenhernienversorgung-Ein Vergleich gangiger verfahren. Der Chirurg. 1998;69:1340-1344.
- 37 Kovacs JB, Gorog D, Szabo J, Fehervari I, Jaray J, Perner F. Prospective randomized trial comparing Shouldice and Bassini-Kirchner operation technique in primary inguinal hernia repair. Acta Chir Hung 1997;36(1-4):179-81.
- 42 Kozol R, Lange PM, Kosir M, Beleski K, Mason K, Tennenberg S, Kubinec SM, Wilson RF. A prospective, randomized study of open vs laparoscopic inguinal hernia repair. An assessment of postoperative pain. Arch Surg. 1997 Mar;132(3):292-5.
- 77 Krahenbuhl L, Schafer M, Feodorovici MA, Buchler W. Laparoscopic hernia surgery: an overview. Dig Surg. 1998;15(2):158-66.
- 151 Lawrence K, McWhinnie D, Goodwin A, Gray A, Gordon J, Storie J, Britton J, Collin J. An economic evaluation of laparoscopic versus open inguinal hernia repair. Journal of Public Health Medicine 1996 Mar;Vol.18(1):41-48.

- 152 Lawrence K, McWhinnie D, Jenkinson C, Coulter A. Quality of life in patients undergoing inguinal hernia repair. Ann R Coll Surgery England. 1997 Jan;79(1):40-5.
- 91 Lawrence K, McWhinnie D, Goodwin A, Doll H, Gordon A, Gray A, Britton J, Collin J. Randomised controlled trial of laparoscopic versus open repair of inguinal hernia: early results. BMJ. 1995 Oct 14;311(7011):981-5.
- 144 Leibl B, Daubler J, Schwarz J, Ulrich M, Bittner R. Standardisierte laparoskopische Hernioplastic vs. Shouldice-Reparation. Chirurg. 1995;66:895-898.
- 78 Lerut J, Foxius A, Collard A. Evaluation criteria of inguinal hernia repair. Acta Chir Belg. 1998 Jun;98(3):127-31.
- 41 Liem MS, van der Graaf Y, van Steensel CJ, Boelhouwer RU, Clevers GJ, Meijer WS, Stassen LP, Vente JP, Weidema WF, Schrijvers AJ, van Vroonhoven TJ. Comparison of conventional anterior surgery and laparoscopic surgery for inguinal-hernia repair. N Engl J Med. 1997 May 29;336(22):1541-7.
- 44 Liem MS, van der Graaf Y, Zwart RC, Geurts I, van Vroonhoven TJ. A randomized comparison of physical performance following laparoscopic and open inguinal hernia repair. The Coala Trial Group. Br J Surg. 1997 Jan;84(1):64-7.
- 153 Liem MS, Der Graaf YV, Van Steensel CJ, Boelhouwer RU, Clevers G-J, Meijer WS, Stassen LPS, Vente JP, Weidema WF, Shrijvers AJP, Van Vroonhover Th.JMV. Sneller herstel en minder recidieven na laparoscopische liebreukoperatic dan na conventionele; een prospectief gerandomixeerd onderzoek. Ned Tijdschr Geneeskd. 1997 July 19;141(29).
- 154 Liem MS, Halsema JA, van der Graaf Y, Schrijvers AJ, van Vroonhoven TJMV; on behalf of the Coala trial group. Cost-effectiveness of Extraperitoneal Laparoscopic Inguinal Hernia Repair: A Randomized Comparison With Conventional Herniorrhaphy. Annal of surgery. 1997 Dec;226(6):668-75; discussion 6.
- 155 Liem MSL, Vroonhoven TJMV. Laparoscopic inguinal hernia repair. Br J. Surg. 1996 Sep;83(9):1197-1204.
- 156 Liem MS, van Steensel CJ, Boelhouwer RU, Weidema WF, Clevers G, Meijer WS, Vente JP, de Vries LS, van Vroonhoven TJMV. The Learning Curve for Totally Extraperitoneal Laparoscopic Inguinal Hernia Repair. American Journal Surgery. 1996 Feb;171(2):281-5.
- 183 Lorenz D, Stark E, Oestrich K, Richter A. Laparoscopic hernioplasty versus conventional hernioplasty (Shouldice): results of a prospective randomized trial. World Journal of Surgery. 2000;24:739-746.
- 157 Lukaszczyk JJ, Preletz RJ, Morrow GJ, Lange MK, Tachovsky TJ, Krall JM. Laparoscopic herniorrhaphy versus traditional open repair at a community hospital. Journal of Laparoendoscopic Surgery. 1996 Aug;6(4):203-8.

- 126 Maddern GJ, Rudkin G, Bessell JR, Devitt P, Ponte L. A comparison of Laparoscopic and open hernia repair as a day surgical procedure. Surgical Endoscopy. 1994 Dec;8(12):1404-8.
- 158 Maddern GJ. Laparoscopic versus open inguinal repair. The British Journal of Surgery. 1993;80(Supplement):38-9.
- 181 Marre P, Damas JM, Penchet A, Blum D, Pelissier EP. Tension-free procedures: progress in the treatment of inguinal hernia (article in French). Presse Med. 2001 March;30(12):577-580.
- 19 McGillicuddy JE. Prospective randomized comparison of the Shouldice and Lichtenstein hernia repair procedures. Arch Surg. 1998 Sep;133(9):974-8.
- 69 Memon MA, Fitzgibbons RJ Jr., Assessing risks, costs, and benefits of laparoscopic hernia repair. Annu Rev Med. 1998;49:95-109.
- 62 Memon MA, Rice D, Donohue JH. Laparoscopic herniorrhaphy. J Am Coll Surg. 1997 Mar;184(3):325-35.
- 143 Merello J, Guerra G, Madriz AJ, Guera G. Laparoscopic TEP Versus Open Lichtenstein Hernia Repair. Randomized trial. Surg Endosc. 1997;11():454-?
- 59 Millikan KW, Deziel DJ. The management of hernia. Considerations in cost effectiveness. Surg Clin North Am. 1996 Feb;76(1):105-16.
- 122 Millikan KW, Kosik ML, Doolas A. A prospective comparison of transabdominal preperitoneal laparoscopic hernia repair versus traditional open hernia repair in a university setting. Surgical Laparoscopy & Endoscopy. 1994 Aug;4(4):247-53.
- 24 Mills IW, McDermott IM, Ratliff DA. Prospective randomized controlled trial to compare skin staples and polypropylene for securing the mesh in inguinal hernia repair. Br J Surg. 1998 Jun;85(6):790-2.
- 31 Mixter CG 3rd, Meeker LD, Gavin TJ. Preemptive pain control in patients having laparoscopic hernia repair: a comparison of ketorolac and ibuprofen. Arch Surg. 1998 Apr;133(4):432-7.
- 136 MRC Laparoscopic Groin Hernia Trial Group. Laparoscopic versus open repair of groin hernia: a randomised comparison. Lancet. 1999 July; Vol. 354(9174):185-90.
- 160 Newman III L, Eubanks S, Mason E, Duncan TD. Is laparoscopic herniorrhaphy an effective alternative to open hernia repair? Journal of Laparoendoscopic Surgery. 1993; 3(2): 121- 128
- 23 Oakley MJ, Smith JS, Anderson JR, Fenton-Lee D. Randomized placebocontrolled trial of local anaesthetic infusion in daycase inguinal hernia repair. Br J Surg. 1998 Jun;85(6):797-9.
- 74 Oishi AJ, Gardiner BN, Furumoto N, Machi J, Oishi RH. Laparoscopic inguinal herniorrhaphy: the new gold standard of hernia repair? Hawaii Med J. 1998 Nov;57(11):700-3.
- 18 O'Riordain DS, Kelly P, Horgan PG, Keane FB, Tanner WA. A randomized controlled trial of extraperitoneal bupivacaine analgesia in laparoscopic hernia repair. Am J Surg. 1998 Sep;176(3):254-7.

- 102 O'Riordain DS, Kelly P, Horgan PG, Keane FB, Tanner WA. Laparoscopic extraperitoneal inguinal hernia repair in the day-care setting. Surgical Endoscopy. 1999 Sept; 13(9): 914-917.
- 67 O'Riordan DC, Kingsnorth AN. Audit of patient outcomes after herniorrhaphy. Surg Clin North Am. 1998 Dec;78(6):1129-39, viii-ix.
- 27 Paganini AM, Lezoche E, Carle F, Carlei F, Favretti F, Feliciotti F, Gesuita R, Guerrieri M, Lomanto D, Nardovino M, Panti M, Ribichini P, Sarli L, Sottili M, Tamburini A, Taschieri A. A randomized, controlled, clinical study of laparoscopic vs open tension-free inguinal hernia repair. Surg Endosc. 1998 Jul;12(7):979-86.
- 139 Paget GW. Laparoscopic inguinal herniorrhaphy. A personal audit of 222 hernia repairs. Med J Australia. 1994 Aug;(161):15.
- 184 Papachristou EA, Mitselou MF, Finokaliotis ND. Surgical outcome and hospital cost analyses of laparoscopic and open tension-free hernia repair. Hernia. 2002;6:68-72
- 115 Payne JH, Grininger LM, Izawa MT, Podoll EF, Lindahl PJ, Balfour J. Laparoscopic or Open Inguinal Herniorrhaphy? A randomized prospective trial. Arch Surg. 1994 Sep;129(9): 973-9; discussion 97.
- 159 Picchio M, Lombardi A, Zolovkins A, Mihelsons M, La Torre G. Tension-free Laparoscopic and Open Hernia Repair: Randomized Controlled Trial for Early Results. World Journal of Surgery. 1999 Oct;23(10):1004-7; discussion 1.
- 145 Pirski MI, Gacyk W, Witkowski P, Lostro J, Kot J. Operacje Mesh-Plug W Leczeniu Przepuklin Pachwinowych. Badania Randomizowane. [Mesh-plug operation for treating inguinal hernia.]. Chirurgia 1997;50 SU1 PT1():391-5.
- 133 Prior MJ, Williams EV, Shukla HS, Phillips S, Vig S, Lewis M. Prospective randomized controlled trial com-paring Lichtenstein with modified Bassini repair of inguinal hernia. J R Coll Surg Edinb. 1998 Apr;43(2):82-6.
- 60 Rider MA, Baker DM, Locker A, Fawcett AN. Return to work after inguinal hernia repair. Br J Surg. 1993 Jun;80(6):745-6.
- 63 Robertson GS, Burton PR, Haynes IG. How long do patients convalesce after inguinal herniorrhaphy? Current principles and practice. Ann R Coll Surg Engl. 1993 Jan;75(1):30-3.
- 114 Ross APJ. Aspects of treatment. Incidence of inguinal hernia recurrence. Effect of time off work after repair. Annals of the Royal College of Surgeons of England. 1975:57;326-328.
- 137 Rubio PA. Laparoscopic Intraperitoneal Hernioplasty. Int Surg. 1994;79.
- 101 Rutkow IM. Epidemiologic, Economic, and Sociologic Aspects of Hernia Surgery in the United States in the 1990s. Surg Clin North Am. 1998 Dec;78(6):941-51, v-vi.
- 21 Saff GN, Marks RA, Kuroda M, Rozan JP, Hertz R. Analgesic effect of bupivacaine on extraperitoneal laparoscopic hernia repair. Anesth Analg. 1998 Aug;87(2):377-81.

- 64 Salcedo-Wasicek MC, Thirlby RC. Postoperative course after inguinal herniorrhaphy. A case-controlled comparison of patients receiving workers' compensation vs patients with commercial insurance. Arch Surg. 1995 Jan;130(1):29-32.
- 73 Sandblom G, Gruber G, Kald A, Nilsson E. Audit and recurrence rates after hernia surgery. Eur J Surg. 2000 Feb;166(2):154-8.
- 163 Sarli L, Pietra N, Choua O, Costi R, Thenasseril B, Giunta A. Prospective randomized comparative study of laparoscopy and Hernioplasty tension-free Lichtenstein method. Acta Biome Ateneo Parmense. 1997;68(1-2):5-10.
- 35 Sarli L, Pietra N, Choua O, Costi R, Cattaneo G. Laparoscopic hernia repair: a prospective comparison of TAPP and IPOM techniques. Surg Laparosc Endosc. 1997 Dec;7(6):472-6.
- 213 Sarli L, Lusco DR, Sansebastiano G, Costi R et al. Simultaneous repair of bilateral inguinal hernias. A prospective, randomized study of open, tension free versus laparoscopic approach. Surgical Laparoscopy, Endoscopy and Percutaneous Techniques. 2001;4:262-267.
- 9 Schmedt CG, Daubler P, Leibl BJ, Kraft K, Bittner R. Laparoscopic Hernia Repair Study Team. Simultaneous bilateral laparoscopic inguinal hernia repair. An analysis of 1336 consecutive cases at a single center. Surgical Endoscopy. 2002;16:240-244.
- 48 Schofield PF. Inguinal Hernia: medicolegal implications. An R Coll Surg England. 2000 Mar;82(2):109:10.
- 138 Schrenk P, Woisetschlager R, Rieger R, Wayand W. Prospective randomized trial comparing postoperative pain and return to physical activity after transabdominal peritoneal, total preperitoneal or Shouldice technique for inguinal hernial hernia repair. Br J Surg. 1996;83:1563-1566.
- 146 Schultz L, Graber J, Pietrafitta J, Hickok D. Laser Laparoscopic Herniorraphy; A Clinical Trial Preliminary Results. J Lap Surg. 1990;Vol.1:1.
- 113 Semmence A, Kynch J. Hernia repair and time off work in Oxford. Journal of Royal College of General Practitioners. 1980 Febr:30(211); 90-96
- 85 Shulman AG, Amid PK, Lichtenstein IL. Returning to work after herniorrhaphy. BMJ. 1994 Jul 23;309(6949):216-7. No abstract available.
- 2 Simons MP, Kleijnen J, van Geldere D, Hoitsma HF, Obertop H. Role of the Shouldice technique in inguinal hernia repair: a systematic review of controlled trials and a meta-analysis. Br J Surg. 1996 Jun;83 (6):734-8.
- 3 Simons MP, Kleijnen J, van Geldere D. The Shouldice Technique versus other Techniques for Inguinal Hernia Repair [protocol]. Cochrane Library –1999 February 09, issue 3 pg 1.
- 1 Stoker DL, Spiegelhalter DJ, Singh R, Wellwood JM. Laparoscopic versus open inguinal hernia repair: randomised prospective trial. Lancet. 1994 May 21;343(8908):1243-5.

- 56 Swanstrom LL, Laparoscopic hernia repairs. The importance of cost as an outcome measurement at the century's end. Surg Clin North Am. 2000 Aug;80(4):1341-51.
- 29 Tanphiphat C, Tanprayoon T, Sangsubhan C, Chatamra K. Laparoscopic vs open inguinal hernia repair. A randomized, controlled trial. Surg Endosc. 1998 Jun;12(6):846-51.
- 182 Thapar V, Rao P, Deshpande A, Sanghvi B, Supe AN. Shouldice's herniorrhaphy versus Moloney's darn herniorrhaphy in young patients (A prospective randomised study). Journal of Postgraduate Medicine. 2000;46:9-12.
- Thorup J, Jorgensen T, Kjaergaard J, Billesbolle P. Convalescence after inguinal herniorrhaphy. Scand J Gastroenterol. 1994 Dec;29(12):1150-2.
- 109 Toy FK, Bailey RW, Carey S, Chappuis CW, Gagner M, Josephs LG, Mangiante EC, Park AE, Pomp A, Smoot RT, Uddo JF, Voeller GR. Prospective, multicenter study of laparoscopic ventral hernioplasty. Preliminary results. Surgical Endoscopy. 1998 July. 12(7);955-959.
- 128 Toy FK, Smoot RT. Laparoscopic Hernioplasty Update. J Lap Surg. 1992;Vol.2:5.
- 167 Tschudi J, Wagner M, Klaiber Ch, Brugger JJ, Frei E, Krahenbuhl L, Inderbitzi R, Husler J, Schmitz SH. Controlled multicenter trial of laparoscopic transabdominal preperitoneal hernioplasty vs. Shouldice herniorrhaphy. Surgical Endoscopy. 1996 Aug;10(8)845-7.
- 123 Voeller GR, Mangiante EC, Britt LG. Preliminary evaluation of laparoscopic herniorrhaphy. Surgical Laparoscopy and Endoscopy. 1993 Apr;3(2):100-105.
- 25 Wellwood J, Sculpher MJ, Stoker D, Nicholls GJ, Geddes C, Whitehead A, Singh R, Spiegelhalter D. Randomised controlled trial of laparoscopic versus open mesh repair for inguinal hernia: outcome and cost. BMJ. 1998 Jul 11;317(7151):103-10.
- 129 Wheeler KH. Laparoscopic inguinal herniorrhaphy with mesh: an 18-month experience. Journal of Laparoendoscopic surgery. 1993 Aug;3(4):345-350.
- 147 Wilson MS, Deans GT, Brough WA. Prospective trial comparing Lichtenstein with laparoscopic tension-free mesh repair of inguinal hernia. Br J Surg 1995;82:274-277.
- 169 Wright DM, Kennedy A, Baxter JN, Fullarton GM, Fife LM, Sunderland GT, O'Dwyer PJ. Early outcome after open versus extraperitoneal endoscopic tension-free hernioplasty: a randomized clinical trial. Surgery. 1996 May;119(5):552-7.
- 32 Zieren J, Zieren HU, Jacobi CA, Wenger FA, Muller JM. Prospective randomized study comparing laparoscopic and open tension-free inguinal hernia repair with Shouldice's operation. Am J Surg. 1998 Apr;175(4):330-3.
- 170 Zieren J, Zieren HU, Muller JM. Laparoscopic or Conventional Inguinal Hernia Repair with or without Implant. A Prospective Randomized Trial. Langenbecks Arch Chir Suppl II. 1996;113():609-10.

# **APPENDIX C**

# WCB OF BC EVIDENCE-BASED GROUP HERNIA STUDY RESULTS IN TABULAR FORM

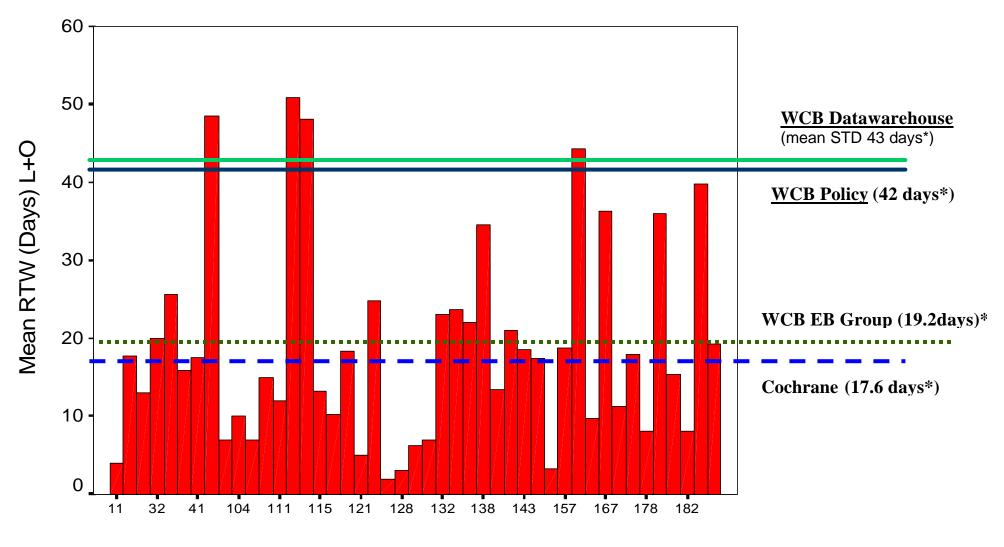
Mean Data					Median Data											
	Laparos	copy (L)	y (L) Open (O)			Laparos	scopy (L)	Open	(O)		Laparoscopy (L)			Open (O		))
		(N) # of		(N) # of			(N) # of	(	N) # of		Mean/		(N) # of	Mean/		(N) # of
Study (Ref #)	Mean	patients	Mean	patients	Study (Ref #)	Median	patients	Median	patient	Study (Ref #)	Median	Range	patients	Median	Range	patients
Payne et al (115)	9.0	48.0	17.0		Stoker (1)	14.0		28.0		Hawasli et al (125)		7.0-14.0	77.0			
Champault et al (120)	12.5	92.0	24.3		Lawrence et al (91)	22.0		28.0		Geis et al (142)		3.0-10.0	364.0			
Barkun et al (116)	9.6	43.0	10.9	49.0	Dirksen et al (22)	14.0		22.0	87.0	Rubio et al (137)		3.0-8.0	97.0			
Kald et al (39)	10.0	74.0	23.0		Juul et al (12)	13.0		18.0	130.0	Himpens (124)	7.0		25.0			
Liem et al (41)	14.0	487.0	21.0		Heikkinen et al (17)	12.0		17.0	23.0	Felix P et al (28)	7.0		100.0			
Beets et al (14)	13.0	42.0	23.0	37.0	Heikkinen et al (20)	14.0	18.0	21.0		Metzger J et al (175)		17.5-28	247.0			
Ferzli et al (11)	4.0	100.0			Wellwood et al (25)	21.0		26.0	200.0	Kiruparan P et al (173)		7.0-14.0	200.0			
Kingsley et al (15)	7.5	30.0	18.5	31.0	Paganini et al (27)	15.0	52.0	14.0	56.0							
Zieran et al (32)	16.0	80.0	22.0	160.0	Tanphiphat et al (29)	14.0	60.0	15.0	60.0							
Tschudi et al (167)	25.0	44.0	48.0	43.0	Aitola et al (30)	7.0	24.0	5.0	25.0							
Schrenk et al (138)	34.0	28.0	35.0	34.0	Barth et al (33)			9.0	105.0							
Schultz et al (146)	3.3	20.0			Heikinnen et al (43)	14.0	20.0	19.0	18.0							
Felix EL et al (98)	7.0	866.0			Maddern et al (126)	17.5	42.0	30.0	44.0							
Newman et al (160)	9.7	88.0			Leibl et al (144)	21.0	54.0	38.0	48.0							
Paget et al (139)	13.4	207.0			Kald et al (117)	21.0	294.0									
Toy and Smoot (128)	3.0	75.0			Salcedo-Wasicek et al (64)			22.5	44.0							
Chan et al (130)	7.0	39.0			Friis et al (131)			21.5	137.0							
Cornell Kerlakian (134)	16.0	48.0	36.0	21.0	Wilson et al (147)	10.0	121.0	21.0	121.0							
Danielsson et al (141)			21.0	72.0	Thorup et al (82)			21.0	105.0							
Prior et al (133)			23.6	80.0	Callesen et al (84)			6.0	55.0							
Pirski et al (145)			17.5	100.0	Bourke et al (89)			48.0	369.0							
Johansson et al (132)	18.4	204.0	25.3	409.0	O'Riordain et al (18)	2.5	56.0									
Wheeler et al (129)	6.2	135.0			Mills IW et al (24)			40.5	50.0							
Voeller et al (123)	2.0	47.0			O'Riordain et al (102)	6.0	87.0									
Champault et al (36)	17.0	21.0	35.0	19.0	Heikkinen et al (87)	14.0	20.0	19.0	18.0							
Seid et al (121)	5.0	25.0			Jones KR et al (177)			7.0	93.0							
Millikan (122)	9.0	75.0	48.0	51.0	Fleming et al (179)	14.0	116.0	30.0	115.0							
Felix EL et al (106)	7.0	183.0			Papachristou EA et al (184)	6.0	234.0	12.0	86.0							
Merello (143)	11.0	60.0	26.0	60.0	Schmedt CG et al (9)	14.0	5524.0									
Toy FK et al (109)	15.0	135.0			MRC Hernia trial group (136)	28.0	162.0	42.0	153.0							
Marre P et al (181)			15.4		Kark A et al (176)			8.0	2523.0							
Lafferty et al (178)			8.0	100.0	Bessell JR et al (214)	30.5	32.0	32.0	72.0							
Thapar V et al (182)			8.0	34.0	Sarli L et al (213)	16.0	20.0	30.0	23.0							

Mean Data					ed Group Hernia St Median Data					Other Data							
		roscopy (L) Open (O)			inculari Data	Laparo	scopy (L)	Ope	n (O)	Other Data	Laparoscopy (L)				Open (O)		
		(N) # of		(N) # of			(N) # of	•••••					(N) # of	Mean/	1 X		
Study (Ref #)	Mean	patients		patients	Study (Ref #)	Median	patients		(N) # of patient	Study (Ref #)	Median	Range	patients		Range	(N) # of patients	
Picchio M et al (159)	45.5	53.0	43.0	52.0													
Lawrence K et al (171)	25.0	L+(	D = 126.0														
Robertson GSM et al (63)			48.5	107.0													
Ambach R et al (174)			17.9	73.0													
Brooks DC (104)	7.5	43.0	11.8	57.0													
Ross APJ (114)			48.0	260.0													
Ferzli et al (111)	3.9	25.0	20.1	25.0													
Kald et al (172)	11.2	426.0															
Lau H et al (185)			19.3	121.0													
Semmence A et al (113)			50.8	261.0													
Lukaszczyk JJ et al (157)	15.1	36.0	21.2	54.0													
Overall	11.7	3965.0				14.0	7482.0	8.0	4885.0		7.0	3.0-28.0	1110.0				
Mean/Median/Range:												010 2010					
L+O	Mean:	19.2	N:	7734.0		Median	14.0	N: 1236	7								
Mean/Median/Range:																	
											-						
Calculations for Mean																	
Data																	
Calculations of L or O		1) Multiply the number of patients and mean of each study separately and sum these products for Laparoscopic and Open procedures separately. Sum the number of															
Calculations OF L OF U	1) Mul	tiply the n	umber of p	oatients a	and mean of each study sepa	rately and	sum these	e product	ts for Lapa	aroscopic and Open p	rocedures s	separately.	Sum the r	number c	f patients	s in each	
	1) Mul		umber of p	patients a	and mean of each study sepa	rately and	sum these	e product	ts for Lapa	aroscopic and Open p	rocedures s	separately.	Sum the r	number c	f patients	s in each	
Overall Mean:(weighted mean)	proced 2) Divi	lure. de the su	m of the pi	roducts b	y the sum of number of patie	nts. Ref#1	71 was no	ot include	ed.						·		
Overall Mean:(weighted mean)	proced 2) Divi	lure. de the su	m of the pi	roducts b		nts. Ref#1	71 was no	ot include	ed.						·		
Overall Mean:(weighted mean) Calculation of L+O Mean:	2) Divi 2) Divi 1) Muli procec	de the su tiply the n ture.	m of the pi umber of p	roducts b patients a	y the sum of number of patie and mean of each study sepa	nts. Ref#1 rately and	71 was no sum these	t include product	d. is for Lapa	aroscopic and Open p					·		
Overall Mean:(weighted mean) Calculation of L+O Mean: (weighted mean)	2) Divi 2) Divi 1) Mult procec 2) Divi	de the su tiply the n ture.	m of the pi umber of p	roducts b patients a	y the sum of number of patie	nts. Ref#1 rately and	71 was no sum these	t include product	d. is for Lapa	aroscopic and Open p					·		
Overall Mean:(weighted mean) Calculation of L+O Mean: (weighted mean) Calculations for Median	2) Divi 2) Divi 1) Muli procec 2) Divi Data	dure. de the su tiply the n dure. de the su	m of the pi umber of p m of the pi	roducts b patients a roducts b	y the sum of number of patie and mean of each study sepa y the sum of number of patie	nts. Ref#1 rately and nts. Ref#1	71 was no sum these 71 was on	ot include e product nly include	d. ts for Lapa ed in the c	aroscopic and Open p	rocedures s	separately.	Sum the r	number o	f patients	s in each	
Overall Mean:(weighted mean) Calculation of L+O Mean: (weighted mean)	2) Divi 2) Divi 1) Muli procec 2) Divi Data	dure. de the su tiply the n dure. de the su 1) The	m of the pi umber of p m of the pi number of	roducts b patients a roducts b	y the sum of number of patie and mean of each study sepa	nts. Ref#1 rately and nts. Ref#1	71 was no sum these 71 was on	ot include e product nly include	d. ts for Lapa ed in the c	aroscopic and Open p	rocedures s	separately.	Sum the r	number o	f patients	s in each	
Overall Mean:(weighted mean) Calculation of L+O Mean: (weighted mean) Calculations for Median	2) Divi 2) Divi 1) Muli procec 2) Divi Data	dure. de the su tiply the n dure. de the su 1) The separat	m of the pr umber of p m of the pr number of ely.	roducts b patients a roducts b Median	y the sum of number of patie and mean of each study sepa y the sum of number of patie value of each study was gene	nts. Ref#1 rately and nts. Ref#1 erated acco	71 was no sum these 71 was on ording to th	ot include e product nly include	d. ts for Lapa ed in the c	aroscopic and Open p	rocedures s	separately.	Sum the r	number o	f patients	s in each	
Overall Mean:(weighted mean) Calculation of L+O Mean: (weighted mean) Calculations for Median Calculations for Overall M (weighted median)	2) Divi 2) Divi 1) Mult procec 2) Divi Data edian:	dure. de the su tiply the n dure. de the su 1) The separat 2) The	m of the pr umber of p m of the pr number of ely. combined	roducts b patients a roducts b Median median	y the sum of number of patie and mean of each study sepa y the sum of number of patie value of each study was gene value of each procedure was	nts. Ref#1 rately and nts. Ref#1 erated acco done comp	71 was no sum these 71 was on ording to the puted.	bt include e product hly includ heir resp	d. is for Lapa ed in the c ective san	aroscopic and Open p calculation of L+O. nple size. Laparoscop	rocedures s	separately.	Sum the r	number c erated a	f patients	s in each	
Overall Mean: (weighted mean) Calculation of L+O Mean: (weighted mean) Calculations for Median Calculations for Overall M (weighted median) Calculation of L+O Mediar	2) Divi 2) Divi 1) Mult procec 2) Divi Data edian:	dure. de the su tiply the n dure. de the su 1) The separat 2) The 1) The	m of the pi umber of p m of the pi number of ely. combined number of	roducts b patients a roducts b Median median	y the sum of number of patie and mean of each study sepa y the sum of number of patie value of each study was gene	nts. Ref#1 rately and nts. Ref#1 erated acco done comp	71 was no sum these 71 was on ording to the puted.	bt include e product hly includ heir resp	d. is for Lapa ed in the c ective san	aroscopic and Open p calculation of L+O. nple size. Laparoscop	rocedures s	separately.	Sum the r	number c erated a	f patients	s in each	
Overall Mean:(weighted mean) Calculation of L+O Mean: (weighted mean) Calculations for Median Calculations for Overall M (weighted median) Calculation of L+O Mediar	2) Divi 2) Divi 1) Mult procec 2) Divi Data edian:	dure. de the su tiply the n dure. de the su 1) The separat 2) The 1) The togethe	m of the pi umber of p m of the pi number of ely. combined number of r.	roducts b patients a roducts b Median Median	y the sum of number of patie and mean of each study sepa y the sum of number of patie value of each study was gene value of each procedure was value of each study was gene	nts. Ref#1 rately and nts. Ref#1 erated acco done comp	71 was no sum these 71 was on ording to the puted.	bt include e product hly includ heir resp	d. is for Lapa ed in the c ective san	aroscopic and Open p calculation of L+O. nple size. Laparoscop	rocedures s	separately.	Sum the r	number c erated a	f patients	s in each	
Overall Mean: (weighted mean) Calculation of L+O Mean: (weighted mean) Calculations for Median Calculations for Overall M (weighted median) Calculation of L+O Mediar (weighted median)	procec 2) Divi 1) Mult procec 2) Divi Data edian:	dure. de the su tiply the n dure. de the su 1) The separat 2) The 1) The togethe	m of the pi umber of p m of the pi number of ely. combined number of r.	roducts b patients a roducts b Median Median	y the sum of number of patie and mean of each study sepa y the sum of number of patie value of each study was gene value of each procedure was	nts. Ref#1 rately and nts. Ref#1 erated acco done comp	71 was no sum these 71 was on ording to the puted.	bt include e product hly includ heir resp	d. is for Lapa ed in the c ective san	aroscopic and Open p calculation of L+O. nple size. Laparoscop	rocedures s	separately.	Sum the r	number c erated a	f patients	s in each	
Overall Mean: (weighted mean) Calculation of L+O Mean: (weighted mean) Calculations for Median Calculations for Overall M (weighted median) Calculation of L+O Mediar (weighted median) Calculations for Other D	procec 2) Divi 1) Mult procec 2) Divi Data edian:	dure. de the su tiply the n dure. de the su 1) The separat 2) The togethe 2) The 2) The	m of the pr umber of p m of the pr number of ely. combined number of r. combined	roducts b patients a roducts b Median Median Median	y the sum of number of patie and mean of each study sepa y the sum of number of patie value of each study was gene value of each procedure was value of each study was gene value was done computed.	nts. Ref#1 rately and nts. Ref#1 erated acco done comp erated acco	71 was no sum these 71 was on ording to the outed. ording to the	heir resp	ed in the of ective san	aroscopic and Open p calculation of L+O. nple size. Laparoscop	rocedures s	separately.	Sum the r	number c erated a	f patients	s in each	
Overall Mean:(weighted mean) Calculation of L+O Mean: (weighted mean) Calculations for Median Calculations for Overall M (weighted median) Calculation of L+O Mediar (weighted median)	procec 2) Divi 1) Mult procec 2) Divi Data edian:	Jure. de the su tiply the n Jure. de the su 1) The separat 2) The 1) The togethe 2) The Show the 2) The	m of the pr umber of p number of ely. combined number of r. combined ne range o	roducts b patients a roducts b Median Median Median Median	y the sum of number of patie and mean of each study sepa y the sum of number of patie value of each study was gene value of each procedure was value of each study was gene value was done computed. est and the highest mean/me	nts. Ref#1 rately and nts. Ref#1 erated acco done comp erated acco	71 was no sum these 71 was on ording to the outed. ording to the ording to the found in t	bt include e product hly includ heir resp heir resp	ed in the o ective san ective san ective san	aroscopic and Open p calculation of L+O. nple size. Laparoscop nple size. Laparoscop	rocedures s	separately.	Sum the r	number c erated a	f patients	s in each	
Overall Mean: (weighted mean) Calculation of L+O Mean: (weighted mean) Calculations for Median Calculations for Overall M (weighted median) Calculation of L+O Mediar (weighted median) Calculations for Other D Calculations for Overall	procec 2) Divi 1) Mult procec 2) Divi Data edian: n: ata:	Jure. de the su tiply the n Jure. de the su 1) The separat 2) The 1) The togethe 2) The Show the 2) The	m of the pr umber of p number of ely. combined number of r. combined ne range o	roducts b patients a roducts b Median Median Median Median	y the sum of number of patie and mean of each study sepa y the sum of number of patie value of each study was gene value of each procedure was value of each study was gene value was done computed.	nts. Ref#1 rately and nts. Ref#1 erated acco done comp erated acco	71 was no sum these 71 was on ording to the outed. ording to the ording to the found in t	bt include e product hly includ heir resp heir resp	ed in the o ective san ective san ective san	aroscopic and Open p calculation of L+O. nple size. Laparoscop nple size. Laparoscop	rocedures s	separately.	Sum the r	number c erated a	f patients	s in each	

\* Ref. # 9 and # 176 are not included in these calculation.

# **APPENDIX D**

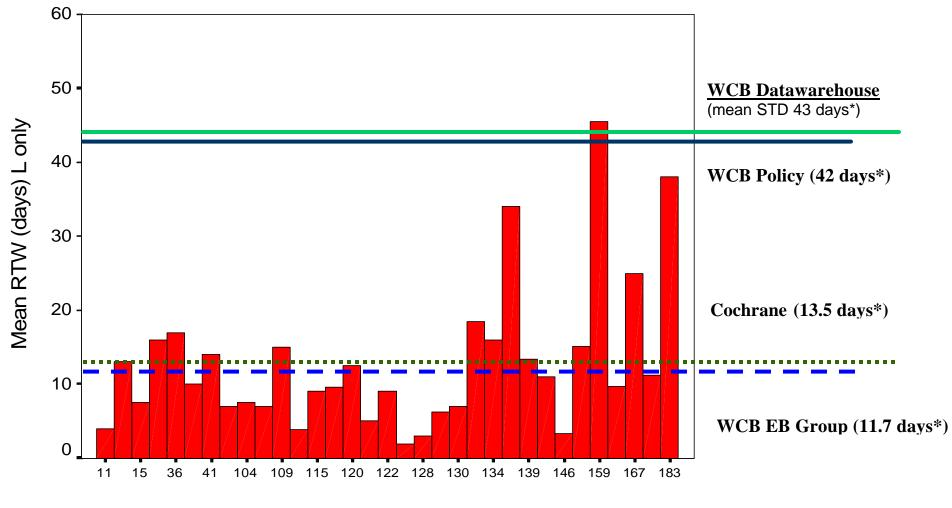
### MEAN RETURN TO WORK OR DAILY ACTIVITIES (\* CALENDAR DAYS). LAPAROSCOPIC AND OPEN HERNIORRHAPHY PROCEDURES COMBINED.



Reference No.

# **APPENDIX E**

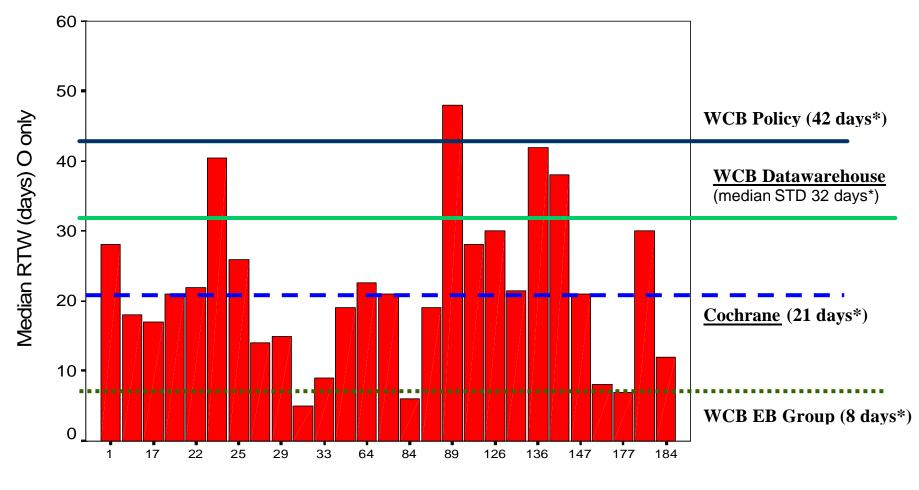
Mean return to work or daily activities (\* calendar days). Laparoscopic herniorrhaphy procedure only.



Reference no.

# **APPENDIX F**

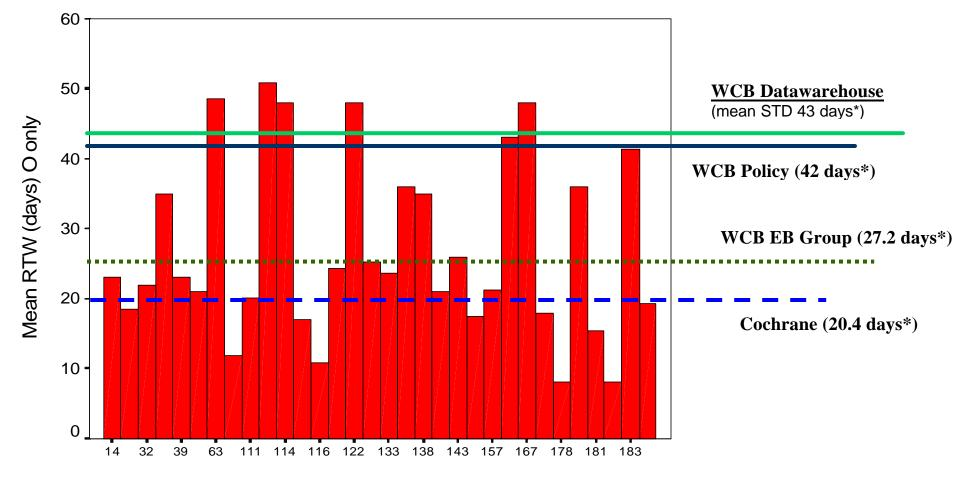
### MEDIAN RETURN TO WORK OR DAILY ACTIVITIES (\* CALENDAR DAYS). OPEN HERNIORRHAPHY PROCEDURE ONLY.



Reference no

# **APPENDIX G**

### MEAN RETURN TO WORK OR DAILY ACTIVITIES (\* CALENDAR DAYS). OPEN HERNIORRHAPHY PROCEDURE ONLY.



Reference no.

### **APPENDIX H**

# **COCHRANE COLLABORATION STUDY**

Mean Dat	а				<b>Median Dat</b>	ta				Other Data						
	Lapar	oscopy (L)	Оре	en (O)		Laparos	copy (L)	Oper	n (O)		Laparos	scopy (L)		Open	(O)	
	Mean	(N) # of	Mean	(N) # of		Median	(N) # of	Median	(N) # of		Mean/		(N) # of	Mean/		(N) # c
Study (Ref #)	(days)	patients	(days)	Patient s	Study (Ref #)	(days)	patient s	(days)	patient s	Study (Ref #)	Median	Range	patients	Median	Range	patier s
Berlin 1996	3.0	80.0	7.5		Adelaide 1994	17.5	42.0	30.0	44.0	Bietigheim 1998	25.0		93.0	36.0		93.
Caen 1998	28.6	32.0	35.5	32.0	Acona 1998	15.0	52.0	14.0		(unclear values)				44.0		94.
_inz 1996	4.9	28.0	4.8	24.0	Bangkok 1998	14.0	60.0	15.0	60.0	Stuttgart 1995 (unclear values)	21.0		54.0	38.0		48.
Vaastricht 1999	13.0	42.0	23.0	37.0	Kokkola 1997	14.0	20.0	19.0	18.0	Tournai 1996 (unclear values)	29.0		35.0	30.0		35.0
Parma 1997	14.0	52.0	14.0	56.0	Nyborg 1999	13.0	138.0	18.0	130.0	Brisbane 1996	10.0		L+O 184	21.0		L+( 18
SCUR 1999	18.4	204	25.3	409	Oxford 1995	22.0	58.0	28.0	66.0							
_inz 1996	4.6	28.0	4.8	24.0	Tampere 1998	7.0	24.0	5.0	25.0							
Madrid 1997	11.0	60.0	26.0	60.0	Whipps Cross '94	14.0	75.0	28.0	75.0							
Paris 1997	17.0	51.0	35.0	49.0	Coala Trial Gp '97	14.0	487.0	21.0	507.0							
Montreal '95	9.6	43.0	10.9	49.0	Quebec 1998	8.0	150.0	15.0	142.0							
Overall Mean:	13.5	620	20.4	900	Overall Median:	14.0	1106	21.0	1123	Range of the Mean/M	/Median: 2		21.0– 182 29.0		30.0 – 44.0	
_+O Mean:	Mean: 1	7.6	N = 15	20	L + O Median:	Median:	15.0	١	l = 2229	L+O range of Mean/M	/ledian:	1(	0.0 – 44.0		N = 636	
Calculation	s for N	lean Data														
Calculations of Mean:(weighted	L or O C		Sum t	he numbe	er of patients in eac	ch proced	ure.		-	and sum these products	·	oscopic ai	nd Open p	rocedure	s separa	tely.

# Appendix H - Cochrane Collaboration Study (cont'd)

Calculations for Median Data	
Calculations for Overall Median: (weighted median)	<ol> <li>The number of Median value of each study was generated according to their respective sample size. Laparoscopic and Open procedure was generated and then combined separately.</li> <li>The combined median value of each procedure was done computed.</li> </ol>
Calculation of L+O Median: (weighted median)	<ol> <li>The number of Median value of each study was generated according to their respective sample size. Laparoscopic and Open procedure was generated and then combined together.</li> <li>The combined median value was done computed.</li> </ol>
Calculations for Other Data:	
Calculations for Overall Mean/Median:	Show the range of the lowest and the highest mean/median value found in the studies listed under this category.
Calculations for L+O Mean/Median:	Show the range of the lowest and the highest mean/median value found in the studies listed under this category.
Calculations for Range:	Show the range of the lowest and the highest mean/median value found in the studies listed under this category.

### APPENDIX I COCHRANE COLLABORATION REVIEW

No one can keep up to date with the relevant evidence in one's field of interest. The major bibliographic databases cover less than half the world's literature and are biased towards English language publications. Of the evidence available in the major databases, only a fraction can be found by the average searcher. Textbooks, editorials and reviews which have not been prepared systematically may be unreliable. Much evidence is unpublished, but unpublished evidence may be important. More easily accessible research reports tend to exaggerate the benefits of interventions.

The Cochrane Library solves many of these problems. Published on a quarterly basis and made available both on CD-ROM and the Internet (see 'How to get access'), it is the best single source of reliable evidence about the effects of health care.

The Cochrane Library consists of a regularly updated collection of evidence-based medicine databases, including The Cochrane Database of Systematic Reviews - evidence based systematic reviews prepared by the <u>Cochrane Collaboration</u> which provide high quality information to people providing and receiving care and those responsible for research, teaching, funding and administration at all levels. See <u>The Introduction to Cochrane Library</u> <u>web page</u> for more information about the contents of The Cochrane Library.

#### The Databases

#### The Cochrane Database of Systematic Reviews

Cochrane Reviews are full text articles reviewing the effects of healthcare. The reviews are highly structured and systematic, with evidence included or excluded on the basis of explicit quality criteria, to minimise bias.

Data are often combined statistically (with meta-analysis) to increase the power of the findings of numerous studies, each too small to produce reliable results individually.

The Database of Abstracts of Reviews of Effectiveness DARE includes structured abstracts of systematic reviews from around the world, which have been critically appraised by reviewers at the NHS Centre for Reviews and Dissemination at the University of York, England.

DARE also contains references to other reviews which may be useful for background information.

#### The Cochrane Controlled Trials Register

CCTR is a bibliography of controlled trials identified by contributors to the Cochrane Collaboration and others, as part of an international effort to hand search the world's journals and create an unbiased source of data for systematic reviews.

CCTR includes reports published in conference proceedings and in many other sources not currently listed in MEDLINE or other bibliographic databases.

#### The Cochrane Methodology Register

A bibliography of articles and books on the science of research synthesis.

# Appendix I - Cochrane Collaboration Review (Cont'd)

#### The NHS Economic Evaluation Database

A register of published economic evaluations of health care interventions. Economic evaluation records include a structured summary and a qualitative assessment together with details of any practical implications for the NHS.

#### Health Technology Assessment Database

Contains information on healthcare technology assessments.

#### Cochrane Database of Methodology Reviews (CDMR)

Includes the full text of systematic reviews of empirical methodological studies prepared by The Cochrane Empirical Methodological Studies Methods Group.

#### Also Includes

A handbook on critical appraisal and the science of reviewing research.

A glossary of methodological terms.

Contact details for Collaborative Review Groups and other entities in the Cochrane Collaboration.

#### **Technical Description**

#### **CD-ROM version for Microsoft Windows**

The CD-ROM version of The Cochrane Library is intended for installation on stand-alone machines and on small to medium sized local-area networks. The program is 'read-only' for the most part and may be run directly from the CD-ROM. However to view all the data you will need to have about 250MB available on the computers hard disk.

Alternatively, all program and data files may be installed on the computer's hard disk. Together the program and data files occupy about 800MB. The CD-ROM version requires a PC with 486SX processor or higher, with minimum 8MB RAM. The Cochrane Library CD-ROM is produced only as a Microsoft Windows program.

#### Internet Access

The Cochrane Library Online is an installation of the complete Cochrane Library that may be accessed using a standard Internet browser, such as Mosaic, Internet Explorer, or Netscape. The Cochrane Library Online has all of the data and most of the functionality of the popular CD-ROM version, but is not limited to computers running Microsoft Windows. The Cochrane Library Online is available directly from Update Software, with servers in Oxford (England), Freiburg (Germany) and San Diego (USA). It is also available through our distribution partners. Cochrane Collaboration Review found at: http:// www.update-software.com/cochrane/

# REFERENCES

- 1 Stoker DL, Spiegelhalter DJ, Singh R, Wellwood JM. Laparoscopic versus open inguinal hernia repair randomized prospective trial. Lancet. 1994 May 21;343(8908):1243-5.
- 2 Simons MP, Kleijnen J, van Geldere D, Hoitsma HF, Obertop H. Role of the Shouldice technique in inguinal hernia repair: a systematic review of controlled trials and a metaanalysis Br J Surg. 1996 Jun;83 (6):734-8.
- 3 Simons MP, Kleijnen J, van Geldere D. The Shouldice Technique versus other techniques for Inguinal Hernia Repair [protocol]. Cochrane Library –1999 February 09,(3):1.
- 4 Hay JM, Boudet MJ, Fingerhut A, *et al*, and the French Association for Surgical Research. Shouldice hernia repair had a lower recurrence rate than Bassini or Cooper ligament (McVay) repair. Evidence-Based Medicine. 1996 May-June; 1:119.
- 5 Schwartz SI, Shires GT, Spencer FC, Daly JM, Fischer JE, Galloway AC (eds). Principles of Surgery (7<sup>th</sup> ed.) 1999. McGrawHill. New York.
- 6 Go PM. Overview of randomized trials in laparoscopic inguinal hernia repair. Semin Laparosc Surg. 1998 Dec;5(4):238-41.
- 7 Miltenburg DM, Nuchtern JG, Jaksic T, Kozinetz CA, Brandt ML. Meta-analysis of the risk of metachronous hernia in infants and children. Am J Surg. 1997 Dec;174(6):741-4.
- 8 Felix EL, Michas CA, Gonzalez MH Jr. Laparoscopic hernioplasty: TAPP vs TEP. Surg Endosc. 1995;9:984-989.
- 9 Schmedt CG, Daubler P, Leibl BJ, Kraft K, Bittner R. Laparoscopic Hernia Repair Study Team. Simultaneous bilateral laparoscopic inguinal hernia repair. An analysis of 1336 consecutive cases at a single center. Surgical Endoscopy. 2002;16:240-244.
- 10 Hilgert RE, Dorner A, Wittkugel O. Comparison of polydioxanone (PDS) and polypropylene (Prolene) for Shouldice repair of primary inguinal hernias: a prospective randomized trial. Eur J Surg. 1999 Apr;165(4):333-8.
- 11 Ferzli GS, Frezza EE, Pecoraro AM Jr, Ahern KD. Prospective randomized study of stapled versus unstapled mesh in a laparoscopic preperitoneal inguinal hernia repair. J Am Coll Surg. 1999 May;188(5):461-5.
- 12 Juul P, Christensen K. Randomized clinical trial of laparoscopic versus open inguinal hernia repair. Br J Surg. 1999 Mar;86(3):316-9.
- 13 Callesen T, Bech K, Andersen J, Nielsen R, Roikjaer O, Kehlet H. Pain after primary inguinal herniorrhaphy: influence of surgical technique. J Am Coll Surg. 1999 Apr;188(4):355-9.
- 14 Beets GL; Dirksen CD; Go PM, Geisler FE; Baeten CG; Kootstra G. Open or Laparoscopic preperitoneal mesh repair for recurrent inguinal hernia? A randomized controlled trial. Surg Endosc 1999 Apr;13(4):323.7
- 15 Kingsley D, Vogt DM, Nelson MT, Curet MJ, Pitcher DE. Laparoscopic intraperitoneal onlay inguinal herniorrhaphy. Am J Surg. 1998 Dec;176(6):548-53.
- 16 Khoury N. A randomized prospective controlled trial of laparoscopic extraperitoneal hernia repair and mesh-plug hernioplasty: a study of 315 cases. J Laparoendosc Adv Surg Tech A. 1998 Dec;8(6):367-72.
- 17 Heikkinen TJ, Haukipuro K, Koivukangas P, Hulkko A. A prospective randomized outcome and cost comparison of totally extraperitoneal endoscopic hernioplasty versus Lichtenstein hernia operation among employed patients. Surg Laparosc Endosc. 1998 Oct;8(5):338-44.

- 18 O'Riordain DS, Kelly P, Horgan PG, Keane FB, Tanner WA. A randomized controlled trial of extraperitoneal bupivacaine analgesia in laparoscopic hernia repair. Am J Surg. 1998 Sep ; 176 (3):254-7.
- 19 McGillicuddy JE. Prospective randomized comparison of the Shouldice and Lichtenstein hernia repair procedures. Arch Surg. 1998 Sep;133(9):974-8.
- 20 Heikkinen TJ, Haukipuro K, Hulkko A. A cost and outcome comparison between laparoscopic and Lichtenstein hernia operations in a day-case unit. A randomized prospective study. Surg Endosc. 1998 Oct;12(10):1199-203.
- 21 Saff GN, Marks RA, Kuroda M, Rozan JP, Hertz R. Analgesic effect of bupivacaine on extraperitoneal laparoscopic hernia repair. Anesth Analg. 1998 Aug;87(2):377-81.
- 22 Dirksen CD, Beets GL, Go PM, Geisler FE, Baeten CG, Kootstra G. Bassini repair compared with laparoscopic repair for primary inguinal hernia: a randomized controlled trial. Eur J Surg. 1998 Jun;164(6):439-47.
- 23 Oakley MJ, Smith JS, Anderson JR, Fenton-Lee D. Randomized placebo-controlled trial of local anaesthetic infusion in day-case inguinal hernia repair. Br J Surg. 1998 Jun;85(6):797-9.
- 24 Mills IW, McDermott IM, Ratliff DA. Prospective randomized controlled trial to compare skin staples and polypropylene for securing the mesh in inguinal hernia repair. Br J Surg. 1998 Jun;85(6):790-2.
- 25 Wellwood J, Sculpher MJ, Stoker D, Nicholls GJ, Geddes C, Whitehead A, Singh R, Spiegelhalter D. Randomized controlled trial of laparoscopic versus open mesh repair for inguinal hernia: outcome and cost. BMJ. 1998 Jul 11;317(7151):103-10.
- 26 de los Santos AR, Di Girolamo G, Marti ML. Efficacy and tolerance of lysine clonixinate versus paracetamol/codeine following inguinal hernioplasty. Int J Tissue React. 1998;20(2):71-81.
- 27 Paganini AM, Lezoche E, Carle F, Carlei F, Favretti F, Feliciotti F, Gesuita R, Guerrieri M, Lomanto D, Nardovino M, Panti M, Ribichini P, Sarli L, Sottili, M, Tamburini A, Taschieri A. A randomized, controlled, clinical study of laparoscopic vs open tension-free inguinal hernia repair. Surg Endosc. 1998 Jul;12(7):979-986.
- 28 Felix P, Ventadoux Y, Guerineau JM. Outpatient management, patient comfort and satisfaction of 100 consecutive inguinal hernias treated by Shouldice procedures with steel wire under local anesthesia (article in French). Ann Chir. 1999;53(5):387-396.
- 29 Tanphiphat C, Tanprayoon T, Sangsubhan C, Chatamra K. Laparoscopic vs open inguinal hernia repair. A randomized, controlled trial., Surg Endosc. 1998 Jun;12(6):846-51.
- 30 Aitola P, Airo I, Matikainen M. Laparoscopic versus open preperitoneal inguinal hernia repair: a prospective randomized trial. Ann Chir Gynaecol. 1998;87(1):22-5.
- 31 Mixter CG 3rd, Meeker LD, Gavin TJ. Preemptive pain control in patients having laparoscopic hernia repair: a comparison of ketorolac and ibuprofen. Arch Surg. 1998 Apr;133(4):432-7.
- 32 Zieren J, Zieren HU, Jacobi CA, Wenger FA, Muller JM. Prospective randomized study comparing laparoscopic and open tension-free inguinal hernia repair with Shouldice's operation. Am J Surg. 1998 Apr;175(4):330-3.
- 33 Barth RJ Jr, Burchard KW, Tosteson A, Sutton JE Jr, Colacchio TA, Henriques F, Howard R, Steadman S. Short-term outcome after mesh or shouldice herniorrhaphy: a randomized, prospective study. Surgery. 1998 Feb;123(2):121-6.
- 34 Donahue P. Theoretics aspects of hernia. Hernia (4<sup>th</sup> ed.) JB Lippincott Co. Philadelphia. 1995. pp. 73-82.

- 35 Sarli L, Pietra N, Choua O, Costi R, Cattaneo G. Laparoscopic hernia repair: a prospective comparison of TAPP and IPOM techniques. Surg Laparosc Endosc. 1997 Dec;7(6):472-6.
- 36 Champault GG, Rizk N, Catheline JM, Turner R, Boutelier P. Inguinal hernia repair: totally preperitoneal laparoscopic approach versus Stoppa operation: randomized trial of 100 cases. Surg Laparosc Endosc. 1997 Dec;7(6):445-50.
- 37 Kovacs JB, Gorog D, Szabo J, Fehervari I, Jaray J, Perner F. Prospective randomized trial comparing Shouldice and Bassini-Kirschner operation technique in primary inguinal hernia repair. Acta Chir Hung. 1997;36(1-4):179-81.
- 38 Beets GL, Oosterhuis KJ, Go PM, Baeten CG, Kootstra G. Longterm followup (12-15 years) of a randomized controlled trial comparing Bassini-Stetten, Shouldice, and high ligation with narrowing of the internal ring for primary inguinal hernia repair. J Am Coll Surg 1998 Mar;186(3):372-3.
- 39 Kald A, Anderberg B, Carlsson P, Park PO, Smedh K. Surgical outcome and costminimisation-analyses of laparoscopic and open hernia repair: a randomized prospective trial with one year follow up. Eur J Surg. 1997 Jul;163(7):505-10.
- 40 Khan Y, Fitzgerald P, Walton M. Assessment of the postoperative visit after routine inguinal hernia repair: a prospective randomized trial. J Pediatr Surg. 1997 Jun;32(6):892-3.
- 41 Liem MS, van der Graaf Y, van Steensel CJ, Boelhouwer RU, Clevers GJ, Meijer WS, Stassen LP, Vente JP, Weidema WF, Schrijvers AJ, van Vroonhoven TJ. Comparison of conventional anterior surgery and laparoscopic surgery for inguinal-hernia repair. N Engl J Med. 1997 May 29;336(22):1541-7.
- 42 Kozol R, Lange PM, Kosir M, Beleski K, Mason K, Tennenberg S, Kubinec SM, Wilson RF. A prospective, randomized study of open vs laparoscopic inguinal hernia repair. An assessment of postoperative pain. Arch Surg. 1997 Mar;132(3):292-5.
- 43 Heikkinen T, Haukipuro K, Leppala J, Hulkko A. Total costs of laparoscopic and lichtenstein inguinal hernia repairs: a randomized prospective study. Surg Laparosc Endosc. 1997 Feb;7(1):1-5.
- Liem MS, van der Graaf Y, Zwart RC, Geurts I, van Vroonhoven TJ. A randomized comparison of physical performance following laparoscopic and open inguinal hernia repair. The Coala Trial Group. Br J Surg. 1997 Jan;84(1):64-7.
- 45 Rogers FB, Leavitt BJ, Jensen PE. Traumatic transdiaphragmatic intercostal hernia secondary to coughing: case report and review of the literature. J Trauma. 1996 Nov;41(5):902-3.
- 46 Kallay N, Crim L, Dunagan DP, Kavanagh PV, Meredith W, Hapon. Massive left diphragmatic separation and rupture. South Med J. 2000 Jul;93(7):729-31.
- 47 Damschenn DD, Landercasper J, Cogbill TH, Stolee RT. Acute traumatic abdominal hernia. A case report. J Trauma. 1994 Feb;36(2):273-6.
- 48 Schofield PF. Inguinal hernia: medicolegal implications. Ann R Coll Surg Engl. 2000 Mar;82(2):109-10.
- 49 Smith GD, Crosby DL, Lewis PA. Inguinal hernia and a single strenuous event. Ann R Coll Surg Engl. 1996 Jul;78(4):367-8.
- 50 Kahn AM, Hamlin JA, Thompson JE. The etiology of the adult indirect inguinal hernia: revisited. Am Surg. 1997 Nov;63(11):967-9.
- 51 Christensen J, Miftakhov R. Hiatus hernia: a review of evidence for its origin in esophageal longitudinal muscle dysfunction. Am J Med. 2000 Mar 6;108 Suppl 4a:3S-7S.

- 52 Liem MS, van der Graaf Y, Zwart RC, Geurts I, van Vroonhoven TJ. Risk factors for inguinal hernia in women: a case-control study. The Coala Trial Group. Am J Epidemiol. 1997 Nov 1;146(9):721-6.
- 53 Sahdev P, Garramone RR Jr, Desani B, Ferris V, Welch JP. Traumatic abdominal hernia: report of three cases and review of the literature. Am J Emerg Med. 1992 May;10(3):237-41.
- 54 Vasques JC, Halasz NA, Chu P. Traumatic abdominal wall hernia caused by persistent cough., Southern Medical Journal. 1999 Sep;92(9):907-8.
- 55 Carbonell JF, Sanchez JL, Peris RT, Ivorra JC, Del Bano MJ, Sanchez CS, Arraez JI, Greus PC. Risk factors associated with inguinal hernias: a case control study. Eur J Surg. 1993 Sep; 159(9): 481-6.
- 56 Swanstrom LL. Laparoscopic hernia repairs. The importance of cost as an outcome measurement at the century's end. Surg Clin North Am. 2000 Aug;80(4):1341-51.
- 57 Chung RS, Rowland DY. Meta-analyses of randomized controlled trials of laparoscopic vs conventional inguinal hernia repairs. Surg Endosc. 1999 Jul;13(7):689-94.
- 58 Chari R, Chari V, Eisenstat M, Chung R. A case controlled study of laparoscopic incisional hernia repair. Surg Endosc. 2000 Feb;14(2):117-9.
- 59 Millikan KW, Deziel DJ. The management of hernia. Considerations in cost effectiveness. Surg Clin North Am. 1996 Feb;76(1):105-16.
- 60 Rider MA, Baker DM, Locker A, Fawcett AN. Return to work after inguinal hernia repair. Br J Surg. 1993 Jun;80(6):745-6.
- 61 Baker DM, Rider MA, Fawcett AN. When to return to work following a routine inguinal hernia repair: are doctors giving the correct advice? J R Coll Surg Edinb. 1994 Feb;39(1):31-3.
- 62 Memon MA, Rice D, Donohue JH. Laparoscopic herniorrhaphy. J Am Coll Surg. 1997 Mar;184(3):325-35.
- 63 Robertson GS, Burton PR, Haynes IG. How long do patients convalesce after inguinal herniorrhaphy? Current principles and practice. Ann R Coll Surg Engl. 1993 Jan;75(1):30-3.
- 64 Salcedo-Wasicek MC, Thirlby RC. Postoperative course after inguinal herniorrhaphy. A case-controlled comparison of patients receiving workers' compensation vs patients with commercial insurance. Arch Surg. 1995 Jan;130(1):29-32.
- 65 Kang SK, Burnett CA, Freund E, Sestito J. Hernia: is it a work-related condition? Am J Ind Med. 1999 Dec;36(6):638-44.
- 66 Avisse C, Delattre JF, Flament JB. The inguinofemoral area from a laparoscopic standpoint. History, anatomy, and surgical applications. Surg Clin North Am. 2000 Feb;80(1):35-48
- 67 O'Riordan DC, Kingsnorth AN. Audit of patient outcomes after herniorrhaphy. Surg Clin North Am. 1998 Dec;78(6):1129-39, viii-ix.
- 68 Crawford DL, Phillips EH. Laparoscopic repair and groin hernia surgery. Surg Clin North Am. 1998 Dec;78(6):1047-62.
- 69 Memon MA, Fitzgibbons RJ Jr. Assessing risks, costs, and benefits of laparoscopic hernia repair. Annu Rev Med. 1998;49:95-109.
- 70 Collaboration EH. Laparoscopic compared with open methods of groin hernia repair: systematic review of randomized controlled trials. Br J Surg. 2000 Jul;87(7):860-7.

- 71 Collaboration EH. Mesh compared with non-mesh methods of open groin hernia repair: systematic review of randomized controlled trials. Br J Surg. 2000 Jul;87(7):854-9.
- 72 McGreevy JM. Groin hernia and surgical truth. Am J Surg. 1998 Oct;176(4):301-4.
- 73 Sandblom G, Gruber G, Kald A, Nilsson E. Audit and recurrence rates after hernia surgery Eur J Surg. 2000 Feb;166(2):154-8.
- 74 Oishi AJ, Gardiner BN, Furumoto N, Machi J, Oishi RH. Laparoscopic inguinal herniorrhaphy: the new gold standard of hernia repair? Hawaii Med J. 1998 Nov;57(11):700-3.
- 75 Bendavid R. The Shouldice technique: a canon in hernia repair. Can J Surg. 1997 Jun; 40(3): 199-205, 207.
- 76 Pans A, Pierard GE, Albert A, Desaive C. Adult groin hernias: new insight into their biomechanical characteristics. Eur J Clin Invest. 1997 Oct;27(10):863-8.
- 77 Krahenbuhl L, Schafer M, Feodorovici MA, Buchler MW. Laparoscopic hernia surgery: an overview. Dig Surg. 1998;15(2):158-66.
- 78 Lerut J, Foxius A, Collard A. Evaluation criteria of inguinal hernia repair. Acta Chir Belg. 1998 Jun; 98(3):127-31.
- 79 Flich J, Alfonso JL, Delgado F, Prado MJ, Cortina P. Inguinal hernia and certain risk factors. Eur J Epidemiol. 1992 Mar;8(2):277-82.
- Akin ML, Batkin A, Nogay A. Prevalence of Inguinal Hernia in otherwise Healthy Males of 20 to 22 years of age. JR Army Med Corps 1997: 143: 101-102.
- 81 Wexler MJ. The repair of inguinal hernia: 110 years after Bassini. Can J Surg. 1997 Jun;40(3):186-91.
- 82 Thorup J, Jorgensen T, Kjaergaard J, Billesbolle P. Convalescence after inguinal herniorrhaphy. Scand J Gastroenterol. 1994 Dec;29(12):1150-2.
- 83 Bellis CJ. Immediate return to unrestricted work after inguinal herniorrhaphy. Personal experiences with 27,267 cases, local anesthesia, and mesh. Int Surg. 1992 Jul-Sep;77(3):167-9.
- 84 Callesen T, Klarskov B, Bech K, Kehlet H. Short convalescence after inguinal herniorrhaphy with standardized recommendations: duration and reasons for delayed return to work. Eur J Surg. 1999 Mar;165(3):236-41.
- 85 Shulman AG, Amid PK, Lichtenstein IL. Returning to work after herniorrhaphy. BMJ. 1994 Jul 23;309(6949):216-7.
- 86 Melis P, van der Drift DG, Sybrandy R, Go PM. High recurrence rate 12 years after primary inguinal hernia repair. Eur J Surg. 2000 Apr;166(4):313-4.
- 87 Heikkinen TJ, Haukipuro K, Leppala J, Hulkko A. Total Costs of Laparoscopic and Lichtenstein Inguinal Hernia Repairs: A Randomized Prospective Study Surgical Laparoscopy & Endoscopy Vol. 7, No. 1, pp. 1-5 1997.
- 88 Dirksen CD, Ament A, Beets GL, Go PY, Baeten CG, Kootstra G. Cost Effectiveness of Open Versus Laparoscopic Repair for Primary Inguinal Hernia. Int J Technol Assess Health Care. 1998; 14():472-483.
- 89 Bourke JB, Lear PA, Taylor M. Effect of early return to work after elective repair of inguinal hernia: Clinical and financial consequences at one year and three years. Lancet. 1981 Sep 19;2(8247):623-5.
- 90 Barwell NJ. Recurrence and early activity after groin hernia repair. Lancet. 1981 Oct 31;2(8253):985.

- 91 Lawrence K, McWhinnie D, Goodwin A, Doll H, Gordon A, Gray A, Britton J, Collin J. Randomised controlled trial of laparoscopic versus open repair of inguinal hernia: early results. BMJ. 1995 Oct 14;311(7011):981-5.
- 92 Koninger J.S., Oster M., Butters M. Leistenhernienversorgung Ein Vergleich gangiger Verfahren. Chirurg(1998) 69:1340-1344.
- 93 Peacock EE Jr, Madden JW. Studies on the biology and treatment of recurrent inguinal hernia. II. Morphological changes. Ann Surgery. 1974 May;179(5):567-71.
- 94 Editorial. British hernias. The Lancet 1985 May 11:1(8437);1080-1081.
- 95 Sayad P, Hallak A, Ferzli G. Laparoscopic herniorrhaphy: review of complications and recurrence. Journal of Laparoendoscopic and advanced surgical techniques. 1998;8(1):3-10.
- 96 Conner WT, Peacock EE Jr. Some studies on the etiology of inguinal hernia. Am J Surg. 1973 Dec;126(6):732-5.
- 97 Abramson JH, Gofin J, Hopp C, Makler A, Epstein LM. The epidemiology of inguinal hernia. A survey in western Jerusalem. J Epidemiol Community Health. 1978 Mar;32(1):59-67.
- 98 Felix EL, Michas CA, Gonzalez MH Jr. Laparoscopic hernioplasty: why does it work? Surg Endosc. 1997 Jan;11(1):36-41.
- 99 Nyhus LM, Condon RE. Hernia. 4th ed. J.B. Lippincott. Philadelphia 1995.
- 100 Lichtenstein IL, Shulman AG, Amid PK. The cause, prevention and treatment of recurrent groin hernia. Surgical Clinic of North America. 1993 June;73(3):529-544.
- 101 Rutkow IM. Epidemiologic, Economic, and Sociologic Aspects of Hernia Surgery in the United States in the 1990s. Surg. Clinics of North Am. 1998 Dec;78(6):941-951.
- 102 O'Riordain DS, Kelly P, Horgan PG, Keane FB, Tanner WA. Laparoscopic extraperitoneal inguinal hernia repair in the day-care setting. Surgical Endoscopy. 1999 Sept;13(9):914-917.
- 103 Barkun JS, Keyser EJ, Wexler MJ, Fried GM, Hinchey EJ, Fernandez M, Meakins JL. Short-term outcomes in open vs. laparoscopic herniorrhaphy: confounding impact of worker's compensation on convalescence. Journal of Gastrointestinal Surgery. 1999;3:575-582.
- 104 Brooks DC. A Prospective Comparison of Laparoscopic and Tension-Free Open Herniorrhaphy. ARCH Surg/Vol 129. 1994 Apr;129(4):361-6.
- 105 Davis P. The causation of hernia by weight/lifting. Lancet 1959; 2():155-157.
- 106 Felix EL, Michas CA, Gonzalez MH Jr. Laparoscopic herniorrhaphy. Transabdominal preperitoneal floor repair. Surgical Endoscopy. 1994 Febr;8(2):100-103.
- 107 Abrahamson J. Etiology and pathophysiology of primary and recurrent groin hernia formation. Surgical Clinics of North America. 1998 Dec;78(6):953-972.
- 108 Ganchi PA, Orgill DP. Autopenetrating hernia: a novel form of traumatic abdominal wall hernia-case report and review of the literature. Journal of Trauma. 1996 Dec;41(6):1064-1066.
- 109 Toy FK, Bailey RW, Carey S, Chappuis CW, Gagner M, Josephs LG, Mangiante EC, Park AE, Pomp A, Smoot RT, Uddo JF, Voeller GR. Prospective, multicenter study of laparoscopic ventral hernioplasty. Preliminary results. Surgical Endoscopy. 1998 July. 12(7);955-959.
- 110 Watson LF. Hernia. Anatomy, Etiology, Symptoms, Diagnosis, Differential Diagnosis, Prognosis, and Treatment. The C.V. Mosby Company. 1948.

- 111 Ferzli G, Massaad A, Alberta P, Worth MH,Jr. Endoscopic Extraperitoneal Herniorhaphy versus Convention Hernia Repair: A Comparative Study. Current Surgery Vol 50/No.4 1993;50(4):291-4.
- 112 Lichtenstein IL, Shore JM. Exploding the myths of hernia repair. American Journal of Surgery. 1976 Sept;132(3):307-315.
- 113 Semmence A, Kynch J. Hernia repair and time off work in Oxford. Journal of Royal College of General Practitioners. 1980 Febr:30(211); 90-96.
- 114 Ross APJ. Aspects of treatment. Incidence of inguinal hernia recurrence. Effect of time off work after repair. Annals of the Royal College of Surgeons of England. 1975:57;326-328.
- 115 Payne JH, Grininger LM, Izawa MT, Podoll EF, Lindahl PJ, Balfour J. Laparoscopic or Open Inguinal Herniorrhaphy? A randomized prospective trial. Arch Surg. 1994 Sep;129(9): 973-9; discussion 97.
- 116 Barkun JS, Wexler MJ, Hinchey EJ, Thibeault D, Meakins JL. Laparoscopic versus open inguinal herniorrhaphy: Preliminary results of a randomized controlled trial. Surgery 1995 Oct;118(4):703-9; discussion 70.
- 117 Kald A, Domeij E, Landin S, Wiren M, Anderberg B. Laproscopic hernia repair in patients with bilateral groin hernias. European Journal of Surgery. 2000; 166:210-212.
- 118 Benoit J, Champault G, Lauroy J, Rizk N, Boutelier P. Traitement laparoscopique des hernies de l'aine Evaluation de la douleur postoperatoire. Chirurgie. 1994-1995;120:455-459.
- 119 Bassini E. Ueber die behandlung des lesitenbruches. Archiv fur klinische chirurgie. 1890;40:429-476.
- 120 Champault G, Benoit J, Lauroy J, Rizk N, Boutelier P. Inguinal hernias in adults. Chirurgie laparoscopic versus Shouldice operations. Chirurgie 1994;48(11):1003-8.
- 121 Seid AS, Deutsch H, Jacobson A. Laparoscopic herniorrhaphy. Surgical Laparoscopy and Endoscopy. 1992 March;2(1):59-60.
- 122 Millikan KW, Kosik ML, Doolas A. A prospective comparison of transabdominal preperitoneal laparoscopic hernia repair versus traditional open hernia repair in a university setting. Surgical Laparoscopy & Endoscopy. 1994 Aug;4(4):247-53.
- 123 Voeller GR, Mangiante EC, Britt LG. Preliminary evaluation of laparoscopic herniorrhaphy. Surgical Laparoscopy and Endoscopy. 1993 Apr;3(2):100-105.
- 124 Himpens JM. Laparoscopic hernioplasty using self-expandable (umbrella like) proesthetic Patch. Surgical Laparoscopy and Endoscopy. 1992 Dec;2(4):312-316.
- 125 Hawasly A. Laparoscopic inguinal herniorrhaphy: the mushroom plug repair. Surgical Laparoscopy and Endoscopy. 1992 Jun; 2(2):111-116.
- 126 Maddern GJ, Rudkin G, Bessell JR, Devitt P, Ponte L. A comparison of Laparoscopic and open hernia repair as a day surgical procedure. Surgical Endoscopy. 1994 Dec;8(12):1404-8.
- 127 Kald A; Smedh K; Anderberg B. Laparoscopic Groin Hernia Repair: results of 200 consecutive herniorraphies. Br.J. Surg. 1995;82: 618-620.
- 128 Toy FK, Smoot RT. Laparoscopic Hernioplasty Update. Journal of Laparo-endoscopic Surgery, 1992 Oct; 2(1):197-205.
- 129 Wheeler KH. Laparoscopic inguinal herniorrhaphy with mesh: an 18-month experience. Journal of Laparoendoscopic surgery. 1993 Aug;3(4):345-350.
- 130 Chan A.C, Lee T.W, Ng K.W, Chung S.C, Li A.K. Early results of laparoscopic intraperitoneal onlay mesh repair for inguinal hernia. Butterworth-Heinemann For The British Journal of Surgery Soc. Guildford 1994, 81, 1761 1762.

- 131 Friis E, Lindahl F. The Tension-free Hernioplasty in a Randomized Trial. The American Journal of Surgery. Volume 172 October 1996.
- 132 Johansson B, Hallerback B, Glise H, Anesten B, Smedberg S. Laparoscopic Mesh Versus Open Preperitoneal Mesh Versus Conventional Technique for Inguinal Hernia Repair. A Randomized Multicenter Trial (SCUR Hernia Repair Study). Annals of Surgery Vol.230, No.2: 225-231 1999.
- 133 Prior MJ, Williams EV, Shukla HS, Phillips S, Vig S, Lewis M. Prospective randomized controlled trial comparing Lichtenstein with modified Bassini repair of inguinal hernia. J R Coll Surg Edinb. 1998 Apr;43(2):82-6.
- 134 Cornell RB, Kerlakian GM. Early Complications and Outcomes of the Current Technique of Transperitoneal Laparoscopic Herniorrhaphy and a Comparison to the Traditional Open Approach. Am. J. Surgery Volume 168, September 1994.
- 135 Filipi CJ, Gaston-Johansson F, McBride PJ, Murayama K, Gerhardt J, Cornet DA, Lund RJ, Hirai D, Graham R, Patil K, Fitzgibbons R, Gaines Jr RD. An assessment of pain and return to normal activity. Laparoscopic herniorrhaphy vs open tension-free Lichtenstein repair. Surgical Endoscopy 1996 Oct;10(10):983-6.
- 136 MRC Laparoscopic Groin Hernia Trial Group. Laparoscopic versus open repair of groin hernia: a randomised comparison. Lancet. 1999 July;Vol. 354(9174):185-90.
- 137 Rubio PA. Laparoscopic Intraperitoneal Hernioplasty. International Surgery 1994; 79(4); 293-295.
- 138 Schrenk P; Woisetschlager R; Rieger R; Wayand W. Prospective randomized trial comparing postoperative pain and return to physical activity after transabdominal peritoneal, total preperitoneal or Shouldice technique for inguinal hernia repair. British Journal of Surgery 1996, 83, 1563-1566.
- 139 Paget GW. Laparoscopic inguinal herniorrhaphy. A personal audit of 222 hernia repairs. The Medical Journal of Australia. Vol 161, 15 August 1994.
- 140 Damamme A, Samama G, D'Alche-Gautier, Chanavel N, Brefort JL, Le Roux Y. Medico-economic evaluation of treatment of inguinal hernia: Shouldice vs laparoscopic. Chirurgie 1998;52(1):11-6.
- 141 Danielsson P; Isacson S; Hansen MV. Randomised Study of Lichtenstein Compared with Shouldice Inguinal Hernia Repair by Surgeons in Training. 1999 Scandinavian University Press. ISSN 1102-4151.
- 142 Geis WP, Crafton WB,Novak MJ,Malago M. Laparoscopic herniorrhaphy: Results and technical aspects in 450 consecutive procedures. Surgery October 1993Volume 114, No. 4.
- 143 Merello J, Guerra, G., Madriz, A.J., Guera, G. Laparoscopic TEP Versus Open Lichtenstein Hernia Repair. Randomized Trial. Emanuel Library.
- 144 Leibl B, Daubler J, Schwarz J, Ulrich M, Bittner R. Standardisierte laparoskopische Hernioplastik vs. Shouldice-Reparation. Chirurg (1995) 66: 895-898.
- 145 Pirski MI; Gacyk W; Witkowski P; Kostro J; Kot J. Operacje Mesh-Plug W Leczeniu Przepuklin Pachwinowych. Badania Randomizowane. [Mesh-plug operation for treating inguinal hernia..] Chirurgia
- 146 Schultz L, Graber J; Pietrafitta J, Hickok D. Laser Laparoscopic Herniorraphy: A Clinical Trial Preliminary Results. Journal of Laparendoscopic Surgery. Volume 1, Number 1, 1990
- 147 Wilson MS, Deans GT, Brough WA. Prospective trial comparing Lichtenstein with laparoscopic tension-free mesh repair of inguinal hernia. British Journal of Surgery 1995, 82, 274-277.

- 148 Cochrane Collaboration Document. Webb K, *et al.* Site. Laparoscopic techniques vs open techniques for inguinal hernia repair. Cochrane Collaboration Web Site. Updated Nov 2001.
- 149 Gontarz W. A comparison of two 'tension free' inguinal hernia repair methods laparoscopic hernioplasty vs anterior mesh technique. The British Journal of Surgery. 998 Vol.85(supplement 2):101
- 150 Goodwin JS, Traverso, LW. A prospective cost and outcome comparison of inguinal hernia repairs. Laparoscopic transabdominal preperitoneal versus open tension-free preperitoneal. Surgical Endoscopy. 1995 Sep;9(9):981-3.
- 151 Lawrence K, McWhinnie D, Goodwin A, Gray A, Gordon J, Storie J, Britton J, Collin J. An economic evaluation of laparoscopic versus open inguinal hernia repair. Journal of Public Health Medicine 1996 Mar;Vol.18(1):41-48.
- 152 Lawrence K, McWhinnie D, Jenkinson C, Coulter A. Quality of life in patients undergoing inguinal hernia repair. Ann R Coll Surgery England. 1997 Jan;79(1):40-5.
- 153 Liem MS, Der Graaf YV, Van Steensel CJ, Boelhouwer RU, Clevers G-J, Meijer WS, Stassen LPS, Vente JP, Weidema WF, Shrijvers AJP, Van Vroonhover Th.JMV. Sneller herstel en minder recidieven na laparoscopische liebreukoperatic dan na conventionele; een prospectief gerandomixeerd onderzoek. Ned Tijdschr Geneeskd. 1997 July 19;141(29).
- 154 Liem MS, Halsema JA, van der Graaf Y, Schrijvers AJ, van Vroonhoven TJMV; on behalf of the Coala trial group. Cost-effectiveness of Extraperitoneal Laparoscopic Inguinal Hernia Repair: A Randomized Comparison With Conventional Herniorrhaphy. Annal of surgery. 1997 Dec;226(6):668-75; discussion 6.
- 155 Liem MSL, Vroonhoven TJMV. Laparoscopic inguinal hernia repair. Br J. Surg. 1996 Sep;83(9):1197-1204.
- 156 Liem MS, van Steensel CJ, Boelhouwer RU, Weidema WF, Clevers G, Meijer WS, Vente JP, de Vries LS, van Vroonhoven TJMV. The Learning Curve for Totally Extraperitoneal Laparoscopic Inguinal Hernia Repair. American Journal Surgery. 1996 Feb;171(2):281-5.
- 157 Lukaszczyk JJ, Preletz RJ, Morrow GJ, Lange MK, Tachovsky TJ, Krall JM. Laparoscopic herniorrhaphy versus traditional open repair at a community hospital. Journal of Laparoendoscopic Surgery. 1996 Aug;6(4):203-8.
- 158 Maddern GJ. Laparoscopic versus open inguinal repair. The British Journal of Surgery. 1993;80(Supplement):38-9.
- 159 Picchio M, Lombardi A, Zolovkins A, Mihelsons M, La Torre G. Tension-free Laparoscopic and Open Hernia Repair: Randomized Controlled Trial for Early Results. World Journal of Surgery. 1999 Oct;23(10):1004-7; discussion 1.
- 160 Newman III L, Eubanks S, Mason E, Duncan TD. Is laparoscopic herniorrhaphy an effective alternative to open hernia repair? Journal of Laparoendoscopic Surgery. 1993; 3(2): 121- 128.
- 161 Ramon JM, Carulla X, Hidalgo JM, Navarro M, Ferrer M, Ortega JMS. Study of quality of life in relation with the health after the surgery of the endoscopic inguinal hernia vs conventional. The British Journal of Surgery. 1998;85(S 2):18.
- 162 Rutkow IM, Robbins AW. Demographic, Classificatory, And Socioeconomic Aspects of Hernia Repair in the United States. Surg. Clinics of North Am. Vol.73(3);June 1993:413-426.

- 164 Schrenk P, Bettelheim P, Woisetschl, R, Rieger R, Wayand WU. Metabolic responses after laparoscopic or open hernia repair. Surgical Endoscopy. 1996 Jun;10(6):628-32.
- 165 Schultz LS, Laparoscopic versus inguinal hernia repairs. Outcomes and costs. Surgical Endoscopy. 1998;9(12):1307-11.
- 166 Schumpelick V, Treutner KH, Arit G. Inguinal hernia repair in adults. Lancet. 1994 Aug 6;344(8919):375-9.
- 167 Tschudi J, Wagner M, Klaiber Ch, Brugger JJ, Frei E, Krahenbuhl L, Inderbitzi R, Husler J, Schmitz SH. Controlled multicenter trial of laparoscopic transabdominal preperitoneal hernioplasty vs. Shouldice herniorrhaphy. Surgical Endoscopy. 1996 Aug;10(8)845-7.
- 168 Welsh DR. Hernias WCB Publication. 1996 August.
- 169 Wright DM, Kennedy A, Baxter JN, Fullarton GM, Fife LM, Sunderland GT, O'Dwyer PJ. Early outcome after open versus extraperitoneal endoscopic tension-free hernioplasty: a randomized clinical trial. Surgery. 1996 May;119(5):552-7.
- 170 Zieren J, Zieren HU, Muller JM. Laparoscopic or Conventional Inguinal Hernia Repair with or without Implant. A Prospective Randomized Trial. Langenbecks Arch Chir Suppl II. 1996;113():609-10.
- 173 Kiruparan P and Pettit SH. Prospective audit of 200 patients undergoing laparoscopic inguinal hernia repair with follow-up from 1 to 4 years. Journal of Royal College of Surgeon. Edinburg. 1998 Febr;43:13-16.
- 174 Ambach R, Weiss W, Sexton JL, Russo A. Back to work more quickly after an inguinal hernia repair. Military Medicine. 2000;165(10):747-750.
- 175 Metzger J, Lutz N, Laidlaw I. Guidelines for inguinal hernia repair in everyday practice. Annal of the Royal College of Surgeon. England. 2001;83:209-214.
- 176 Kark AE, Kurzer MN, Belsham PA. Three thousand one hundred seventy-five primary inguinal hernia repairs: advantages of ambulatory open mesh repair using local anesthesia. Journal of the American College of Surgeons. 1998;186:447-456.
- 177 Jones KR, Burney RE, Peterson M, Christy B. Surgical Outcomes research. Return to work after inguinal hernia repair. Surgery. 2001; 129:128-135.
- 178 Lafferty PM, Malinowska A, Pelta D. Lichtenstein. Inguinal hernia repair in a primary healthcare setting. British Journal of Surgery. 1999;85:793-796.
- 179 Fleming WR, Elliot TB, Jones RMcL, Hardy KJ. Randomized clinical trial comparing totally extraperitoneal inguinal hernia repair with the Shouldice technique. British Journal of Surgery. 2001;88:1183-1188.
- 180 Koukourou A, Lyon W, Rice J, Wattchow DA. Prospective randomized trial of polypropylene mesh compared with nylon darn in inguinal hernia repair. British Journal of Surgery. 2001;88:931-934.
- 181 Marre P, Damas JM, Penchet A, Blum D, Pelissier EP. Tension-free procedures: progress in the treatment of inguinal hernia (article in French). Presse Med. 2001 March;30(12):577-580.
- 182 Thapar V, Rao P, Deshpande A, Sanghvi B, Supe AN. Shouldice's herniorrhaphy versus Moloney's darn herniorrhaphy in young patients (A prospective randomised study). Journal of Postgraduate Medicine. 2000;46:9-12.
- 183 Lorenz D, Stark E, Oestrich K, Richter A. Laparoscopic hernioplasty versus conventional hernioplasty (Shouldice): results of a prospective randomized trial. World Journal of Surgery. 2000;24:739-746.

- 184 Papachristou EA, Mitselou MF, Finokaliotis ND. Surgical outcome and hospital cost analyses of laparoscopic and open tension-free hernia repair. Hernia. 2002;6:68-72
- 185 Lau H, Lee F, Poon J. Clinical factors influencing return to work after ambulatory inguinal herniorrhaphy in Hong Kong. Ambulatory Surgery. 2001;9:25-28.
- 186 Schurz JW, Arregui ME, Hammond JC. Open vs. laparoscopic hernia repair. Analysis of costs, charges and outcomes. Surgical Endoscopy. 1998;9(12):1311-1317.
- 187 Schumpelick V. Does every hernia demand a mesh repair? A critical review. Hernia. 2001 Mar;5(1):5-8.
- 188 Robbins AW, Rutkow IM. Mesh plug repair and groin hernia surgery. Surg Clin North Am. 1998 Dec;78(6); 1008-1119.
- 189 Rutkow IM, Robbins AW. Classification systems and groin hernias. Surg Clin North Am. 1998 Dec;78(6); 1118-1125.
- 190 Swanstrom LL. Laparoscopic herniorrhaphy. Surg Clin North Am. 1998 Dec;78(6); 484-491.
- 191 Kumar A, Doran J, Batt ME et al. Results of inguinal canal repair in athletes with sports hernia. Journal of Royal College of Surgeon. Edinburgh. Jun 2002;47(3):561-565.
- 192 Bendavid R. Complications of groin hernia surgery. Surg Clin North Am. 1998 Dec;78(6); 1090-1103.
- 193 Kurzer M, Belsham PA. Kark AE. The Lichtenstein repair. Surg Clin North Am. 1998 Dec;78(6); 1026-1035.
- 194 Wantz GE. Giant prosthetic reinforcement of the visceral sac. The Stoppa groin hernia repair. Surg Clin North Am. 1998 Dec;78(6); 1076-1082.
- 195 Paajanen H. Lichtenstein inguinal herniorrhaphy under local infiltration anaesthesia as rapid outpatient procedure. Ann Chir Gynaecol. Suppl 2001;215:51-54.
- 196 Shulman AG, Amid PK, Lichtenstein IL. The safety of mesh repair for primary inguinal hernias: results of 3019 operations from five diverse surgical sources. Am Surg. Apr 1992;58(4):255-257.
- 197 Birth M, Friedman RL, Melullis M, Weiser HF. Laparoscopic transabdominal preperitoneal hernioplasty: results of 1000 consecutive cases. Journal of Laparoendoscopic Surgery. Oct 1996;6(5):293-300.
- 198 Buononato M, Pittiruti M, Maria G et al. Tension free hernia repair in "one day surgery". Experience of 1091 cases. Hepatogastroenterology. May-Jun 2002;49(45): 715-718.
- 199 Berndsen F, Peterson U, Montgomery A. Endoscopic repair of bilateral inguinal hernias short and late outcome. Hernia. Dec 2001; %(4): 192-195.
- 200 Haapaniemi S, Nilsson E. Recurrence and pain three years after groin hernia repair. Validation of postal questionnaire and selective physical examination as a method of follow-up. European Journal of Surgery. 2002; 168(1): 22-28.
- 201 Solorzano CC, Minter RM, Childers CC, Kilkenny JW. Prospective evaluation of the giant prosthetic reinforcement of the visceral sac for recurrent and complex bilateral inguinal hernias. American Journal of Surgery. 199;177:19-22.
- 202 Leibl BJ, Daubler P, Schmedt CG, Kraft K, Bittner R. Long-term results of a randomized clinical trial between laparoscopic hernioplasty and Shouldice repair. British Journal of Surgery. 2000; 87:780-783.
- 203 Leibl BJ, Schmedt CG, Ülrich M, Kraft K, Bittner R. Laparoscopic hernia repair the facts, but no fashion. Langenbeck's Archive of Surgery. 1999; 384: 302-311.

### References (Cont'd)

- 204 Kux M, Fuchsjager N, Schemper M. Shouldice is superior to Bassini inguinal herniorrhaphy. American Journal of Surgery. July 1994; 168(1): 15-18.
- 205 Hay JM, Boudet MJ, Fingerhut A et al. Shouldice inguinal hernia repair in the male adult: the gold standard ? A multicenter controlled trial in 1578 patients. Annals of Surgery. Dec 1995; 222(6): 719-727.
- 206 Sorensen LT, Friis E, Jorgensen T et al. Smoking is a risk factor for recurrence of groin hernia. World Journal of Surgery. 2002; 26: 397-400.
- 207 Lowham AS, Filipi CJ, Fitzgibbons RJ Jr et al. Mechanisms of hernia recurrence after preperitoneal mesh repair: traditional and laparoscopic. Annals of Surgery.1997 Apr;225(4):422-431.
- 208 Haapaniemi S, Gunnarson U, Nordin P et al. Reoperation after recurrent groin hernia repair. Annals of Surgery. 2001 Jul; 234(1):122-126.
- 209 O'Riordain DS, Kingsnorth AN. Audit of patient outcomes after herniorrhaphy. Surg Clin North Am. 1998 Dec;78(6); 1130-1137.
- 210 Vrijland WW, van den Tol MP, Luijendijk RW et al. Randomized clinical trial of nonmesh versus mesh repair of primary inguinal hernia. British Journal of Surgery. 2002; 89: 293-297.
- 211 Bay-Nielsen M, Nordin P, Nillson E et al. Operative findings in recurrent hernia after a Lichtenstein procedure. American Journal of Surgery. Aug 2001; 182(2): 134-136.
- 212 Vo Huu Le J, Buffler A, Rohr S et al. Long-term recurrence after laparoscopic surgery of inguinal hernias. Hernia. 2001; 5: 88-91.
- 213 Sarli L, Lusco DR, Sansebastiano G, Costi R et al. Simultaneous repair of bilateral inguinal hernias. A prospective, randomized study of open, tension free versus laparoscopic approach. Surgical Laparoscopy, Endoscopy and Percutaneous Techniques. 2001;4:262-267.
- 214 Bessell JR, Baxter P, Riddell P et al. A randomized controlled trial of laparoscopic extraperitoneal hernia repair as a day surgical procedure. Surgical Endoscopy. 1996;10:495-500.
- 215 .. Worker's Compensation Board of B.C. 2001 Statistics. Publications and Videos. Worker's Compensation Board 2002. Vancouver. BC.
- 216 Staubesand J, Ferner H, Hild WJ (eds). Sobota Atlas of Human Anatomy. Vol. 2. Thorax, abdomen, pelvis, lower extremities, skin. 10<sup>th</sup> English Edition. 1983. Urban and Schwarzenberg. Munich, Baltimore.
- 217 Agur AMR, Lee MJ. Grants Atlas of Anatomy. 9<sup>th</sup> ed. 1991. Williams and Wilkins. Baltimore.
- Worker's Compensation Board of Saskatchewan. Board Procedure Manual. Procedure # 37/86 (Amended 08/95). Subject: Injuries - Hernia. Document date 10/01/86.
- 219 .. Worker's Compensation Board of Alberta. Policy and Information Manual. Policy: 03-01 Part II, Application 9, BoD Resolution 02/05/29.
- 220 Rothman KJ, Lanes SF (eds). Causal inference. 1988. Chestnut Hill, MA : Epidemiology Resources.

# **REFERENCES (ALPHABETIC ORDER)**

- 94 ...Editorial. British hernias. The Lancet 1985 May 11:1(8437);1080-1081.
- 215 ... Worker's Compensation Board of B.C. 2001 Statistics. Publications and Videos. Worker's Compensation Board 2002. Vancouver. BC.
- 218 .. Worker's Compensation Board of Saskatchewan. Board Procedure Manual.
   Procedure # 37/86 (Amended 08/95). Subject: Injuries Hernia. Document date 10/01/86.
- 219 .. Worker's Compensation Board of Alberta. Policy and Information Manual. Policy: 03-01 Part II, Application 9, BoD Resolution 02/05/29.
- 97 Abramson JH, Gofin J, Hopp C, Makler A, Epstein LM. The epidemiology of inguinal hernia. A survey in western Jerusalem. J Epidemiol Community Health. 1978 Mar;32(1):59-67.
- 107 Abrahamson J. Etiology and pathophysiology of primary and recurrent groin hernia formation. Surgical Clinics of North America. 1998 Dec;78(6):953-972.
- 217 Agur AMR, Lee MJ. Grants Atlas of Anatomy. 9<sup>th</sup> ed. 1991. Williams and Wilkins. Baltimore.
- 30 Aitola P, Airo I, Matikainen M. Laparoscopic versus open preperitoneal inguinal hernia repair: a prospective randomized trial. Ann Chir Gynaecol. 1998;87(1):22-5.
- Akin ML, Batkin A, Nogay A. Prevalence of Inguinal Hernia in otherwise Healthy Males of 20 to 22 years of age. JR Army Med Corps 1997: 143: 101-102.
- 174 Ambach R, Weiss W, Sexton JL, Russo A. Back to work more quickly after an inguinal hernia repair. Military Medicine. 2000;165(10):747-750.
- 66 Avisse C, Delattre JF, Flament JB. The inguinofemoral area from a laparoscopic standpoint. History, anatomy, and surgical applications. Surg Clin North Am. 2000 Feb;80(1):35-48.
- 61 Baker DM, Rider MA, Fawcett AN. When to return to work following a routine inguinal hernia repair: are doctors giving the correct advice? J R Coll Surg Edinb. 1994 Feb;39(1):31-3.
- 116 Barkun JS, Wexler MJ, Hinchey EJ, Thibeault D, Meakins JL. Laparoscopic versus open inguinal herniorrhaphy: Preliminary results of a randomized controlled trial. Surgery 1995 Oct;118(4):703-9; discussion 70.
- 103 Barkun JS, Keyser EJ, Wexler MJ, Fried GM, Hinchey EJ, Fernandez M, Meakins JL. Short-term outcomes in open vs. laparoscopic herniorrhaphy: confounding impact of worker's compensation on convalescence. Journal of Gastrointestinal Surgery. 1999;3:575-582.
- 33 Barth RJ Jr, Burchard KW, Tosteson A, Sutton JE Jr, Colacchio TA, Henriques F, Howard R, Steadman S. Short-term outcome after mesh or shouldice herniorrhaphy: a randomized, prospective study. Surgery. 1998 Feb;123(2):121-6.
- 90 Barwell NJ. Recurrence and early activity after groin hernia repair. Lancet. 1981 Oct 31;2(8253):985.
- 119 Bassini E. Ueber die behandlung des lesitenbruches. Archiv fur klinische chirurgie. 1890;40:429-476.
- 211 Bay-Nielsen M, Nordin P, Nillson E et al. Operative findings in recurrent hernia after a Lichtenstein procedure. American Journal of Surgery. Aug 2001; 182(2): 134-136.
- 38 Beets GL, Oosterhuis KJ, Go PM, Baeten CG, Kootstra G. Longterm followup (12-15 years) of a randomized controlled trial comparing Bassini-Stetten, Shouldice, and high ligation with narrowing of the internal ring for primary inguinal hernia repair. J Am Coll Surg 1998 Mar;186(3):372-3.

- 14 Beets GL; Dirksen CD; Go PM, Geisler FE; Baeten CG; Kootstra G. Open or Laparoscopic preperitoneal mesh repair for recurrent inguinal hernia? A randomized controlled trial. Surg Endosc 1999 Apr;13(4):323.7
- 83 Bellis CJ. Immediate return to unrestricted work after inguinal herniorrhaphy. Personal experiences with 27,267 cases, local anesthesia, and mesh. Int Surg. 1992 Jul-Sep;77(3):167-9.
- 75 Bendavid R. The Shouldice technique: a canon in hernia repair. Can J Surg. 1997 Jun; 40(3): 199-205, 207.
- 192 Bendavid R. Complications of groin hernia surgery. Surg Clin North Am. 1998 Dec;78(6); 1090-1103.
- 118 Benoit J, Champault G, Lauroy J, Rizk N, Boutelier P. Traitement laparoscopique des hernies de l'aine Evaluation de la douleur postoperatoire. Chirurgie. 1994-1995;120:455-459.
- 199 Berndsen F, Peterson U, Montgomery A. Endoscopic repair of bilateral inguinal hernias short and late outcome. Hernia. Dec 2001; %(4): 192-195.
- 214 Bessell JR, Baxter P, Riddell P et al. A randomized controlled trial of laparoscopic extraperitoneal hernia repair as a day surgical procedure. Surgical Endoscopy. 1996;10:495-500.
- 197 Birth M, Friedman RL, Melullis M, Weiser HF. Laparoscopic transabdominal preperitoneal hernioplasty: results of 1000 consecutive cases. Journal of Laparoendoscopic Surgery. Oct 1996;6(5):293-300.
- 198 Buononato M, Pittiruti M, Maria G et al. Tension free hernia repair in "one day surgery". Experience of 1091 cases. Hepatogastroenterology. May-Jun 2002;49(45): 715-718.
- 89 Bourke JB, Lear PA, Taylor M. Effect of early return to work after elective repair of inguinal hernia: Clinical and financial consequences at one year and three years. Lancet. 1981 Sep 19;2(8247):623-5.
- 104 Brooks DC. A Prospective Comparison of Laparoscopic and Tension-Free Open Herniorrhaphy. ARCH Surg/Vol 129. 1994 Apr;129(4):361-6.
- 13 Callesen T, Bech K, Andersen J, Nielsen R, Roikjaer O, Kehlet H. Pain after primary inguinal herniorrhaphy: influence of surgical technique. J Am Coll Surg. 1999 Apr;188(4):355-9.
- 84 Callesen T, Klarskov B, Bech K, Kehlet H. Short convalescence after inguinal herniorrhaphy with standardized recommendations: duration and reasons for delayed return to work. Eur J Surg. 1999 Mar;165(3):236-41.
- 55 Carbonell JF, Sanchez JL, Peris RT, Ivorra JC, Del Bano MJ, Sanchez CS, Arraez JI, Greus PC. Risk factors associated with inguinal hernias: a case control study. Eur J Surg. 1993 Sep; 159(9): 481-6.
- 36 Champault GG, Rizk N, Catheline JM, Turner R, Boutelier P. Inguinal hernia repair: totally preperitoneal laparoscopic approach versus Stoppa operation: randomized trial of 100 cases. Surg Laparosc Endosc. 1997 Dec;7(6):445-50.
- 120 Champault G, Benoit J, Lauroy J, Rizk N, Boutelier P. Inguinal hernias in adults. Chirurgie laparoscopic versus Shouldice operations. Chirurgie 1994;48(11):1003-8.
- 130 Chan A.C, Lee T.W, Ng K.W, Chung S.C, Li A.K. Early results of laparoscopic intraperitoneal onlay mesh repair for inguinal hernia. Butterworth-Heinemann For The British Journal of Surgery Soc. Guildford 1994, 81, 1761 1762
- 58 Chari R, Chari V, Eisenstat M, Chung R. A case controlled study of laparoscopic incisional hernia repair. Surg Endosc. 2000 Feb;14(2):117-9.

- 51 Christensen J, Miftakhov R. Hiatus hernia: a review of evidence for its origin in esophageal longitudinal muscle dysfunction. Am J Med. 2000 Mar 6;108 Suppl 4a:3S-7S.
- 57 Chung RS, Rowland DY. Meta-analyses of randomized controlled trials of laparoscopic vs conventional inguinal hernia repairs. Surg Endosc. 1999 Jul;13(7):689-94.
- 148 Cochrane Collaboration Document. Webb K, *et al.* Site. Laparoscopic techniques vs open techniques for inguinal hernia repair. Cochrane Collaboration Web Site. Updated Nov 2001.
- 70 Collaboration EH. Laparoscopic compared with open methods of groin hernia repair: systematic review of randomized controlled trials. Br J Surg. 2000 Jul;87(7):860-7.
- 71 Collaboration EH. Mesh compared with non-mesh methods of open groin hernia repair: systematic review of randomized controlled trials. Br J Surg. 2000 Jul;87(7):854-9.
- 96 Conner WT, Peacock EE Jr. Some studies on the etiology of inguinal hernia. Am J Surg. 1973 Dec;126(6):732-5.
- 134 Cornell RB, Kerlakian GM. Early Complications and Outcomes of the Current Technique of Transperitoneal Laparoscopic Herniorrhaphy and a Comparison to the Traditional Open Approach. Am. J. Surgery Volume 168, September 1994.
- 68 Crawford DL, Phillips EH. Laparoscopic repair and groin hernia surgery. Surg Clin North Am. 1998 Dec;78(6):1047-62.
- 140 Damamme A, Samama G, D'Alche-Gautier, Chanavel N, Brefort JL, Le Roux Y. Medico-economic evaluation of treatment of inguinal hernia: Shouldice vs laparoscopic. Chirurgie 1998;52(1):11-6.
- 47 Damschenn DD, Landercasper J, Cogbill TH, Stolee RT. Acute traumatic abdominal hernia. A case report. J Trauma. 1994 Feb;36(2):273-6.
- 141 Danielsson P; Isacson S; Hansen MV. Randomised Study of Lichtenstein Compared with Shouldice Inguinal Hernia Repair by Surgeons in Training. 1999 Scandinavian University Press. ISSN 1102-4151.
- 105 Davis P. The causation of hernia by weight/lifting. Lancet 1959; 2():155-157.
- 26 de los Santos AR, Di Girolamo G, Marti ML. Efficacy and tolerance of lysine clonixinate versus paracetamol/codeine following inguinal hernioplasty. Int J Tissue React. 1998;20(2):71-81.
- 88 Dirksen CD, Ament A, Beets GL, Go PY, Baeten CG, Kootstra G. Cost Effectiveness of Open Versus Laparoscopic Repair for Primary Inguinal Hernia. Int J Technol Assess Health Care. 1998; 14():472-483.
- 22 Dirksen CD, Beets GL, Go PM, Geisler FE, Baeten CG, Kootstra G. Bassini repair compared with laparoscopic repair for primary inguinal hernia: a randomized controlled trial. Eur J Surg. 1998 Jun;164(6):439-47.
- 34 Donahue P. Theoretics aspects of hernia. Hernia (4<sup>th</sup> ed.) JB Lippincott Co. Philadelphia. 1995. pp. 73-82.
- 8 Felix EL, Michas CA, Gonzalez MH Jr. Laparoscopic hernioplasty: TAPP vs TEP. Surg Endosc. 1995;9:984-989.
- 98 Felix EL, Michas CA, Gonzalez MH Jr. Laparoscopic hernioplasty: why does it work? Surg Endosc. 1997 Jan;11(1):36-41.
- 106 Felix EL, Michas CA, Gonzalez MH Jr. Laparoscopic herniorrhaphy. Transabdominal preperitoneal floor repair. Surgical Endoscopy. 1994 Febr;8(2):100-103.

- 28 Felix P, Ventadoux Y, Guerineau JM. Outpatient management, patient comfort and satisfaction of 100 consecutive inguinal hernias treated by Shouldice procedures with steel wire under local anesthesia (article in French). Ann Chir. 1999;53(5):387-396.
- 111 Ferzli G, Massaad A, Alberta P, Worth MH,Jr. Endoscopic Extraperitoneal Herniorhaphy versus Convention Hernia Repair: A Comparative Study. Current Surgery Vol 50/No.4 1993;50(4):291-4.
- 11 Ferzli GS, Frezza EE, Pecoraro AM Jr, Ahern KD. Prospective randomized study of stapled versus unstapled mesh in a laparoscopic preperitoneal inguinal hernia repair. J Am Coll Surg. 1999 May;188(5):461-5.
- 135 Filipi CJ, Gaston-Johansson F, McBride PJ, Murayama K, Gerhardt J, Cornet DA, Lund RJ, Hirai D, Graham R, Patil K, Fitzgibbons R, Gaines Jr RD. An assessment of pain and return to normal activity. Laparoscopic herniorrhaphy vs open tension-free Lichtenstein repair. Surgical Endoscopy 1996 Oct;10(10):983-6.
- 179 Fleming WR, Elliot TB, Jones RMcL, Hardy KJ. Randomized clinical trial comparing totally extraperitoneal inguinal hernia repair with the Shouldice technique. British Journal of Surgery. 2001;88:1183-1188.
- 79 Flich J, Alfonso JL, Delgado F, Prado MJ, Cortina P. Inguinal hernia and certain risk factors. Eur J Epidemiol. 1992 Mar;8(2):277-82.
- 131 Friis E, Lindahl F. The Tension-free Hernioplasty in a Randomized Trial. The American Journal of Surgery. Volume 172 October 1996.
- 108 Ganchi PA, Orgill DP. Autopenetrating hernia: a novel form of traumatic abdominal wall hernia-case report and review of the literature. Journal of Trauma. 1996 Dec;41(6):1064-1066.
- 142 Geis WP, Crafton WB,Novak MJ,Malago M. Laparoscopic herniorrhaphy: Results and technical aspects in 450 consecutive procedures. Surgery October 1993Volume 114, No. 4.
- 6 Go PM. Overview of randomized trials in laparoscopic inguinal hernia repair. Semin Laparosc Surg. 1998 Dec;5(4):238-41.
- 149 Gontarz W. A comparison of two 'tension free' inguinal hernia repair methods laparoscopic hernioplasty vs anterior mesh technique. The British Journal of Surgery. 998 Vol.85(supplement 2):101.
- 150 Goodwin JS, Traverso, LW. A prospective cost and outcome comparison of inguinal hernia repairs. Laparoscopic transabdominal preperitoneal versus open tension-free preperitoneal. Surgical Endoscopy. 1995 Sep;9(9):981-3.
- 200 Haapaniemi S, Nilsson E. Recurrence and pain three years after groin hernia repair. Validation of postal questionnaire and selective physical examination as a method of follow-up. European Journal of Surgery. 2002; 168(1): 22-28.
- 208 Haapaniemi S, Gunnarson U, Nordin P et al. Reoperation after recurrent groin hernia repair. Annals of Surgery. 2001 Jul; 234(1):122-126.
- 205 Hay JM, Boudet MJ, Fingerhut A et al. Shouldice inguinal hernia repair in the male adult: the gold standard ? A multicenter controlled trial in 1578 patients. Annals of Surgery. Dec 1995; 222(6): 719-727.
- 125 Hawasly A. Laparoscopic inguinal herniorrhaphy: the mushroom plug repair. Surgical Laparoscopy and Endoscopy. 1992 Jun; 2(2):111-116.
- 4 Hay JM, Boudet MJ, Fingerhut A, *et al*, and the French Association for Surgical Research. Shouldice hernia repair had a lower recurrence rate than Bassini or Cooper ligament (McVay) repair. Evidence-Based Medicine. 1996 May-June; 1:119.

- 43 Heikkinen T, Haukipuro K, Leppala J, Hulkko A. Total costs of laparoscopic and lichtenstein inguinal hernia repairs: a randomized prospective study. Surg Laparosc Endosc. 1997 Feb;7(1):1-5.
- 20 Heikkinen TJ, Haukipuro K, Hulkko A. A cost and outcome comparison between laparoscopic and Lichtenstein hernia operations in a day-case unit. A randomized prospective study. Surg Endosc. 1998 Oct;12(10):1199-203.
- 17 Heikkinen TJ, Haukipuro K, Koivukangas P, Hulkko A. A prospective randomized outcome and cost comparison of totally extraperitoneal endoscopic hernioplasty versus Lichtenstein hernia operation among employed patients. Surg Laparosc Endosc. 1998 Oct;8(5):338-44.
- 87 Heikkinen TJ, Haukipuro K, Leppala J, Hulkko A. Total Costs of Laparoscopic and Lichtenstein Inguinal Hernia Repairs: A Randomized Prospective Study Surgical Laparoscopy & Endoscopy Vol. 7, No. 1, pp. 1-5 1997.
- 10 Hilgert RE, Dorner A, Wittkugel O. Comparison of polydioxanone (PDS) and polypropylene (Prolene) for Shouldice repair of primary inguinal hernias: a prospective randomized trial. Eur J Surg. 1999 Apr;165(4):333-8.
- 124 Himpens JM. Laparoscopic hernioplasty using self-expandable (umbrella like) proesthetic Patch. Surgical Laparoscopy and Endoscopy. 1992 Dec;2(4):312-316.
- 132 Johansson B, Hallerback B, Glise H, Anesten B, Smedberg S. Laparoscopic Mesh Versus Open Preperitoneal Mesh Versus Conventional Technique for Inguinal Hernia Repair. A Randomized Multicenter Trial (SCUR Hernia Repair Study). Annals of Surgery Vol.230, No.2: 225-231 1999.
- 177 Jones KR, Burney RE, Peterson M, Christy B. Surgical Outcomes research. Return to work after inguinal hernia repair. Surgery. 2001; 129:128-135.
- 12 Juul P, Christensen K. Randomized clinical trial of laparoscopic versus open inguinal hernia repair. Br J Surg. 1999 Mar;86(3):316-9.
- 50 Kahn AM, Hamlin JA, Thompson JE. The etiology of the adult indirect inguinal hernia: revisited. Am Surg. 1997 Nov;63(11):967-9.
- 39 Kald A, Anderberg B, Carlsson P, Park PO, Smedh K. Surgical outcome and costminimisation-analyses of laparoscopic and open hernia repair: a randomized prospective trial with one year follow up. Eur J Surg. 1997 Jul;163(7):505-10.
- 117 Kald A, Domeij E, Landin S, Wiren M, Anderberg B. Laproscopic hernia repair in patients with bilateral groin hernias. European Journal of Surgery. 2000; 166:210-212.
- 127 Kald A; Smedh K; Anderberg B. Laparoscopic Groin Hernia Repair: results of 200 consecutive herniorraphies. Br.J. Surg. 1995;82: 618-620.
- 46 Kallay N, Crim L, Dunagan DP, Kavanagh PV, Meredith W, Hapon. Massive left diphragmatic separation and rupture. South Med J. 2000 Jul;93(7):729-31.
- 65 Kang SK, Burnett CA, Freund E, Sestito J. Hernia: is it a work-related condition? Am J Ind Med. 1999 Dec;36(6):638-44.
- 176 Kark AE, Kurzer MN, Belsham PA. Three thousand one hundred seventy-five primary inguinal hernia repairs: advantages of ambulatory open mesh repair using local anesthesia. Journal of the American College of Surgeons. 1998;186:447-456.
- 40 Khan Y, Fitzgerald P, Walton M. Assessment of the postoperative visit after routine inguinal hernia repair: a prospective randomized trial. J Pediatr Surg. 1997 Jun;32(6):892-3.
- 16 Khoury N. A randomized prospective controlled trial of laparoscopic extraperitoneal hernia repair and mesh-plug hernioplasty: a study of 315 cases. J Laparoendosc Adv Surg Tech A. 1998 Dec;8(6):367-72.

- 173 Kiruparan P and Pettit SH. Prospective audit of 200 patients undergoing laparoscopic inguinal hernia repair with follow-up from 1 to 4 years. Journal of Royal College of Surgeon. Edinburg. 1998 Febr;43:13-16.
- 15 Kingsley D, Vogt DM, Nelson MT, Curet MJ, Pitcher DE. Laparoscopic intraperitoneal onlay inguinal herniorrhaphy. Am J Surg. 1998 Dec;176(6):548-53.
- 92 Koninger J.S., Oster M., Butters M. Leistenhernienversorgung Ein Vergleich gangiger Verfahren. Chirurg(1998) 69:1340-1344.
- 180 Koukourou A, Lyon W, Rice J, Wattchow DA. Prospective randomized trial of polypropylene mesh compared with nylon darn in inguinal hernia repair. British Journal of Surgery. 2001;88:931-934.
- 37 Kovacs JB, Gorog D, Szabo J, Fehervari I, Jaray J, Perner F. Prospective randomized trial comparing Shouldice and Bassini-Kirschner operation technique in primary inguinal hernia repair. Acta Chir Hung. 1997;36(1-4):179-81.
- 42 Kozol R, Lange PM, Kosir M, Beleski K, Mason K, Tennenberg S, Kubinec SM, Wilson RF. A prospective, randomized study of open vs laparoscopic inguinal hernia repair. An assessment of postoperative pain. Arch Surg. 1997 Mar;132(3):292-5.
- 77 Krahenbuhl L, Schafer M, Feodorovici MA, Buchler MW. Laparoscopic hernia surgery: an overview. Dig Surg. 1998;15(2):158-66.
- 191 Kumar A, Doran J, Batt ME et al. Results of inguinal canal repair in athletes with sports hernia. Journal of Royal College of Surgeon. Edinburgh. Jun 2002;47(3):561-565.
- 193 Kurzer M, Belsham PA. Kark AE. The Lichtenstein repair. Surg Clin North Am. 1998 Dec;78(6); 1026-1035.
- 204 Kux M, Fuchsjager N, Schemper M. Shouldice is superior to Bassini inguinal herniorrhaphy. American Journal of Surgery. July 1994; 168(1): 15-18.
- 178 Lafferty PM, Malinowska A, Pelta D. Lichtenstein inguinla hernia repair in a primary healthcare setting. British Journal of Surgery. 1999;85:793-796.
- 185 Lau H, Lee F, Poon J. Clinical factors influencing return to work after ambulatory inguinal herniorrhaphy in Hong Kong. Ambulatory Surgery. 2001;9:25-28.
- 91 Lawrence K, McWhinnie D, Goodwin A, Doll H, Gordon A, Gray A, Britton J, Collin J. Randomised controlled trial of laparoscopic versus open repair of inguinal hernia: early results. BMJ. 1995 Oct 14;311(7011):981-5.
- 151 Lawrence K, McWhinnie D, Goodwin A, Gray A, Gordon J, Storie J, Britton J, Collin J. An economic evaluation of laparoscopic versus open inguinal hernia repair. Journal of Public Health Medicine 1996 Mar;Vol.18(1):41-48.
- 152 Lawrence K, McWhinnie D, Jenkinson C, Coulter A. Quality of life in patients undergoing inguinal hernia repair. Ann R Coll Surgery England. 1997 Jan;79(1):40-5.
- 144 Leibl B, Daubler J, Schwarz J, Ulrich M, Bittner R. Standardisierte laparoskopische Hernioplastik vs. Shouldice-Reparation. Chirurg (1995) 66: 895-898.
- 202 Leibl BJ, Daubler P, Schmedt CG, Kraft K, Bittner R. Long-term results of a randomized clinical trial between laparoscopic hernioplasty and Shouldice repair. British Journal of Surgery. 2000; 87:780-783.
- 203 Leibl BJ, Schmedt CG, Ulrich M, Kraft K, Bittner R. Laparoscopic hernia repair the facts, but no fashion. Langenbeck's Archive of Surgery. 1999; 384: 302-311.
- 78 Lerut J, Foxius A, Collard A. Evaluation criteria of inguinal hernia repair. Acta Chir Belg. 1998 Jun; 98(3):127-31.
- 100 Lichtenstein IL, Shulman AG, Amid PK. The cause, prevention and treatment of recurrent groin hernia. Surgical Clinic of North America. 1993 June;73(3):529-544.

- 112 Lichtenstein IL, Shore JM. Exploding the myths of hernia repair. American Journal of Surgery. 1976 Sept;132(3):307-315.
- 41 Liem MS, van der Graaf Y, van Steensel CJ, Boelhouwer RU, Clevers GJ, Meijer WS, Stassen LP, Vente JP, Weidema WF, Schrijvers AJ, van Vroonhoven TJ. Comparison of conventional anterior surgery and laparoscopic surgery for inguinal-hernia repair. N Engl J Med. 1997 May 29;336(22):1541-7.
- Liem MS, van der Graaf Y, Zwart RC, Geurts I, van Vroonhoven TJ. A randomized comparison of physical performance following laparoscopic and open inguinal hernia repair. The Coala Trial Group. Br J Surg. 1997 Jan;84(1):64-7.
- 153 Liem MS, Der Graaf YV, Van Steensel CJ, Boelhouwer RU, Clevers G-J, Meijer WS, Stassen LPS, Vente JP, Weidema WF, Shrijvers AJP, Van Vroonhover Th.JMV. Sneller herstel en minder recidieven na laparoscopische liebreukoperatic dan na conventionele; een prospectief gerandomixeerd onderzoek. Ned Tijdschr Geneeskd. 1997 July 19;141(29).
- 154 Liem MS, Halsema JA, van der Graaf Y, Schrijvers AJ, van Vroonhoven TJMV; on behalf of the Coala trial group. Cost-effectiveness of Extraperitoneal Laparoscopic Inguinal Hernia Repair: A Randomized Comparison With Conventional Herniorrhaphy. Annal of Surgery. 1997 Dec;226(6):668-75; discussion 6.
- 155 Liem MSL, Vroonhoven TJMV. Laparoscopic inguinal hernia repair. Br J. Surg. 1996 Sep;83(9):1197-1204.
- 52 Liem MS, van der Graaf Y, Zwart RC, Geurts I, van Vroonhoven TJ. Risk factors for inguinal hernia in women: a case-control study. The Coala Trial Group. Am J Epidemiol. 1997 Nov 1;146(9):721-6.
- 156 Liem MS, van Steensel CJ, Boelhouwer RU, Weidema WF, Clevers G, Meijer WS, Vente JP, de Vries LS, van Vroonhoven TJMV. The Learning Curve for Totally Extraperitoneal Laparoscopic Inguinal Hernia Repair. American Journal Surgery. 1996 Feb;171(2):281-5.
- 183 Lorenz D, Stark E, Oestrich K, Richter A. Laparoscopic hernioplasty versus conventional hernioplasty (Shouldice): results of a prospective randomized trial. World Journal of Surgery. 2000;24:739-746.
- 207 Lowham AS, Filipi CJ, Fitzgibbons RJ Jr et al. Mechanisms of hernia recurrence after preperitoneal mesh repair: traditional and laparoscopic. Annals of Surgery.1997 Apr;225(4):422-431.
- 157 Lukaszczyk JJ, Preletz RJ, Morrow GJ, Lange MK, Tachovsky TJ, Krall JM. Laparoscopic herniorrhaphy versus traditional open repair at a community hospital. Journal of Laparoendoscopic Surgery. 1996 Aug;6(4):203-8.
- 126 Maddern GJ, Rudkin G, Bessell JR, Devitt P, Ponte L. A comparison of Laparoscopic and open hernia repair as a day surgical procedure. Surgical Endoscopy. 1994 Dec;8(12):1404-8.
- 158 Maddern GJ. Laparoscopic versus open inguinal repair. The British Journal of Surgery. 1993;80(Supplement):38-9.
- 181 Marre P, Damas JM, Penchet A, Blum D, Pelissier EP. Tension-free procedures: progress in the treatment of inguinal hernia (article in French). Presse Med. 2001 March;30(12):577-580.
- 19 McGillicuddy JE. Prospective randomized comparison of the Shouldice and Lichtenstein hernia repair procedures. Arch Surg. 1998 Sep;133(9):974-8.
- 72 McGreevy JM. Groin hernia and surgical truth. Am J Surg. 1998 Oct;176(4):301-4.

- 86 Melis P, van der Drift DG, Sybrandy R, Go PM. High recurrence rate 12 years after primary inguinal hernia repair. Eur J Surg. 2000 Apr;166(4):313-4.
- 69 Memon MA, Fitzgibbons RJ Jr. Assessing risks, costs, and benefits of laparoscopic hernia repair. Annu Rev Med. 1998;49:95-109.
- 62 Memon MA, Rice D, Donohue JH. Laparoscopic herniorrhaphy. J Am Coll Surg. 1997 Mar;184(3):325-35.
- 143 Merello J, Guerra, G., Madriz, A.J., Guera, G. Laparoscopic TEP Versus Open Lichtenstein Hernia Repair. Randomized Trial. Emanuel Library.
- 175 Metzger J, Lutz N, Laidlaw I. Guidelines for inguinal hernia repair in everyday practice. Annal of the Royal College of Surgeon. England. 2001;83:209-214.
- 59 Millikan KW, Deziel DJ. The management of hernia. Considerations in cost effectiveness. Surg Clin North Am. 1996 Feb;76(1):105-16.
- 122 Millikan KW, Kosik ML, Doolas A. A prospective comparison of transabdominal preperitoneal laparoscopic hernia repair versus traditional open hernia repair in a university setting. Surgical Laparoscopy & Endoscopy. 1994 Aug;4(4):247-53.
- 24 Mills IW, McDermott IM, Ratliff DA. Prospective randomized controlled trial to compare skin staples and polypropylene for securing the mesh in inguinal hernia repair. Br J Surg. 1998 Jun;85(6):790-2.
- 7 Miltenburg DM, Nuchtern JG, Jaksic T, Kozinetz CA, Brandt ML. Meta-analysis of the risk of metachronous hernia in infants and children. Am J Surg. 1997 Dec;174(6):741-4.
- 31 Mixter CG 3rd, Meeker LD, Gavin TJ. Preemptive pain control in patients having laparoscopic hernia repair: a comparison of ketorolac and ibuprofen. Arch Surg. 1998 Apr;133(4):432-7.
- 136 MRC Laparoscopic Groin Hernia Trial Group. Laparoscopic versus open repair of groin hernia: a randomised comparison. Lancet. 1999 July;Vol.354(9174):185-90.
- 160 Newman III L, Eubanks S, Mason E, Duncan TD. Is laparoscopic herniorrhaphy an effective alternative to open hernia repair? Journal of Laparoendoscopic Surgery. 1993; 3(2): 121- 128
- 99 Nyhus LM, Condon RE. Hernia. 4th ed. J.B. Lippincott. Philadelphia 1995.
- 23 Oakley MJ, Smith JS, Anderson JR, Fenton-Lee D. Randomized placebo-controlled trial of local anaesthetic infusion in day-case inguinal hernia repair. Br J Surg. 1998 Jun;85(6):797-9.
- 74 Oishi AJ, Gardiner BN, Furumoto N, Machi J, Oishi RH. Laparoscopic inguinal herniorrhaphy: the new gold standard of hernia repair? Hawaii Med J. 1998 Nov;57(11):700-3.
- 18 O'Riordain DS, Kelly P, Horgan PG, Keane FB, Tanner WA. A randomized controlled trial of extraperitoneal bupivacaine analgesia in laparoscopic hernia repair. Am J Surg. 1998 Sep ; 176 (3):254-7.
- 67 O'Riordan DC, Kingsnorth AN. Audit of patient outcomes after herniorrhaphy. Surg Clin North Am. 1998 Dec;78(6):1129-39, viii-ix.
- 102 O'Riordain DS, Kelly P, Horgan PG, Keane FB, Tanner WA. Laparoscopic extraperitoneal inguinal hernia repair in the day-care setting. Surgical Endoscopy. 1999 Sept;13(9):914-917.
- 209 O'Riordain DS, Kingsnorth AN. Audit of patient outcomes after herniorrhaphy. Surg Clin North Am. 1998 Dec;78(6); 1130-1137.
- 195 Paajanen H. Lichtenstein inguinal herniorrhaphy under local infiltration anaesthesia as rapid outpatient procedure. Ann Chir Gynaecol. Suppl 2001;215:51-54.

- 27 Paganini AM, Lezoche E, Carle F, Carlei F, Favretti F, Feliciotti F, Gesuita R, Guerrieri M, Lomanto D, Nardovino M, Panti M, Ribichini P, Sarli L, Sottili, M, Tamburini A, Taschieri A. A randomized, controlled, clinical study of laparoscopic vs open tension-free inguinal hernia repair. Surg Endosc. 1998 Jul;12(7):979-986.
- 139 Paget GW. Laparoscopic inguinal herniorrhaphy. A personal audit of 222 hernia repairs. The Medical Journal of Australia. Vol 161, 15 August 1994.
- 76 Pans A, Pierard GE, Albert A, Desaive C. Adult groin hernias: new insight into their biomechanical characteristics. Eur J Clin Invest. 1997 Oct;27(10):863-8.
- 184 Papachristou EA, Mitselou MF, Finokaliotis ND. Surgical outcome and hospital cost analyses of laparoscopic and open tension-free hernia repair. Hernia. 2002;6:68-72
- 115 Payne JH, Grininger LM, Izawa MT, Podoll EF, Lindahl PJ, Balfour J. Laparoscopic or Open Inguinal Herniorrhaphy? A randomized prospective trial. Arch Surg. 1994 Sep;129(9): 973-9; discussion 97.
- 93 Peacock EE Jr, Madden JW. Studies on the biology and treatment of recurrent inguinal hernia. II. Morphological changes. Ann Surgery. 1974 May;179(5):567-71.
- 159 Picchio M, Lombardi A, Zolovkins A, Mihelsons M, La Torre G. Tension-free Laparoscopic and Open Hernia Repair: Randomized Controlled Trial for Early Results. World Journal of Surgery. 1999 Oct;23(10):1004-7; discussion 1.
- 145 Pirski MI; Gacyk W; Witkowski P; Kostro J; Kot J. Operacje Mesh-Plug W Leczeniu Przepuklin Pachwinowych. Badania Randomizowane. [Mesh-plug operation for treating inguinal hernia..] Chirurgia
- 133 Prior MJ, Williams EV, Shukla HS, Phillips S, Vig S, Lewis M. Prospective randomized controlled trial comparing Lichtenstein with modified Bassini repair of inguinal hernia. J R Coll Surg Edinb. 1998 Apr;43(2):82-6.
- 161 Ramon JM, Carulla X, Hidalgo JM, Navarro M, Ferrer M, Ortega JMS. Study of quality of life in relation with the health after the surgery of the endoscopic inguinal hernia vs conventional. The British Journal of Surgery. 1998;85(S 2):18.
- 60 Rider MA, Baker DM, Locker A, Fawcett AN. Return to work after inguinal hernia repair. Br J Surg. 1993 Jun;80(6):745-6.
- 63 Robertson GS, Burton PR, Haynes IG. How long do patients convalesce after inguinal herniorrhaphy? Current principles and practice. Ann R Coll Surg Engl. 1993 Jan;75(1):30-3.
- 188 Robbins AW, Rutkow IM. Mesh plug repair and groin hernia surgery. Surg Clin North Am. 1998 Dec;78(6); 1008-1119.
- 45 Rogers FB, Leavitt BJ, Jensen PE. Traumatic transdiaphragmatic intercostal hernia secondary to coughing: case report and review of the literature. J Trauma. 1996 Nov;41(5):902-3.
- 114 Ross APJ. Aspects of treatment. Incidence of inguinal hernia recurrence. Effect of time off work after repair. Annals of the Royal College of Surgeons of England. 1975:57;326-328.
- 220 Rothman KJ, Lanes SF (eds). Causal inference. 1988. Chestnut Hill, MA : Epidemiology Resources.
- 137 Rubio PA. Laparoscopic Intraperitoneal Hernioplasty. International Surgery 1994; 79(4); 293-295.
- 162 Rutkow IM, Robbins AW. Demographic, Classificatory, And Socioeconomic Aspects of Hernia Repair in the United States. Surg. Clinics of North Am. Vol.73(3);June 1993:413-426.

- 101 Rutkow IM. Epidemiologic, Economic, and Sociologic Aspects of Hernia Surgery in the United States in the 1990s. Surg. Clinics of North Am. 1998 Dec;78(6):941-951.
- 189 Rutkow IM, Robbins AW. Classification systems and groin hernias. Surg Clin North Am. 1998 Dec;78(6); 1118-1125.
- 21 Saff GN, Marks RA, Kuroda M, Rozan JP, Hertz R. Analgesic effect of bupivacaine on extraperitoneal laparoscopic hernia repair. Anesth Analg. 1998 Aug;87(2):377-81.
- 53 Sahdev P, Garramone RR Jr, Desani B, Ferris V, Welch JP. Traumatic abdominal hernia: report of three cases and review of the literature. Am J Emerg Med. 1992 May;10(3):237-41.
- 64 Salcedo-Wasicek MC, Thirlby RC. Postoperative course after inguinal herniorrhaphy. A case-controlled comparison of patients receiving workers' compensation vs patients with commercial insurance. Arch Surg. 1995 Jan;130(1):29-32.
- 73 Sandblom G, Gruber G, Kald A, Nilsson E. Audit and recurrence rates after hernia surgery Eur J Surg. 2000 Feb;166(2):154-8.
- 35 Sarli L, Pietra N, Choua O, Costi R, Cattaneo G. Laparoscopic hernia repair: a prospective comparison of TAPP and IPOM techniques. Surg Laparosc Endosc. 1997 Dec;7(6):472-6.
- 213 Sarli L, Iusco DR, Sansebastiano G, Costi R et al. Simultaneous repair of bilateral inguinal hernias. A prospective, randomized study of open, tension free versus laparoscopic approach. Surgical Laparoscopy, Endoscopy and Percutaneous Techniques. 2001;4:262-267.
- 95 Sayad P, Hallak A, Ferzli G. Laparoscopic herniorrhaphy: review of complications and recurrence. Journal of Laparoendoscopic and advanced surgical techniques. 1998;8(1):3-10.
- 9 Schmedt CG, Daubler P, Leibl BJ, Kraft K, Bittner R. Laparoscopic Hernia Repair Study Team. Simultaneous bilateral laparoscopic inguinal hernia repair. An analysis of 1336 consecutive cases at a single center. Surgical Endoscopy. 2002;16:240-244.
- 48 Schofield PF. Inguinal hernia: medicolegal implications. Ann R Coll Surg Engl. 2000 Mar;82(2):109-10.
- 164 Schrenk P, Bettelheim P, Woisetschl, R, Rieger R, Wayand WU. Metabolic responses after laparoscopic or open hernia repair. Surgical Endoscopy. 1996 Jun;10(6):628-32.
- 138 Schrenk P; Woisetschlager R; Rieger R; Wayand W. Prospective randomized trial comparing postoperative pain and return to physical activity after transabdominal peritoneal, total preperitoneal or Shouldice technique for inguinal hernial. British Journal of Surgery 1996, 83, 1563-1566.
- 165 Schultz LS, Laparoscopic versus inguinal hernia repairs. Outcomes and costs. Surgical Endoscopy. 1998;9(12):1307-11.
- 146 Schultz L, Graber J; Pietrafitta J, Hickok D. Laser Laparoscopic Herniorraphy: A Clinical Trial Preliminary Results. Journal of Laparendoscopic Surgery. Volume 1, Number 1, 1990.
- 166 Schumpelick V, Treutner KH, Arit G. Inguinal hernia repair in adults. Lancet. 1994 Aug 6;344(8919):375-9.
- 187 Schumpelick V. Does every hernia demand a mesh repair? A critical review. Hernia. 2001 Mar;5(1):5-8.
- 186 Schurz JW, Arregui ME, Hammond JC. Open vs. laparoscopic hernia repair. Analysis of costs, charges and outcomes. Surgical Endoscopy. 1998;9(12):1311-1317.

- 5 Schwartz SI, Shires GT, Spencer FC, Daly JM, Fischer JE, Galloway AC (eds). Principles of Surgery (7<sup>th</sup> ed.) 1999. McGrawHill. New York.
- 121 Seid AS, Deutsch H, Jacobson A. Laparoscopic herniorrhaphy. Surgical Laparoscopic and Endoscopy. 1992 March;2(1):59-60.
- 113 Semmence A, Kynch J. Hernia repair and time off work in Oxford. Journal of Royal College of General Practitioners. 1980 Febr:30(211); 90-96.
- 85 Shulman AG, Amid PK, Lichtenstein IL. Returning to work after herniorrhaphy. BMJ. 1994 Jul 23;309(6949):216-7.
- 196 Shulman AG, Amid PK, Lichtenstein IL. The safety of mesh repair for primary inguinal hernias: results of 3019 operations from five diverse surgical sources. Am Surg. Apr 1992;58(4):255-257.
- 2 Simons MP, Kleijnen J, van Geldere D, Hoitsma HF, Obertop H. Role of the Shouldice technique in inguinal hernia repair: a systematic review of controlled trials and a metaanalysis Br J Surg. 1996 Jun;83 (6):734-8.
- 3 Simons MP, Kleijnen J, van Geldere D. The Shouldice Technique versus other techniques for Inguinal Hernia Repair [protocol]. Cochrane Library –1999 February 09, issue 3 pg 1.
- 49 Smith GD, Crosby DL, Lewis PA. Inguinal hernia and a single strenuous event. Ann R Coll Surg Engl. 1996 Jul;78(4):367-8.
- 201 Solorzano CC, Minter RM, Childers CC, Kilkenny JW. Prospective evaluation of the giant prosthetic reinforcement of the visceral sac for recurrent and complex bilateral inguinal hernias. American Journal of Surgery. 199;177:19-22.
- 206 Sorensen LT, Friis E, Jorgensen T et al. Smoking is a risk factor for recurrence of groin hernia. World Journal of Surgery. 2002; 26: 397-400.
- 216 Staubesand J, Ferner H, Hild WJ (eds). Sobota Atlas of Human Anatomy. Vol. 2. Thorax, abdomen, pelvis, lower extremities, skin. 10<sup>th</sup> English Edition. 1983. Urban and Schwarzenberg. Munich, Baltimore.
- 1 Stoker DL, Spiegelhalter DJ, Singh R, Wellwood JM. Laparoscopic versus open inguinal hernia repair randomized prospective trial. Lancet. 1994 May 21;343(8908):1243-5.
- 56 Swanstrom LL. Laparoscopic hernia repairs. The importance of cost as an outcome measurement at the century's end. Surg Clin North Am. 2000 Aug;80(4):1341-51.
- 190 Swanstrom LL. Laparoscopic herniorrhaphy. Surg Clin North Am. 1998 Dec;78(6); 484-491.
- 29 Tanphiphat C, Tanprayoon T, Sangsubhan C, Chatamra K. Laparoscopic vs open inguinal hernia repair. A randomized, controlled trial., Surg Endosc. 1998 Jun;12(6):846-51.
- 182 Thapar V, Rao P, Deshpande A, Sanghvi B, Supe AN. Shouldice's herniorrhaphy versus Moloney's darn herniorrhaphy in young patients (A prospective randomised study). Journal of Postgraduate Medicine. 2000;46:9-12.
- 82 Thorup J, Jorgensen T, Kjaergaard J, Billesbolle P. Convalescence after inguinal herniorrhaphy. Scand J Gastroenterol. 1994 Dec;29(12):1150-2.
- 109 Toy FK, Bailey RW, Carey S, Chappuis CW, Gagner M, Josephs LG, Mangiante EC, Park AE, Pomp A, Smoot RT, Uddo JF, Voeller GR. Prospective, multicenter study of laparoscopic ventral hernioplasty. Preliminary results. Surgical Endoscopy. 1998 July. 12(7);955-959.
- 128 Toy FK, Smoot RT. Laparoscopic Hernioplasty Update. Journal of Laparo-endoscopic Surgery. 1992 Oct; 2(1):197-205.

- 167 Tschudi J, Wagner M, Klaiber Ch, Brugger JJ, Frei E, Krahenbuhl L, Inderbitzi R, Husler J, Schmitz SH. Controlled multicenter trial of laparoscopic transabdominal preperitoneal hernioplasty vs. Shouldice herniorrhaphy. Surgical Endoscopy. 1996 Aug;10(8)845-7.
- 54 Vasques JC, Halasz NA, Chu P. Traumatic abdominal wall hernia caused by persistent cough., Southern Medical Journal. 1999 Sep;92(9):907-8.
- 123 Voeller GR, Mangiante EC, Britt LG. Preliminary evaluation of laparoscopic herniorrhaphy. Surgical Laparoscopy and Endoscopy. 1993 Apr;3(2):100-105.
- 212 Vo Huu Le J, Buffler A, Rohr S et al. Long-term recurrence after laparoscopic surgery of inguinal hernias. Hernia. 2001; 5: 88-91.
- 210 Vrijland WW, van den Tol MP, Luijendijk RW et al. Randomized clinical trial of nonmesh versus mesh repair of primary inguinal hernia. British Journal of Surgery. 2002; 89: 293-297.
- 194 Wantz GE. Giant prosthetic reinforcement of the visceral sac. The Stoppa groin hernia repair. Surg Clin North Am. 1998 Dec;78(6); 1076-1082.
- 110 Watson LF. Hernia. Anatomy, Etiology, Symptoms, Diagnosis, Differential Diagnosis, Prognosis, and Treatment. The C.V. Mosby Company. 1948.
- 25 Wellwood J, Sculpher MJ, Stoker D, Nicholls GJ, Geddes C, Whitehead A, Singh R, Spiegelhalter D. Randomized controlled trial of laparoscopic versus open mesh repair for inguinal hernia: outcome and cost. BMJ. 1998 Jul 11;317(7151):103-10.
- 168 Welsh DR. Hernias WCB Publication. 1996 August.
- 81 Wexler MJ. The repair of inguinal hernia: 110 years after Bassini. Can J Surg. 1997 Jun;40(3):186-91.
- 129 Wheeler KH. Laparoscopic inguinal herniorrhaphy with mesh: an 18-month experience. Journal of Laparoendoscopic surgery. 1993 Aug;3(4):345-350.
- 147 Wilson MS, Deans GT, Brough WA. Prospective trial comparing Lichtenstein with laparoscopic tension-free mesh repair of inguinal hernia. British Journal of Surgery 1995, 82, 274-277.
- 169 Wright DM, Kennedy A, Baxter JN, Fullarton GM, Fife LM, Sunderland GT, O'Dwyer PJ. Early outcome after open versus extraperitoneal endoscopic tension-free hernioplasty: a randomized clinical trial. Surgery. 1996 May;119(5):552-7.
- 170 Zieren J, Zieren HU, Muller JM. Laparoscopic or Conventional Inguinal Hernia Repair with or without Implant. A Prospective Randomized Trial. Langenbecks Arch Chir Suppl II. 1996;113():609-10.
- 32 Zieren J, Zieren HU, Jacobi CA, Wenger FA, Muller JM. Prospective randomized study comparing laparoscopic and open tension-free inguinal hernia repair with Shouldice's operation. Am J Surg. 1998 Apr;175(4):330-3.